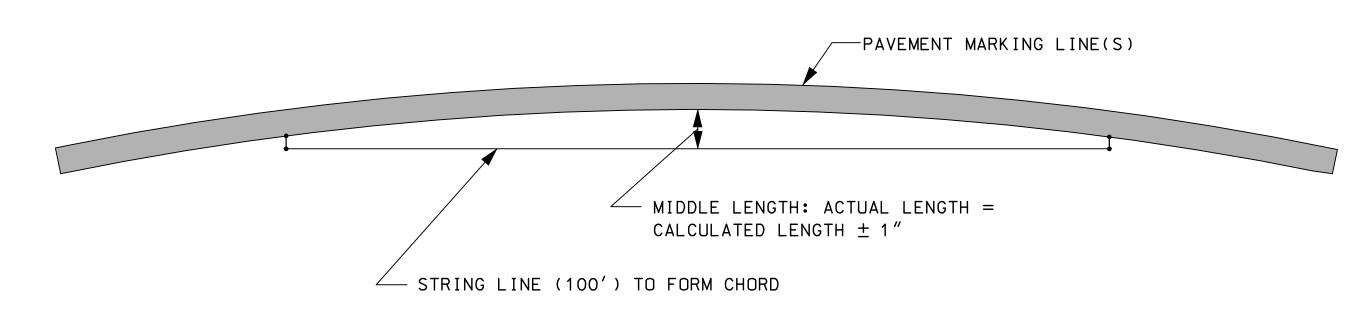
STANDARD

07-13-2001 02-26-2010

\*.DGN FILE NAME PM-2

NO. PM-2



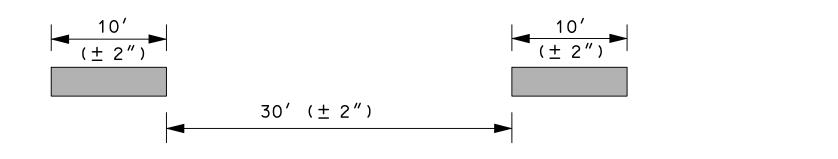
CURVED SECTION

30' (± 2")

30' (± 2")

(± 2")

TYPICAL "CROSS-SWITCH" PASSING ZONE



-PAVEMENT MARKING LINE(S)

- STRING LINE (100') PARALLEL TO

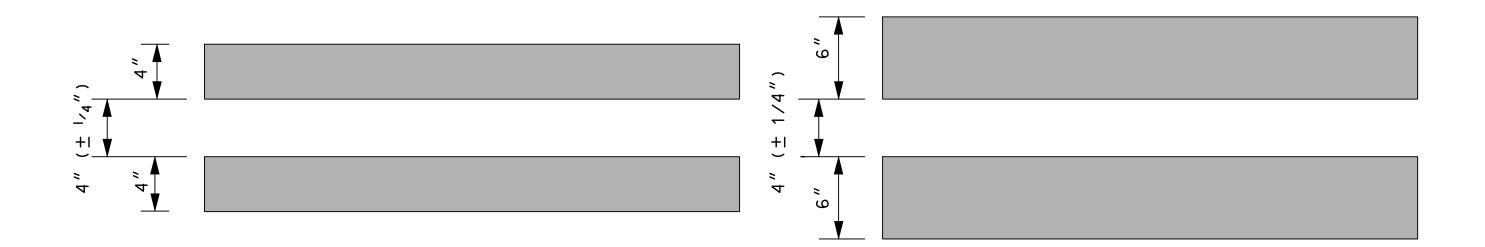
STRING TO PAVEMENT MARKING LINE

SHALL NOT VARY MORE THAN  $\pm$  1"

TANGENT SECTION

PAVEMENT MARKING LINE, DISTANCE FROM

## TYPICAL BROKEN LINE



4" DOUBLE LINES

6" DOUBLE LINES

## GENERAL NOTES

- 1. ALL PAVEMENT MARKINGS SHALL BE IN CONFORMANCE WITH THESE STANDARDS AND THE CURRENT EDITION OF THE MUTCD.
- 2. WIDTH OF LINES SHALL VARY NO MORE THAN ± 1/4" FROM THAT SPECIFIED.
- 3. THE WET FILM THICKNESS OF A PAINTED LINE SHALL BE A MINIMUM OF 20 MIL THROUGHOUT THE ENTIRE WIDTH AND LENGTH OF LINE SPECIFIED.
- 4.BROKEN LINES SHALL BEGIN AND END WITH THE NEAREST FULL CYCLE OF BROKEN LINE.
- 5. SOLID LONGITUDINAL LINES SHALL BEGIN AND END WITHIN 2" OF A LAYOUT SYMBOL INDICATING THE END OF THE LINE OR WITH A FULL CYCLE OF BROKEN LINE (IF APPROPRIATE).

## PAVEMENT MARKING STANDARD

TOLERANCES FOR PAVEMENT
MARKING LINES



STANDARD NO. PM-2