THE NEW HAMPSHIRE DEPARTMENT OF TRANSPORTATION'S RECOMMENDATIONS FOR THE TEN YEAR TRANSPORTATION IMPROVEMENT PLAN 2021 - 2030

Projects Only

SUBMITTED TO THE
GOVERNOR'S ADVISORY COMMISSION
ON INTERMODAL TRANSPORTATION (GACIT) AS A DRAFT
FOR PUBLIC CONSIDERATION AND INPUT

PURSUANT TO RSA 228:99 OF THE LAWS OF NEW HAMPSHIRE



PROJECTS LISTED ALPHABETICALLY



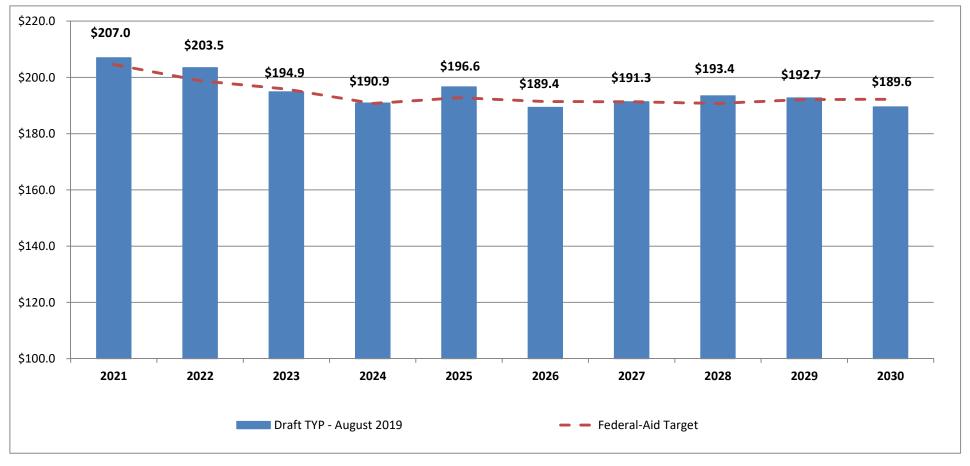
PREPARED BY THE NEW HAMPSHIRE DEPARTMENT OF TRANSPORTATION

August 12, 2019

DRAFT 2021-2030 Ten Year Plan

Federal Aid Program

CMAQ (75%) FY 2021-2030



12-Aug-19

Draft TYP August Total = \$ 1,949.21 (in millions)

FAST ACT Estimated Revenue = 1892.93 (in millions)

Non-Federal Formula Revenue = \$ 47.61 (in millions)

Total Federal Revenue = \$ 1,940.54

Notes: HSIP, RecTrails, TAP Programs at FAST ACT funded levels (with exception of CMAQ at 75%)

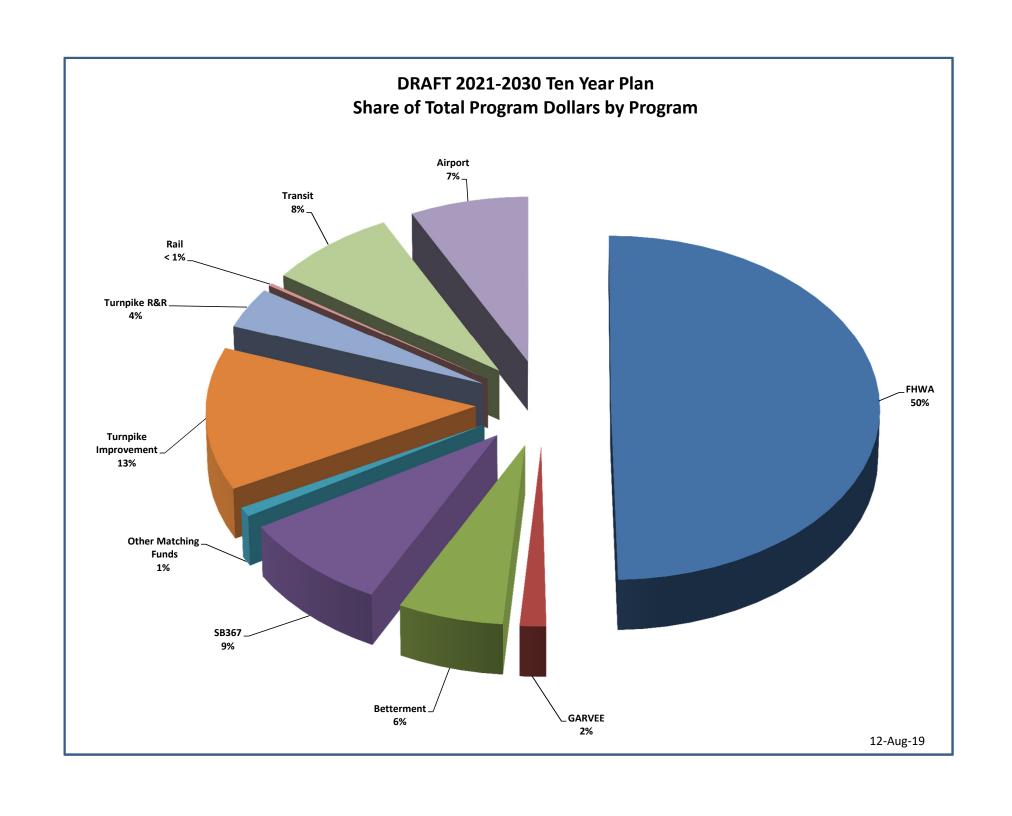
DRAFT 2021-2030 Ten Year Plan Total Program Dollars by FY

										Highway a	nd l	Bridge										Ot	ther	Modes		
								Highway											N	on-Highw	ay Fu	nded				
FY	FI	HWA ^{1,4,5}	E Pi	Major Bridge rojects ARVEE	Bet	terment ²	S	AB ^{2,9}	1-9	SB367 93 Debt Service	P Pa	TIFIA ledged aving & Bridge	Other ³ Natching Funds	S	oub Total	Turnpike ⁷ nprovement	Т	urnpike R&R		Rail ⁵	Tr	ansit ⁶	,	Airport	TYP FY Total	% of Total Program
2021	\$	206.97	\$	14.84	\$	24.05	\$	20.84	\$	2.15	\$	21.27	\$ 14.23	\$	304.35	\$ 48.94	\$	24.35	\$	0.66	\$	28.48	\$	45.80	452.58	11.5%
2022	\$	203.46	\$	-	\$	24.05	\$	10.88	\$	2.20	\$	23.45	\$ 3.05	\$	267.08	\$ 61.11	\$	13.90	\$	2.10	\$	29.17	\$	24.85	398.22	10.2%
2023	\$	194.86	\$	10.01	\$	24.05	\$	9.37	\$	2.20	\$	26.05	\$ 4.41	\$	270.94	\$ 63.10	\$	14.40	\$	0.60	\$	29.79	\$	39.20	418.05	10.7%
2024	\$	190.91	\$	13.47	\$	24.05	\$	8.50	\$	2.20	\$	23.77	\$ 2.50	\$	265.40	\$ 57.21	\$	13.30	\$	0.60	\$	30.43	\$	27.54	394.47	10.1%
2025	\$	196.62	\$	8.15	\$	24.05	\$	8.50	\$	2.19	\$	19.70	\$ 3.19	\$	262.41	\$ 58.73	\$	13.60	\$	2.10	\$	31.08	\$	33.48	401.40	10.2%
2026	\$	189.37	\$	13.65	\$	24.05	\$	8.50	\$	23.41	\$	1.50	\$ 0.34	\$	260.82	\$ 47.56	\$	13.80	\$	0.60	\$	31.74	\$	17.19	371.71	9.5%
2027	\$	191.33	\$	-	\$	24.05	\$	8.50	\$	23.41	\$	1.50	\$ 0.17	\$	248.95	\$ 51.12	\$	14.10	\$	0.60	\$	32.39	\$	21.83	368.99	9.4%
2028	\$	193.43	\$	-	\$	24.05	\$	8.50	\$	23.41	\$	1.50	\$ 1.61	\$	252.49	\$ 63.48	\$	14.40	\$	2.10	\$	33.07	\$	28.76	394.31	10.1%
2029	\$	192.72	\$	-	\$	24.05	\$	8.50	\$	23.41	\$	1.50	\$ 4.52	\$	254.69	\$ 42.52	\$	14.70	\$	0.60	\$	32.66	\$	18.65	363.83	9.3%
2030	\$	189.55	\$	-	\$	24.05	\$	8.50	\$	23.41	\$	1.50	\$ 0.05	\$	247.06	\$ 30.94	\$	15.00	\$	0.60	\$	33.32	\$	31.24	358.16	9.1%
Program Total		1,949.21		60.13		240.50		100.59		127.96		121.74	34.08		2,634.20	524.70		151.55		10.56		312.13		288.56	3,921.70	100.0%
% of Total		74.0%		2.3%		9.1%		3.8%		4.9%		4.6%	1.3%		100.0%								•	•		

Revenue ⁸	\$1,940.54	\$60.13	\$240.50	\$360.71	\$34.08	\$	2,636	\$ 524.70	\$ 151.55	\$	10.56	\$ 312.13	\$ 288.56	\$ 3	,923.46
		\$2,635.96								\$ 1,	287.50				
Surplus/(Deficit	(\$8.67)	\$0.00	\$0.00	\$10.43	\$0.00	\$	1.75	\$ -	\$ -	\$	-	\$ -	\$ -	\$	1.75
	\$1.75								•		•				

Notes: 1. I-93 Payments based on GARVEE Bonds and Debt Service are Included

- 2. Betterment program maintained at current budget levels and SAB program includes carryover from the State Aid Bridge program
- 3. Total comprised from project matching costs Maine, Vermont, other states, and municipalities
- 4. Figures include inflation
- 5. FHWA categories includes approximately \$1.16 million annually to address railroad crossings
- 6. Self-funded FTA programs and projects are limited to available funds
- 7. Proposed Turnpike Capital program, and projects that may be constructed under current toll structure (no toll increase)
- 8. FHWA Revenue based on FAST Act anticipated apportionments based on FY 2020 and level funded there after.
- 9. 2021; 2022; 2023 funding includes other non-formula federal funds (FEMA)

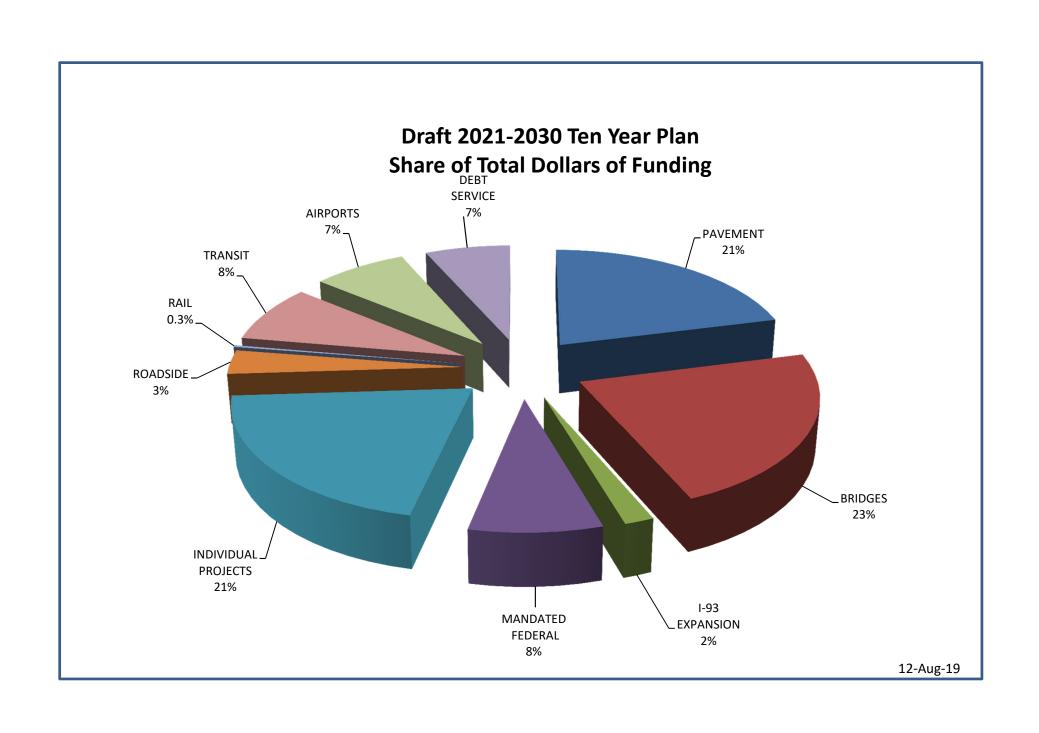


DRAFT 2021-2030 Ten Year Plan All Funding

FISCAL			I-93	MANDATED	INDIVIDUAL					DEBT	GRAND
YEAR	PAVEMENT	BRIDGES	EXPANSION	FEDERAL	PROJECTS	ROADSIDE	RAIL	TRANSIT	AIRPORTS	SERVICE	TOTAL
2021	86.39	128.93	30.11	31.26	66.05	11.78	0.60	29.48	45.97	22.00	452.58
2022	71.26	99.00	14.90	31.26	88.93	12.17	2.10	30.17	24.96	23.47	398.22
2023	75.70	99.59	12.50	31.43	91.09	12.63	0.60	30.79	39.33	24.38	418.05
2024	83.18	82.54	12.50	31.26	87.58	12.06	0.60	31.43	28.06	25.27	394.47
2025	92.00	70.20	0.00	31.26	102.92	12.14	2.10	32.08	33.91	24.80	401.40
2026	80.72	84.13	0.00	31.26	81.64	14.06	0.60	32.74	17.39	29.16	371.71
2027	80.93	75.41	0.00	31.32	82.44	14.04	0.60	33.39	21.83	29.04	368.99
2028	72.04	90.56	0.00	31.14	92.67	14.06	2.10	34.07	28.76	28.90	394.31
2029	84.54	88.10	0.00	31.14	60.44	17.92	0.60	33.66	18.65	28.77	363.83
2030	98.72	64.56	0.00	32.63	56.01	14.06	0.60	34.32	31.24	26.03	358.16
Total	825.48	883.02	70.00	313.95	809.77	134.90	10.50	322.13	290.12	261.81	3921.70
% Grand Total	21.0%	22.5%	1.8%	8.0%	20.6%	3.4%	0.3%	8.2%	7.4%	6.7%	100.0%
~ Dollars incl	ude indirect costs an	d inflation (2.80%	5)								

12-Aug-19

[~]Totals adjusted in individual years to account for estimated bridge work





8/12/2019

ALBANY (29597)

Route/Road NH 16 Category INDIVIDUAL PROJECTS

Scope SHOULDER WIDENING AND PAVEMENT

RESURFACING TO ENABLE INSTALLATION OF

CENTERLINE RUMBLE STRIPS

Strategy TIER 2

Right of Way 2021 154,920 None-Highway Construction 2023 844,733 None-Highway Construction 2024 5,992,610 None-Highway	Phase	Year	Funding	Program
3, 7, 22	Right of Way	2021	154,920	None-Highway
Construction 2024 5,992,610 None-Highway	Construction	2023	844,733	None-Highway
	Construction	2024	5,992,610	None-Highway

Previous Funding Total \$6,992,263 \$1,927,200 **Current TYP Funding** \$6,992,263 **Future Funding Required** \$0

Total Project Cost \$8,919,463

Comments None

ALLENSTOWN (40362)

Route/Road NH ROUTE 28 Category RED LIST BRIDGES

Scope ADDRESS RED LIST BRIDGE CARRYING NH 28

OVER SUNCOOK RIVER (BR NO 107/098)

Strategy TIER 2

Phase	Year	Funding	Program	
Construction	2021	2,261,600	Bridg-T1-2-Rehab-Rcn	
	Total	\$2,261,600	Previous Funding	\$400,000
			Current TYP Funding	\$2,261,600
			Future Funding Required	\$0
			Total Project Cost	\$2,661,600



8/12/2019

ALSTEAD (40649)

Route/Road HILL ROAD OVER DARBY BROOK

Category BRIDGES

Scope BRIDGE REHABILITATION-HILL ROAD OVER DARBY

Total

Strategy TIER 5

BROOK-BR. #159-134

Phase	Year	Funding	Program
Preliminary Engineering	2021	46,671	SAB *
Construction	2021	87,431	SAB *
Construction	2022	137,857	SAB *

\$271,960

Previous Funding \$0
Current TYP Funding \$271,960
Future Funding Required \$0
Total Project Cost \$271,960

Comments None

ALSTEAD (40661)

Route/Road COMSTOCK ROAD OVER DARBY BROOK

Category BRIDGES

Scope BRIDGE REPLACEMENT-COMSTOCK ROAD OVER

Total

Strategy TIER 5

DARBY BROOK-BR. #046/141

Phase	Year	Funding	Program
Preliminary Engineering	2023	141,229	SAB *
Right of Way	2023	10,864	SAB *
Construction	2023	398,482	SAB *
Construction	2024	565,990	SAB *

\$1,116,565

Previous Funding \$0
Current TYP Funding \$1,116,565
Future Funding Required \$0

Total Project Cost \$1,116,565



8/12/2019

ALTON (40624)

Route/Road NH 11 Category RED LIST BRIDGES

Scope ADDRESS RED LIST BRIDGE CARRYING NH 11 OVER MERRYMEETING RIVER (BR NO 163/184) Strategy TIER 2

Phase	Year	Funding	Program
Preliminary Engineering	2022	232,492	Bridg-T1-2-Rehab-Rcn
Right of Way	2021	113,080	Bridg-T1-2-Rehab-Rcn
Construction	2023	1,493,764	Bridg-T1-2-Rehab-Rcn
Construction	2024	307,118	Bridg-T1-2-Rehab-Rcn

\$2,146,455

Previous Funding \$275,000 **Current TYP Funding** \$2,146,455 **Future Funding Required** \$0 **Total Project Cost** \$2,421,455

Comments None

AMHERST (40654)

Route/Road MONT VERNON ROAD OVER CEASARS BROOK Category BRIDGES

Scope BRIDGE REPLACEMENT-MONT VERNON ROAD

Strategy TIER 5

OVER CEASARS BROOK-BR. #112/071

Total

Phase	Year	Funding	Program	
Preliminary Engineering	2023	142,666	SAB *	
Right of Way	2023	5,284	SAB *	
Construction	2023	389,214	SAB *	
Construction	2024	552,204	SAB *	
	Total	\$1,089,368	Previous Funding	 \$0

Previous Funding \$0 **Current TYP Funding** \$1,089,368 **Future Funding Required** \$0 **Total Project Cost** \$1,089,368

Department of Transportation

2021 - 2030 Ten Year Plan

8/12/2019

AMHERST (40657)

Route/Road THORNTON FERRY ROAD OVER BEAVER BROOK

Category BRIDGES

Scope BRIDGE REPLACEMENT-THORNTON FERRY ROAD

Total

Strategy TIER 5

OVER BEAVER BROOK-BR. #145/106

Year	Funding	Program
2025	271,593	SAB *
2025	5,431	SAB *
2025	757,745	SAB *
2026	757,746	SAB *
	2025 2025 2025	2025 271,593 2025 5,431 2025 757,745

\$1,792,515

Previous Funding \$0
Current TYP Funding \$1,792,515
Future Funding Required \$0
Total Project Cost \$1,792,515

Comments None

AMHERST (41413)

Route/Road NH ROUTE 122

Category RED LIST BRIDGES

Scope REHAB OF RED LIST BRIDGE CARRYING NH 122

Strategy TIER 3

(MAIN ST) OVER NH 101 IN THE TOWN OF

Total

(MAIN 31) OVER NIT TOT IN THE TO

AMHERST (135/109)

Phase	Year	Funding	Program
Preliminary Engineering	2021	226,160	Bridg-T3-4-Rehab-Rcn
Construction	2023	2,390,023	Bridg-T3-4-Rehab-Rcn

\$2,616,183

 Previous Funding
 \$220,000

 Current TYP Funding
 \$2,616,183

 Future Funding Required
 \$0

 Total Project Cost
 \$2,836,183



8/12/2019

AMHERST (42593)

Route/Road AMHERST RAIL TRAIL

Category INDIVIDUAL PROJECTS

Strategy TIER 6

Strategy TIER 2

Scope RAIL TRAIL BETWEEN BABOOSIC LAKE ROAD AND

WALNUT HILL ROAD, LOCATED ON ABANDONED

Total

RR ROW.

Phase	Year	Funding	Program
Preliminary Engineering	2026	88,516	None-Other
Right of Way	2028	187,084	None-Other
Construction	2029	576,966	None-Other

\$852,566

Previous Funding \$0
Current TYP Funding \$852,566
Future Funding Required \$0
Total Project Cost \$852,566

Comments None

ANDOVER (20650)

Route/Road NH 11 Category BRIDGES

Scope REPLACE 2 BRIDGES - NH 11 OVER NHRR(ABD)

(206/137) AND NH 11 OVER SUCKER BROOK

(208/137)

Phase	Year	Funding	Program	
Preliminary Engineering	2021	169,620	Bridg-T1-2-Rehab-Rcn	
Preliminary Engineering	2022	58,123	Bridg-T1-2-Rehab-Rcn	
Right of Way	2021	39,578	Bridg-T1-2-Rehab-Rcn	
Right of Way	2022	11,625	Bridg-T1-2-Rehab-Rcn	
Construction	2023	2,390,023	Bridg-T1-2-Rehab-Rcn	
Construction	2024	4,913,887	Bridg-T1-2-Rehab-Rcn	
	Total	\$7,582,855	Previous Funding	\$742,500

 \$7,582,855
 Previous Funding
 \$742,500

 Current TYP Funding
 \$7,582,855

 Future Funding Required
 \$0

 Total Project Cost
 \$8,325,355



8/12/2019

ANDOVER (40392)

Route/Road US 4 Category RED LIST BRIDGES

Scope REHABILITATION OR REPALCEMENT OF BRIDGE CARRYING US 4 OVER BLACKWATER RIVER

(143/077)	3/077)
-----------	--------

(110/011)			
Phase	Year	Funding	Program
Preliminary Engineering	2021	113,080	Bridg-T1-2-Rehab-Rcn
Right of Way	2022	116,246	Bridg-T1-2-Rehab-Rcn
Construction	2022	4,068,618	Bridg-T1-2-Rehab-Rcn

\$605,000	Previous Funding	\$4,297,945	Total
\$4,297,945	Current TYP Funding		
\$0	Future Funding Required		
\$4 902 945	Total Project Cost		

Strategy TIER 2

Comments None

ANDOVER (41407)

Route/Road LAWRENCE ROAD OVER BLACKWATER RIVER

Category BRIDGES

Scope BRIDGE REPLACEMENT-LAWRENCE ROAD OVER

BLACKWATER RIVER-BR. #098/093

Strategy TIER 5

Year	Funding	Program
2026	295,950	SAB *
2026	5,584	SAB *
2026	1,479,750	SAB *
2027	1,825,420	SAB *
	2026 2026 2026	2026 295,950 2026 5,584 2026 1,479,750

Total \$3,606,704 **Previous Funding** \$0 **Current TYP Funding** \$3,606,704 **Future Funding Required** \$0 **Total Project Cost** \$3,606,704



8/12/2019

ANTRIM (14942)

Route/Road CRAIG ROAD Category RED LIST BRIDGES

Scope BRIDGE REPLACEMENT-CRAIG ROAD OVER

BROOK - 117/093 {RED LIST}

Strategy TIER 5

Phase	Year	Funding	Program	
Preliminary Engineering	2023	95,111	SAB *	
Right of Way	2023	5,284	SAB *	
Construction	2023	113,076	SAB *	
Construction	2024	219,447	SAB *	
	Total	\$432,919	Previous Funding	\$0

Current TYP Funding \$432,919 **Future Funding Required** \$0 **Total Project Cost**

\$432,919

Comments None

ANTRIM (42579)

Route/Road NH ROUTE 31 Category RED LIST BRIDGES

Scope ADDRESS RED LIST BRIDGE (133/132) CARRYING

NH 31 OVER STEEL POND BROOK IN THE TOWN OF

ANTRIM

Phase	Year	Funding	Program	
Preliminary Engineering	2025	189,430	Bridg-T3-4-Rehab-Rcn	
Preliminary Engineering	2027	133,458	Bridg-T3-4-Rehab-Rcn	
Construction	2030	1,449,853	Bridg-T3-4-Rehab-Rcn	_
				_

Total \$1,772,741 **Previous Funding** \$0 **Current TYP Funding** \$1,772,741 **Future Funding Required** \$0

Strategy TIER 3

Total Project Cost \$1,772,741



8/12/2019

ASHLAND - BRIDGEWATER (24904)

Route/Road US ROUTE 3

Category BRIDGES

Scope ADDRESS BRIDGE CARRYING US 3 & NH25 OVER NHRR AND PEMIGEWASSET RIVER (BR NO 076/080) Strategy TIER 2

Phase	Year	Funding	Program
Preliminary Engineering	2021	220,506	Bridg-T1-2-Rehab-Rcn
Construction	2022	6,974,774	Bridg-T1-2-Rehab-Rcn

\$7,195,280

Previous Funding	\$460,500
Current TYP Funding	\$7,195,280
Future Funding Required	\$0
Total Project Cost	\$7,655,780

Comments None

AUBURN (29316)

Route/Road GRIFFIN MILL ROAD OVER MAPLE FALLS BROOK

Total

Category RED LIST BRIDGES

Scope BRIDGE REHABILITATION-GRIFFIN MILL RD OVER

Strategy TIER 5

MAPLE FALLS BROOK-BR. #095/127

Phase	Year	Funding	Program	
Preliminary Engineering	2023	140,552	SAB *	
Right of Way	2023	5,284	SAB *	
Construction	2023	268,423	SAB *	
Construction	2024	425,859	SAB *	
	Total	\$840,118	Previous Funding	\$0

Previous Funding \$0 **Current TYP Funding** \$840,118 **Future Funding Required** \$0 **Total Project Cost** \$840,118



8/12/2019

BARNSTEAD (16020)

Route/Road HANNAH NUTTER ROAD

Category BRIDGES

Scope BRIDGE REPLACEMENT-HANNAH NUTTER ROAD

OVER BIG RIVER-BR. #149/073

Strategy TIER 5

Phase	Year	Funding	Program	
Construction	2021	475,964	SAB *	
	Total	\$475,964	Previous Funding	\$552,943
			Current TYP Funding	\$475,964
			Future Funding Required	\$0
			Total Project Cost	\$1,028,907

Comments None

BARRINGTON (16402)

Route/Road US ROUTE 4

Category ROADSIDE

Scope ROUTE 4 CULVERT REPLACEMENT JUST WEST OF

Strategy TIER 3

TOPAZ DRIVE

Phase	Year	Funding	Program	
Preliminary Engineering	2021	90,464	CRDR *	
Preliminary Engineering	2022	92,997	CRDR *	
Right of Way	2023	17,925	CRDR *	
Construction	2023	944,059	CRDR *	
Construction	2024	798,507	CRDR *	
	Total	\$1,943,952	Previous Funding	\$198,900

\$198,900 **Current TYP Funding** \$1,943,952 **Future Funding Required** \$0 **Total Project Cost** \$2,142,852



8/12/2019

BARRINGTON (26722)

Route/Road GREEN HILL RD OVER ISINGLASS RIVER

Category BRIDGES

Scope BRIDGE REHABILITATION-GREENHILL RD OVER

Strategy TIER 5

ISINGLASS RIVER-BR. #109/162

Phase	Year	Funding	Program
Preliminary Engineering	2022	290,108	SAB *
Right of Way	2022	5,284	SAB *
Construction	2022	1,007,132	SAB *
Construction	2023	1,144,513	SAB *

\$2,447,038

Previous Funding \$0 \$2,447,038 **Current TYP Funding Future Funding Required** \$0 **Total Project Cost** \$2,447,038

Comments None

BARRINGTON (41410)

Route/Road OLD CANAAN ROAD OVER SPRUCE BROOK

Category BRIDGES

Scope BRIDGE REPLACEMENT-OLD CANAAN ROAD OVER

Total

Strategy TIER 5

SPRUCE BROOK-BR. #052/059

Phase	Year	Funding	Program	
Preliminary Engineering	2026	134,546	SAB *	
Right of Way	2026	5,584	SAB *	
Construction	2026	298,741	SAB *	
Construction	struction 2027	307,106	SAB *	
	Total	\$745,977	Previous Funding	

Previous Funding \$0 **Current TYP Funding** \$745,977 **Future Funding Required** \$0 **Total Project Cost**

\$745,977



8/12/2019

BARRINGTON (41415)

Route/Road US ROUTE 4

Category RED LIST BRIDGES

Scope REHAB OR REPLACEMENT OF RED LIST BRIDGE CARRYING US 4 OVER OYSTER RIVER IN THE

Strategy TIER 2

TOWN OF BARRINGTON

Phase	Year	Funding	Program
Preliminary Engineering	2021	226,160	Bridg-T1-2-Rehab-Rcn
Construction	2023	1,195,011	Bridg-T1-2-Rehab-Rcn

 Total
 \$1,421,171
 Previous Funding
 \$0

 Current TYP Funding
 \$1,421,171

 Future Funding Required
 \$0

 Total Project Cost
 \$1,421,171

Strategy TIER 1

Comments None

BEDFORD - MERRIMACK (16100)

Route/Road F.E. EVERETT TPK Category INDIVIDUAL PROJECTS

Scope IMPROVEMENT TO BEDFORD MAINLINE TOLL

PLAZA TO INSTITUTE OPEN ROAD OR ALL

ELECTRONIC TOLLING

Phase	Year	Funding	Program
Construction	2022	12,208,988	TPK *
Construction	2023	4,007,796	TPK *

 Total
 \$16,216,784
 Previous Funding
 \$0

 Current TYP Funding
 \$16,216,784

 Future Funding Required
 \$0

 Total Project Cost
 \$16,216,784



8/12/2019

BEDFORD (13692C)

Route/Road NH 101 Category RED LIST BRIDGES

Scope BRIDGE REHAB OR REPLACEMENT OF BR NO

090/065 CARRYING NH 101 OVER PULPIT BROOK

Strategy TIER 2

Phase	Year	Funding	Program	
Construction	2021	2,319,271	Bridg-T1-2-Rehab-Rcn	
Construction	2022	834,474	Other Fed Aid	
Construction 2022	2022	357,632	Bridg-T1-2-Rehab-Rcn	
	Total	\$3,511,376	Previous Funding	\$496,343

Previous Funding \$496,343 **Current TYP Funding** \$3,511,376 **Future Funding Required** \$0 **Total Project Cost** \$4,007,719

Comments None

BEDFORD (21684)

Route/Road CATESBY LANE Category BRIDGES

Scope BRIDGE REPLACEMENT-CATESBY LANE OVER

MCQUADE BROOK-BR. #102/098 (NEW)

Total

Strategy TIER 5

Phase	Year	Funding	Program
Preliminary Engineering	2021	92,520	SAB *
Right of Way	2021	5,140	SAB *
Construction	2021	210,740	SAB *
Construction	2022	317,035	SAB *

\$625,435

Previous Funding \$0 **Current TYP Funding** \$625,435 **Future Funding Required** \$0 **Total Project Cost** \$625,435



8/12/2019

BEDFORD (24217)

Route/Road BEALS RD OVER BABOOSIC BROOK

Category RED LIST BRIDGES

Scope BRIDGE REPLACEMENT-BEALS RD OVER

BABOOSIC BROOK-BR. #105-055

Strategy TIER 5

Phase	Year	Funding	Program	
Preliminary Engineering	2022	159,718	SAB *	
Right of Way	2022	5,284	SAB *	
Construction	2022	443,849	SAB *	
Construction	2023	546,446	SAB *	
	Total	\$1,155,298	Previous Funding	 \$0

Previous Funding \$0 **Current TYP Funding** \$1,155,298 **Future Funding Required** \$0 **Total Project Cost** \$1,155,298

Comments None

BEDFORD (40664)

Route/Road US 3 Category INDIVIDUAL PROJECTS

Scope US 3 WIDENING FROM HAWTHORNE DRIVE NORTH

Strategy TIER 2

TO MANCHESTER AIRPORT ACCESS ROAD

Phase	Year	Funding	Program	
Preliminary Engineering	2023	1,673,016	None-Highway	
Right of Way	2023	280,188	None-Highway	
Right of Way	2026	3,115,750	None-Highway	
Construction	2026	5,013,814	None-Highway	
Construction 2029	2,914,663	None-Highway		
	Total	\$12,997,432	Previous Funding	\$275,000

Previous Funding \$275,000 **Current TYP Funding** \$12,997,432 **Future Funding Required Total Project Cost** \$13,272,432



8/12/2019

BEDFORD (41859)

Route/Road NH 114 Category INDIVIDUAL PROJECTS

Scope CORRIDOR STUDY OF NH114 FROM THE

NH114/NH101 INTERSECTION IN BEDFORD TO

NH114/NH114A IN GOFFSTOWN

Strategy TIER 2

Phase	Year	Funding	Program	
Other	2021	395,780	CORRST	
	Total	\$395,780	Previous Funding	\$0
			Current TYP Funding	\$395,780

Future Funding Required \$0 \$395.780

Total Project Cost

Comments None

BEDFORD (42268)

Route/Road NH 101/BOYNTON ST Category INDIVIDUAL PROJECTS

Scope REHABILITATE 90" STRUCTURAL PLATE PIPE

UNDER NH 101 & BOYNTON ST IN BEDFORD.

Strategy TIER 2

Phase	Year	Funding	Program	
Construction	2021	446,666	CRDR *	
	Total	\$446,666	Previous Funding	\$1,105,500
			Current TYP Funding	\$446,666
			Future Funding Required	\$0
			Total Project Cost	\$1,552,166

Comments None

BELMONT (40635)

Route/Road NH 140 AND MAIN STREET

Category INDIVIDUAL PROJECTS

Scope IMPROVE INTERSECTION SAFETY AND

CONGESTION

Strategy TIER 3

Phase	Year	Funding	Program
Right of Way	2023	32,220	None-Highway
Construction	2025	550,405	None-Highway

Total \$582,625 **Previous Funding** \$110,000 **Current TYP Funding** \$582,625 **Future Funding Required** \$0

> **Total Project Cost** \$692,625



8/12/2019

BENNINGTON (29486)

Route/Road S BENNINGTON ROAD

Category RED LIST BRIDGES

Scope SOUTH BENNINGTON ROAD OVER RUSSELL BROOK BRIDGE REHAB OR REPLACEMENT

Strategy TIER 4

Phase	Year	Funding	Program	
Construction	2023	717,007	Bridg-T3-4-Rehab-Rcn	
	Total	\$717,007	Previous Funding	\$249,178
			Current TYP Funding	\$717,007
			Future Funding Required	\$0
			Total Project Cost	\$966,184

Comments None

BERLIN (41367)

Route/Road MAIN STREET AND RIVERSIDE DRIVE

Category INDIVIDUAL PROJECTS

Strategy TIER 5

Scope CONST. MULTI-USE PATH ALONG ANDROSCOGGIN

RIVER FROM SERVICE CREDIT UNION HERITAGE

Total

PARK TO 12TH ST.

Phase	Year	Funding	Program
Construction	2022	901,347	TA *
Construction	2022	574,201	NON-PAR (other)

\$1,475,548

Previous Funding \$134,989
Current TYP Funding \$1,475,548
Future Funding Required \$0

Total Project Cost \$1,610,537



8/12/2019

BETHLEHEM (41575)

Route/Road NH 142 Category RED LIST BRIDGES

Scope ADDRESS RED LIST BRIDGE (099/152) CARRYING

NH 142 OVER AMMONOOSUC RIVER IN TOWN OF

BETHLEHEM

Phase	Year	Funding	Program
Preliminary Engineering	2023	298,753	Bridg-T3-4-Rehab-Rcn
Preliminary Engineering	2024	122,847	Bridg-T3-4-Rehab-Rcn
Preliminary Engineering	2026	324,557	Bridg-T3-4-Rehab-Rcn
Preliminary Engineering	2027	133,458	Bridg-T3-4-Rehab-Rcn
Construction	2029	3,878,497	Bridg-T3-4-Rehab-Rcn

Total \$4,758,112 Previous Funding \$0

Current TYP Funding \$4,758,112

Future Funding Required \$0

Total Project Cost \$4,758,112

Comments None

BETHLEHEM-CARROLL (42501)

Route/Road US302, NH 10 & US302

Category BRIDGES

Strategy TIER 3

Scope BRIDGE PRESERVATION ON CARROLL 173/141 AND

BETHLEHEM 125/177.

Strategy TIER 2

Phase	Year	Funding	Program	
Construction	2021	517,906	Bridg-T1-2-Main-Pres	
	Total	\$517,906	Previous Funding	\$2,787,950
			Current TYP Funding	\$517,906
			Future Funding Required	\$0
			Total Project Cost	\$3,305,856



8/12/2019

BETHLEHEM-LITTLETON (42437)

Route/Road I-93

Category PRESERVATION & MAINTENANCE

Scope REHABILITATION (4R) ON I-93 FROM MM 120.5 TO MM 125.0 INCLUDING RAMPS AT EXITS 40, 41, & 42.

Total

Strategy TIER 1

Phase	Year	Funding	Program
Preliminary Engineering	2028	205,792	Pave-T1-Rehab
Preliminary Engineering	2029	317,332	Pave-T1-Rehab
Right of Way	2029	70,518	Pave-T1-Rehab

\$593,642

Previous Funding \$0 **Current TYP Funding** \$593,642 **Future Funding Required** \$21,158,406 \$21,752,047

Total Project Cost

Comments None

BOSCAWEN (41578)

Route/Road KING ST

Category INDIVIDUAL PROJECTS

Scope MULTIMODAL AND SAFETY IMPROVEMENTS TO

KING STREET

Total

Strategy TIER 2

Phase	Year	Funding	Program
Preliminary Engineering	2022	290,616	None-Highway
Preliminary Engineering	2024	184,271	None-Highway
Right of Way	2024	24,569	None-Highway
Construction	2027	4,474,777	None-Highway

\$4,974,233

Previous Funding \$0 \$4,974,233 **Current TYP Funding Future Funding Required** \$0 **Total Project Cost** \$4,974,233



8/12/2019

BOSTON - MANCHESTER (680930)

Route/Road BOSTON EXPRESS

Category TRANSIT

Scope BOSTON EXPRESS - OPERATING EXPENSES FOR FE EVERETT TURNPIKE COMMUTER SERVICE.

Strategy TIER 1

ANNUAL PROJECT.

Phase	Year	Funding	Program
Other	2021	51,400	FTA5307_NHDOT
Other	2022	52,839	FTA5307_NHDOT
Other	2023	54,319	FTA5307_NHDOT
Other	2024	55,840	FTA5307_NHDOT
Other	2025	57,403	FTA5307_NHDOT
Other	2026	59,010	FTA5307_NHDOT
Other	2027	60,663	FTA5307_NHDOT
Other	2028	62,361	FTA5307_NHDOT

Total	\$453,835	Previous Funding	\$847,605
		Current TYP Funding	\$453,835
		Future Funding Required	\$0
		Total Project Cost	\$1,301,440

Comments None

BOSTON-MANCHESTER (68093P)

Route/Road BOSTON EXPRESS

Category TRANSIT

Scope BOSTON EXPRESS - OPERATING EXPENSES FOR 193 COMMUTER SERVICE. ANNUAL PROJECT.

Total

Strategy TIER 1

Phase	Year	Funding	Program
Other	2021	668,200	FTA5307_NHDOT
Other	2022	686,910	FTA5307_NHDOT
Other	2023	706,143	FTA5307_NHDOT
Other	2024	725,915	FTA5307_NHDOT
Other	2025	746,241	FTA5307_NHDOT
Other	2026	767,135	FTA5307_NHDOT
Other	2027	788,615	FTA5307_NHDOT
Other	2028	810,696	FTA5307_NHDOT

\$5,899,856

Previous Funding \$0
Current TYP Funding \$5,899,856
Future Funding Required \$0
Total Project Cost \$5,899,856



8/12/2019

BOW - CONCORD (13742)

Route/Road I-93 Category INDIVIDUAL PROJECTS

Scope I-93 WIDENING FROM I-89 TO BETWEEN EXIT 15 AND 16

Strategy TIER 1

Phase	Year	Funding	Program
Preliminary Engineering	2021	1,506,020	TPK *
Preliminary Engineering	2021	226,160	None-Highway
Preliminary Engineering	2022	1,505,917	TPK *
Preliminary Engineering	2022	232,492	None-Highway
Preliminary Engineering	2023	2,015,224	TPK *
Preliminary Engineering	2023	239,002	None-Highway
Preliminary Engineering	2024	2,020,836	None-Highway
Preliminary Engineering	2025	2,026,331	TPK *
Preliminary Engineering	2025	1,521,757	None-Highway
Preliminary Engineering	2026	2,031,729	None-Highway
Preliminary Engineering	2026	2,029,958	TPK *
Preliminary Engineering	2030	5,146,976	None-Highway
Right of Way	2021	498,580	TPK *
Right of Way	2022	100,394	TPK *
Right of Way	2023	101,033	TPK *
Right of Way	2025	303,089	None-Highway
Right of Way	2026	1,518,928	None-Highway
Right of Way	2026	407,172	TPK *
Construction	2026	11,488,740	Bridg-T3-4-Rehab-Rcn
Construction	2026	9,168,227	None-Highway
Construction	2026	3,855,922	TPK *
Construction	2027	21,360,995	TPK *
Construction	2027	12,918,636	Bridg-T3-4-Rehab-Rcn
Construction	2027	7,088,669	None-Highway
Construction	2028	33,649,162	TPK *
Construction	2028	10,832,918	Bridg-T3-4-Rehab-Rcn
Construction	2028	8,500,000	None-Highway
Construction	2028	334,755	Bridg-T1-2-Main-Pres
Construction	2029	42,521,677	TPK *
Construction	2029	10,157,285	Bridg-T3-4-Rehab-Rcn
Construction	2030	30,942,245	TPK *
Construction	2030	13,496,824	None-Highway
Construction	2030	8,175,073	Bridg-T3-4-Rehab-Rcn
Construction	2030	30,447	Bridg-T3-4-Main-Pres



8/12/2019

Total

\$247,953,175

Previous Funding

\$7,940,000

Current TYP Funding

\$247,953,175

Future Funding Required

\$119,447,593

Total Project Cost

\$375,340,769

Comments None

BOW (24223)

Route/Road PAGE RD OVER BELA BROOK

Category RED LIST BRIDGES

Scope BRIDGE REPLACEMENT-PAGE RD OVER BELA

BROOK-BR. #065/140

Strategy TIER 5

Phase	Year	Funding	Program
Construction	2026	382,836	SAB *
Construction	2027	393,555	SAB *

Total \$776,391 **Previous Funding**

Current TYP Funding Future Funding Required \$776,391 \$0

\$99,400

\$0

Total Project Cost \$875,791

Comments None

BOW (24224)

Route/Road RIVER RD OVER BOW BOG BROOK

Category BRIDGES

Scope BRIDGE REPLACEMENT-RIVER RD OVER BOW BOG

Strategy TIER 5

BROOK-BR. #184/127

Phase	Year	Funding	Program	
Preliminary Engineering	2028	119,555	SAB *	
Construction	2028	477,394	SAB *	
Construction	2029	477,394	SAB *	

Total \$1,074,343 **Previous Funding**

Current TYP Funding \$1,074,343 **Future Funding Required** \$0

> **Total Project Cost** \$1,074,343



8/12/2019

BOW (24225)

Route/Road BIRCHDALE RD OVER WHITE BROOK

Category RED LIST BRIDGES

Scope BRIDGE REPLACEMENT-BIRCHDALE RD OVER

WHITE BROOK-BR. #092/136

Strategy TIER 5

Phase	Year	Funding	Program	
Construction	2025	558,481	SAB *	
	Total	\$558,481	Previous Funding	\$112,950
			Current TYP Funding	\$558,481
			Future Funding Required	\$0
			Total Project Cost	\$671,431

Comments None

BOW (29641)

Route/Road NH 3A Category INDIVIDUAL PROJECTS

Scope NH RTE 3A CORRIDOR SAFETY IMPROVEMENTS

Strategy TIER 3

Phase	Year	Funding	Program	
Construction	2022	3,272,018	None-Highway	
	Total	\$3,272,018	Previous Funding	\$1,100,000
			Current TYP Funding	\$3,272,018
			Future Funding Required	\$0
			Total Project Cost	\$4,372,018

Comments None

BOW (40346)

Route/Road DUNKLEE ROAD

Category RED LIST BRIDGES

Strategy TIER 5

Scope BRIDGE REHABILITATION-DUNKLEE ROAD OVER

BOW BOG BROOK

BR. #182/113

Phase	Year	Funding	Program	
Construction	2021	451,199	SAB *	
	Total	\$451,199	Previous Funding	\$541,791

Previous Funding \$541,791
Current TYP Funding \$451,199
Future Funding Required \$0
Total Project Cost \$992,990



8/12/2019

BRISTOL (40636)

Route/Road NH 104 Category INDIVIDUAL PROJECTS

Scope ROADWAY WIDENING AND SHOULDERS FOR

BIKE/PED TRAVEL FROM SCHOOL ST TO WEST OF

Total

DANFORTH BROOK RD

Strategy TIER 5

Phase	Year	Funding	Program
Preliminary Engineering	2023	149,376	None-Highway
Right of Way	2023	133,578	None-Highway
Construction	2026	2,530,249	None-Highway

\$2,813,204

Previous Funding \$165,000 **Current TYP Funding** \$2,813,204 **Future Funding Required Total Project Cost** \$2,978,204

Comments None

BRISTOL (41579)

Route/Road LAKE STREET Category INDIVIDUAL PROJECTS

Scope BIKE PED IMPROVEMENTS TO LAKE ST.

Strategy TIER 3

Phase	Year	Funding	Program	
Preliminary Engineering	2027	270,920	None-Highway	
Right of Way	2027	13,346	None-Highway	
Construction	2027	2,424,931	None-Highway	
	Total	\$2,709,197	Previous Funding	\$0
			Owner of TVD Free die o	#0.700.407

Current TYP Funding \$2,709,197 **Future Funding Required** \$0 **Total Project Cost** \$2,709,197



8/12/2019

BROOKLINE (40662)

Route/Road NH 13 Category INDIVIDUAL PROJECTS

Scope CONSTRUCT SOUTHBOUND LEFT TURN LANE

Total

Strategy TIER 2

ONTO OLD MILFORD RD

Phase	Year	Funding	Program
Preliminary Engineering	2021	113,080	None-Highway
Right of Way	2023	59,751	None-Highway
Construction	2026	649,115	None-Highway

\$821,945

\$0	Previous Funding
\$821,945	Current TYP Funding
\$0	Future Funding Required
\$821.945	Total Project Cost

Comments None

BROOKLINE (41408)

Route/Road BOND STREET OVER NISSITISSIT RIVER

Category BRIDGES

Scope BRIDGE REHABILITATION-BOND STREET OVER NISSITISSIT RIVER-BR. #088/074

Strategy TIER 5

Phase	Year	Funding	Program
Preliminary Engineering	2026	180,710	SAB *
Right of Way	2026	1,116	SAB *
Construction	2026	369,432	SAB *
Construction	2027	465,880	SAB *

\$0	Previous Funding	\$1,017,139	Total
\$1,017,139	Current TYP Funding		
\$0	Future Funding Required		
\$1,017,139	Total Project Cost		



8/12/2019

BROOKLINE (42592)

Route/Road NH13/MAIN ST

Category INDIVIDUAL PROJECTS

Scope PROJECT WILL ADDRESS INTERSECTION SAFETY

Total

Total

Strategy TIER 3

CONCERNS

Phase	Year	Funding	Program
Preliminary Engineering	2027	100,093	None-Other
Right of Way	2028	34,299	None-Other
Construction	2029	564,145	None-Other

\$698,537

\$0	Previous Funding
\$698,537	Current TYP Funding
\$0	Future Funding Required
\$698,537	Total Project Cost

Comments None

CAMPTON (41472)

Route/Road NH 49 Category RED LIST BRIDGES

Scope ADDRESS BRIDGE CARRYING NH 49 OVER PEMIGEWASSET RIVER IN THE TOWN OF

Strategy TIER 3

CAMPTON (124/129)

Phase	Year	Funding	Program
Preliminary Engineering	2021	226,160	Bridg-T3-4-Rehab-Rcn
Preliminary Engineering	2022	116,246	Bridg-T3-4-Rehab-Rcn
Preliminary Engineering	2025	252,574	Bridg-T3-4-Rehab-Rcn
Preliminary Engineering	2026	259,646	Bridg-T3-4-Rehab-Rcn
Right of Way	2026	64,911	Bridg-T3-4-Rehab-Rcn
Construction	2027	5,338,318	Bridg-T3-4-Rehab-Rcn
Construction	2028	1,371,948	Bridg-T3-4-Rehab-Rcn

\$7,629,804

 Previous Funding
 \$0

 Current TYP Funding
 \$7,629,804

 Future Funding Required
 \$0

 Total Project Cost
 \$7,629,804



8/12/2019

CANAAN (26704)

Route/Road CLARK POND ROAD OVER CLARK POND BROOK

Category BRIDGES

Scope BRIDGE REPLACEMENT-CLARK POND RD OVER

CLARK POND BROOK-BR. #101/152

Strategy TIER 5

Phase	Year	Funding	Program	
Preliminary Engineering	2023	78,202	SAB *	
Right of Way	2023	5,284	SAB *	
Construction	2023	233,021	SAB *	
Construction	2024	233,021	SAB *	
	Total	\$549,527	Previous Funding	\$0

Current TYP Funding \$549,527 **Future Funding Required** \$0

Total Project Cost \$549,527

Comments None

CANAAN (41399)

Route/Road POTATO ROAD OVER INDIAN RIVER

Category BRIDGES

Scope BRIDGE REHABILITATION-POTATO ROAD OVER

INDIAN RIVER-BR. #147/055

Strategy TIER 5

Phase	Year	Funding	Program	
Construction	2021	449,685	SAB *	
	Total	\$449,685	Previous Funding	\$522,437
			Current TYP Funding	\$449,685
			Future Funding Required	\$0
			Total Project Cost	\$972,121



8/12/2019

CANAAN (41406)

Route/Road GRIST MILL HILL ROAD OVER INDIAN RIVER

Category BRIDGES

Scope BRIDGE REHABILITATION-GRIST MILL HILL ROAD

Strategy TIER 5

OVER INDIAN RIVER-BR. #172/070

Phase	Year	Funding	Program	
Preliminary Engineering	2024	103,205	SAB *	
Right of Way	2024	5,432	SAB *	
Construction	2024	217,275	SAB *	
Construction	2025	217,274	SAB *	
	Total	\$543,187	Previous Funding	\$0

Current TYP Funding \$543,187 **Future Funding Required** \$0

Total Project Cost \$543,187

Comments None

CANDIA (41592)

Route/Road NH43/NH27/RAYMOND RD

Category INDIVIDUAL PROJECTS

Scope SAFETY & OPERATIONAL IMPROVEMENTS ON NH

Total

Strategy TIER 3

27; NH 43 & RAYMOND ROAD

Phase	Year	Funding	Program
Preliminary Engineering	2022	174,369	None-Highway
Preliminary Engineering	2025	189,430	None-Highway
Right of Way	2025	126,287	None-Highway
Construction	2028	5,378,036	None-Highway

\$5,868,122

Previous Funding \$0 **Current TYP Funding** \$5,868,122 **Future Funding Required** \$0 **Total Project Cost** \$5,868,122



8/12/2019

CENTER HARBOR - NEW HAMPTON (24579)

Route/Road WAUKEWAN ROAD

Category RED LIST BRIDGES

Scope Waukewan Road Bridge Rehabilitation over Lake

Waukewan Inlet, Redlist Bridge 080/040

Strategy TIER 4

Phase	Year	Funding	Program	
Construction	2021	904,640	Bridg-T3-4-Rehab-Rcn	
	Total	\$904,640	Previous Funding	\$418,000
			Current TYP Funding	\$904,640
			Future Funding Required	\$0
			Total Project Cost	\$1,322,640

Comments None

CENTRAL TURNPIKE DRAINAGE REHABILITATION (40042)

Route/Road F.E. EVERETT TURNPIKE

Category ROADSIDE

Scope TURNPIKE DRAINAGE REHABILITATION ALONG THE

F.E. EVERETT CORRIDOR.

Strategy TIER 1

Phase	Year	Funding	Program	
Construction	2022	743,976	TRR *	
	Total	\$743,976	Previous Funding	\$10,000
			Current TYP Funding	\$743,976
			Future Funding Required	\$0
			Total Project Cost	\$753,976

Comments None

CENTRAL TURNPIKE PAVING (41821)

Route/Road FEET

Category PRESERVATION & MAINTENANCE

Scope FEET

Strategy TIER 1

Phase	Year	Funding	Program	
Construction	2021	3,798,460	TRR *	
	Total	\$3,798,460	Previous Funding	\$265,000
			Current TYP Funding	\$3,798,460
			Future Funding Required	\$0
			Total Project Cost	\$4,063,460



8/12/2019

CHARLESTOWN, NH - SPRINGFIELD, VT (41478)

Route/Road NH 11 Category BRIDGES

Scope ADDRESS BRIDGE CARRYING NH 11 OVER CONN

RIVER BETWEEN CHARLESTOWN, NH AND

SPRINGFIELD, VT (135/052)

Strategy TIER 2

Phase	Year	Funding	Program
Preliminary Engineering	2021	56,540	Bridg-T3-4-Main-Pres
Preliminary Engineering	2022	58,123	Bridg-T3-4-Main-Pres
Preliminary Engineering	2023	119,501	Bridg-T3-4-Main-Pres
Construction	2024	1,228,472	Bridg-T3-4-Main-Pres

\$1,462,636 **Previous Funding** \$0 **Current TYP Funding** \$1,462,636 **Future Funding Required** \$0 \$1,462,636 **Total Project Cost**

Strategy TIER 2

Comments None

CHARLESTOWN (40667)

Route/Road NH 12 Category INDIVIDUAL PROJECTS

Scope RECONSTRUCT OR REHABILITATE FROM NH 12A IN

SOUTHERN CHARLESTOWN TO ALMAR STREET

Total

Total

(APPROX 2.4 MILES)

Year	Funding	Program
2023	408,375	None-Highway
2023	390,585	None-Highway
2026	4,533,724	None-Highway
2027	2,594,141	None-Highway
	2023 2023 2026	2023 408,375 2023 390,585 2026 4,533,724

\$7,926,825

Previous Funding \$330,000 **Current TYP Funding** \$7,926,825 **Future Funding Required** \$0 **Total Project Cost** \$8,256,825



8/12/2019

CHARLESTOWN (41591)

Route/Road RT12 Category INDIVIDUAL PROJECTS

Scope RECONSTRUCT/REHABILITATE NH12 FROM NH12A

Total

Strategy TIER 2

_		
	TO ALMAR STREET	

Phase	Year	Funding	Program
Preliminary Engineering	2028	351,312	None-Highway
Right of Way	2028	175,656	None-Highway
Construction	2028	2,666,779	None-Highway

\$3,193,747

\$0	Previous Funding
\$3,193,747	Current TYP Funding
\$0	Future Funding Required
\$3,193,747	Total Project Cost

Comments None

CHARLESTOWN (42484)

Route/Road NH 12 Category BRIDGES

Scope NH 12 BRIDGE PRESERVATION EFFORTS FOR

Strategy TIER 2

NH12 OVER NECRR IN CHARLESTOWN (BR. NO.

181/058).

Phase	Year	Funding	Program	
Construction	2021	411,200	BET-BMT-BD	
	Total	\$411,200	Previous Funding	\$25,000
			Current TYP Funding	\$411,200
			Future Funding Required	\$0

Comments None

CHESTER (41848)

Route/Road NH 102 Category MANDATED FEDERAL

Scope NH 102 / NH 121 INTERSECTION SAFETY

IMPROVEMENTS

Strategy TIER 3

Total Project Cost

Phase	Year	Funding	Program	
Construction	2021	1,130,800	HSIP *	
	Total	\$1,130,800	Previous Funding	\$440,000
			Current TYP Funding	\$1,130,800
			Future Funding Required	\$0
			Total Project Cost	\$1,570,800

Comments None

\$436,200



8/12/2019

CHICHESTER (40631)

Route/Road NH 28 AND MAIN STREET

Category INDIVIDUAL PROJECTS

Scope INTERSECTION IMPROVEMENTS

Strategy TIER 2

Phase	Year	Funding	Program
Preliminary Engineering	2022	145,308	None-Highway
Right of Way	2022	71,491	None-Highway
Construction	2025	1,320,961	None-Highway

\$1,537,760

Previous Funding \$137,500 **Current TYP Funding** \$1,537,760 **Future Funding Required Total Project Cost** \$1,675,260

Comments None

CLAREMONT, NH - WEATHERSFIELD, VT (41467)

Route/Road NH 12 & NH 103

Category BRIDGES

Scope BRIDGE PRESERVAT, BRIDGE CARRYING NH 12 &

Total

Strategy TIER 2

103 OVER CT RIVER BETWEEN CLAREMONT NH & WEATHERSFIELD VT

Total

Phase	Year	Funding	Program
Preliminary Engineering	2022	101,134	Bridg-T1-2-Main-Pres
Preliminary Engineering	2022	13,738	NON-PAR (Vermont)
Preliminary Engineering	2023	103,966	Bridg-T1-2-Main-Pres
Preliminary Engineering	2023	14,123	NON-PAR (Vermont)
Construction	2024	2,671,926	Bridg-T1-2-Main-Pres
Construction	2024	362,958	NON-PAR (Vermont)

\$3,267,845 **Previous Funding** \$0 **Current TYP Funding** \$3,267,845 **Future Funding Required** \$0 **Total Project Cost** \$3,267,845



8/12/2019

CLAREMONT (13248)

Route/Road NH 12 Category INDIVIDUAL PROJECTS

Scope NH 12 & NORTH STREET INTERSECTION

RELOCATION (MUPCA AND DEMO ID NH039 &

NH059}

Strategy TIER 2

Phase	Year	Funding	Program	
Construction	2022	3,254,794	Ear-NH059	
Construction	2022	380,305	Other Fed Aid	
	Total	\$3,635,099	Previous Funding	\$961,586
			Current TVD Funding	\$2.62E.000

Current TYP Funding \$3,635,099
Future Funding Required \$0

Total Project Cost \$4,596,685

Comments None

CLAREMONT (27691)

Route/Road NH 12A Category RED LIST BRIDGES

Scope NH 12A, BRIDGE REHABILITATION CARRYING NH 12A OVER SUGAR RIVER, BR NO 072/127

Strategy TIER 3

Phase	Year	Funding	Program	
Construction	2022	3,487,387	Bridg-T3-4-Rehab-Rcn	
Construction	2023	3,585,034	Bridg-T3-4-Rehab-Rcn	
	Total	\$7,072,421	Previous Funding	\$500,000
			Current TYP Funding	\$7,072,421

Future Funding Required \$0

Total Project Cost \$7,572,421



8/12/2019

CLAREMONT (40577)

Route/Road CLAREMONT MUNICIPAL AIRPORT

Category AIRPORT

Scope PRESERVATION, MODERNIZATION, AND/OR EXPANSION OF AIRPORT FACILITIES; PLANNING Strategy ALL TIERS

CT	-I I	DΙ	
· つ I		1 /1	-

Year	Funding	Program
2021	3,460,934	Airport Improvement
2023	181,063	Airport Improvement
2024	409,491	Airport Improvement
2025	558,724	Airport Improvement
2026	196,702	Airport Improvement
2027	606,627	Airport Improvement
2028	163,525	Airport Improvement
2029	384,644	Airport Improvement
2030	421,775	Airport Improvement
	2021 2023 2024 2025 2026 2027 2028 2029	2021 3,460,934 2023 181,063 2024 409,491 2025 558,724 2026 196,702 2027 606,627 2028 163,525 2029 384,644

\$6,383,485

Previous Funding \$0 **Current TYP Funding** \$6,383,485 **Future Funding Required** \$0

Total Project Cost \$6,383,485

Comments None

CLAREMONT (41748)

Route/Road WASHINGTON STREET

Category MANDATED FEDERAL

Scope TO LINK TEN TRAFFIC SIGNALS ON A TWO MILE

Total

STRETCH OF WASHINGTON STREET.

Strategy TIER 2

Phase	Year	Funding	Program	
Construction	2021	593,978	CMAQ *	
	Total	\$593,978	Previous Funding	\$74,800
			Current TYP Funding	\$593,978
			Future Funding Required	\$0
			Total Project Cost	\$668,778



8/12/2019

COLEBROOK (40640)

Route/Road US 3 / MAIN STREET

Category INDIVIDUAL PROJECTS

Scope RECONSTRUCTION OF ABOUT 2700' OF US 3/MAIN ST FROM SOUTH MAIN STREET TRAFFIC ISLAND

Total

Total

Strategy TIER 2

TO BEAVER BROOK

Phase	Year	Funding	Program
Construction	2021	1,495,693	None-Highway
Construction	2024	705,000	TA *

\$2,200,693

Previous Funding \$351,255
Current TYP Funding \$2,200,693
Future Funding Required \$0

Total Project Cost \$2,551,948

Comments None

COLEBROOK (40651)

Route/Road HARVEY SWELL ROAD OVER EAST BRANCH

Category BRIDGES

Scope BRIDGE REHABILITATION-HARVEY SWELL ROAD OVER EAST BRANCH-BR. #190/109 Strategy TIER 5

Phase	Year	Funding	Program	
Preliminary Engineering	2021	102,800	SAB *	
Right of Way	2021	5,140	SAB *	
Construction	2021	143,612	SAB *	
Construction	2022	189,904	SAB *	

\$441,456

Previous Funding \$0
Current TYP Funding \$441,456
Future Funding Required \$0
Total Project Cost \$441,456



8/12/2019

COLEBROOK (40652)

Route/Road BEAR ROCK ROAD OVER WEST BRANCH (MOHAWK

RIVER)

Category BRIDGES

Scope BRIDGE REPLACEMENT-BEAR ROCK ROAD OVER

WEST BRANCH (MOHAWK RIVER) BR. #167/120

Strategy TIER 5

Phase	Year	Funding	Program	
Preliminary Engineering	2021	123,360	SAB *	
Right of Way	2021	5,140	SAB *	
Construction	2021	173,012	SAB *	
Construction	2022	230,696	SAB *	
	Total	\$532,208	Previous Funding	 \$0

Previous Funding \$0
Current TYP Funding \$532,208
Future Funding Required \$0
Total Project Cost \$532,208

Comments None

COLEBROOK (40655)

Route/Road PLEASANT STREET OVER MOHAWK RIVER

Category BRIDGES

Scope BRIDGE REHABILITATION-PLEASANT STREET

OVER MOHAWK RIVER-BR. #050/099

Strategy TIER 5

Phase	Year	Funding	Program	
Preliminary Engineering	2023	95,111	SAB *	
Right of Way	2023	5,284	SAB *	
Construction	2023	216,640	SAB *	
Construction	2024	266,162	SAB *	
	Total	\$583,197	Previous Funding	 \$0

Previous Funding \$0
Current TYP Funding \$583,197
Future Funding Required \$0

Total Project Cost \$583,197



8/12/2019

CONCORD - PEMBROKE (14841A)

Route/Road NORTH PEMBROKE ROAD

Category BRIDGES

Scope REPLACE NORTH PEMBROKE RD BRIDGE OVER

SOUCOOK RIVER-BR. #183/156

Strategy TIER 5

Phase	Year	Funding	Program	
Construction	2021	854,195	SAB *	
	Total	\$854,195	Previous Funding	\$1,235,126
			Current TYP Funding	\$854,195
			Future Funding Required	\$0
			Total Project Cost	\$2,089,321

Comments None

CONCORD (15877)

Route/Road HOOKSETT TURNPIKE (LOCAL RD)

Category RED LIST BRIDGES

Scope BRIDGE REPLACEMENT-HOOKSETT TURNPIKE

OVER BELA BROOK-BR. #200/015

Strategy TIER 5

Phase	Year	Funding	Program	
Construction	2021	463,258	SAB *	
	Total	\$463,258	Previous Funding	\$450,640
			Current TYP Funding	\$463,258
			Future Funding Required	\$0
			Total Project Cost	\$913,898

Comments None

CONCORD (15878)

Route/Road BIRCHDALE ROAD

Category RED LIST BRIDGES

Scope BRIDGE REPLACEMENT-BIRCHDALE RD OVER

BELA BROOK-BR. #193/027

Strategy TIER 5

Phase	Year	Funding	Program	
Construction	2021	463,258	SAB *	
	Total	\$463,258	Previous Funding	\$450,640
			Current TYP Funding	\$463,258
			Future Funding Required	\$0
			Total Project Cost	\$913.898



8/12/2019

CONCORD (28417)

Route/Road I-393 - DRAINAGE

Category ROADSIDE

Scope EVALUATE EXISTING DRAINAGE SYSTEM ON US

202 MP 55.07 TO 55.2 (I-393 CONNECTOR)

Strategy TIER 1

Phase	Year	Funding	Program	
Construction	2021	565,400	Pave-T1-Resurf	
	Total	\$565,400	Previous Funding	\$247,500
			Current TYP Funding	\$565,400
			Future Funding Required	\$0
			Total Project Cost	\$812,900

Comments None

CONCORD (29601)

Route/Road NH 13 Category INDIVIDUAL PROJECTS

Scope IMPROVEMENTS AT 189 EXIT 2 NB AND SB RAMPS

Strategy TIER 1

Phase	Year	Funding	Program	
Preliminary Engineering	2021	346,760	None-Highway	
Right of Way	2021	37,090	None-Highway	
Construction	2023	2,475,765	None-Highway	
	Total	\$2,859,615	Previous Funding	\$275,000

Previous Funding \$275,000
Current TYP Funding \$2,859,615
Future Funding Required \$0

Total Project Cost \$3,134,615



8/12/2019

CONCORD (40565)

Route/Road CONCORD MUNICIPAL AIRPORT

Category AIRPORT

Strategy ALL TIERS

Scope PRESERVATION, MODERNIZATION, AND/OR

EXPANSION OF AIRPORT FACILITIES; PLANNING

STUDIES.

Phase	Year	Funding	Program	
Other	2021	171,334	Airport Improvement	
Other	2022	176,131	Airport Improvement	
Other	2023	181,063	Airport Improvement	
Other	2024	262,446	Airport Improvement	
Other	2025	261,503	Airport Improvement	
Other	2026	269,088	Airport Improvement	
Other	2027	458,341	Airport Improvement	
Other	2028	692,904	Airport Improvement	
Other	2029	1,424,608	Airport Improvement	
Other	2030	9,109,174	Airport Improvement	
	Total	\$13,006,591	Previous Funding	\$

\$0	Previous Funding
\$13,006,591	Current TYP Funding
\$0	Future Funding Required
\$13,006,591	Total Project Cost

Comments None

CONCORD (41212)

Route/Road NH ROUTE 9 (LOUDON RD) OVER MERRIMACK

RIVER

Category RED LIST BRIDGES

Strategy TIER 2

Scope BRIDGE REHABILITATION-NH ROUTE 9 (LOUDON

RD) OVER MERRIMACK RIVER BR. #163/111

(SAB+MOBRR) RED LIST

Phase	Year	Funding	Program
Preliminary Engineering	2024	483,436	SAB *
Right of Way	2024	5,432	SAB *
Construction	2023	4,464,997	MOBRR *
Construction	2024	3,663,079	MOBRR *

 Total
 \$8,616,944
 Previous Funding
 \$0

 Current TYP Funding
 \$8,616,944

 Future Funding Required
 \$0

 Total Project Cost
 \$8,616,944



8/12/2019

CONCORD (41411)

Route/Road NH ARFF TRAINING FACILITY

Category AIRPORT

Scope PRESERVATION, MODERNIZATION, AND/OR EXPANSION OF ARFF TRAINING FACILITIES; Strategy ALL TIERS

PLANNING STUDIES.

Phase	Year	Funding	Program
Other	2021	456,888	Airport Improvement
Other	2024	372,264	Airport Improvement
Other	2027	202,209	Airport Improvement
Other	2030	219,675	Airport Improvement

\$1,251,037 **Previous Funding** \$0 **Current TYP Funding** \$1,251,037 **Future Funding Required** \$0 **Total Project Cost** \$1,251,037

Comments None

CONCORD (41468)

Route/Road I-93 NB & SB

Category BRIDGES

Scope ADDRESS PRIORITY BRIDGES CARRYING I-93 NB & SB OVER MERRIMACK RIVER (136/117 & 136/116) IN Strategy TIER 1

CONCORD Phase Year **Funding Program**

Total

Total

Preliminary Engineering	2024	193,788	Bridg-T1-2-Rehab-Rcn
Preliminary Engineering	2024	193,788	Bridg-HIB-Rehab-Rcn
Preliminary Engineering	2025	199,215	Bridg-T1-2-Rehab-Rcn
Preliminary Engineering	2025	199,215	Bridg-HIB-Rehab-Rcn
Preliminary Engineering	2026	955,698	Bridg-T1-2-Rehab-Rcn
Preliminary Engineering	2026	955,698	Bridg-HIB-Rehab-Rcn
Preliminary Engineering	2027	701,755	Bridg-T1-2-Rehab-Rcn
Preliminary Engineering	2027	701,755	Bridg-HIB-Rehab-Rcn
Construction	2027	2,910,419	Bridg-T1-2-Rehab-Rcn
Construction	2027	2,910,419	Bridg-HIB-Rehab-Rcn
Construction	2028	3,067,301	Bridg-T1-2-Rehab-Rcn
Construction	2028	3,067,301	Bridg-HIB-Rehab-Rcn
Construction	2029	17,206,421	Bridg-T1-2-Rehab-Rcn

\$33,262,773 **Previous Funding** \$0 **Current TYP Funding** \$33,262,773 **Future Funding Required** \$0 **Total Project Cost** \$33,262,773



8/12/2019

CONCORD (42574)

Route/Road US ROUTE 202 & NH ROUTE 9

Category RED LIST BRIDGES

Scope ADDRESS RED LIST BRIDGE (147/028) CARRYING US 202 & NH 9 OVER ASH BROOK IN THE CITY OF

Strategy TIER 2

CONCORD

Phase	Year	Funding	Program
Preliminary Engineering	2023	239,002	Bridg-T1-2-Rehab-Rcn
Preliminary Engineering	2025	252,574	Bridg-T1-2-Rehab-Rcn
Right of Way	2025	63,143	Bridg-T1-2-Rehab-Rcn
Construction	2029	1,410,362	Bridg-T1-2-Rehab-Rcn

Total	\$1,965,082	Previous Funding	\$0
		Current TYP Funding	\$1,965,082
		Future Funding Required	\$0
		Total Project Cost	\$1,965,082

Comments None

CONCORD (42614)

Route/Road US 3 Category INDIVIDUAL PROJECTS

Scope US3 WIDENING BETWEEN GARVINS FALLS ROAD

Strategy TIER 2

AND AIRPORT ROAD.

Phase	Year	Funding	Program	
Right of Way	2027	606,627	None-Other	
Construction	2029	5,487,592	None-Other	
	Total	\$6,094,219	Previous Funding	\$50,000
			Current TYP Funding	\$6,094,219
			Future Funding Required	\$0
			Total Project Cost	\$6,144,219



8/12/2019

CONCORD-ASHLAND-CAMPTON (41706)

Route/Road I-93 Category BRIDGES

Scope PAINTING I-93 BRIDGES IN CONCORD, ASHLAND,

AND CAMPTON

Strategy TIER 1

Phase	Year	Funding	Program	
Construction	2022	2,348,174	Bridg-T1-2-Main-Pres	
Construction	2022	569,607	Bridg-T3-4-Main-Pres	
	Total	\$2,917,781	Previous Funding	\$46,200
			Current TYP Funding	\$2,917,781
			Future Funding Required	\$0

Total Project Cost \$2,963,981

Comments None

CONCORD-HOPKINTON (41703)

Route/Road I-89 Category BRIDGES

Scope PAINTING I-89 BRIDGES BETWEEN CONCORD AND

Strategy TIER 1

HOPKINTON

Phase	Year	Funding	Program	
Construction	2022	1,976,186	Bridg-T1-2-Main-Pres	
Construction	2022	988,093	Bridg-T3-4-Main-Pres	
	Total	\$2,964,279	Previous Funding	\$79,200

Current TYP Funding \$2,964,279
Future Funding Required \$0

Total Project Cost \$3,043,479



8/12/2019

CONNECTICUT RIVER BRIDGES (40798)

Route/Road VARIOUS Category DEBT SERVICE

Scope GARVEE DEBT SERVICE FOR CONNECTICUT RIVER

BRIDGES

Strategy TIER 1

Phase	Year	Funding	Program
Construction	2021	1,984,741	GARVEE Debt Service
Construction	2022	3,609,107	GARVEE Debt Service
Construction	2023	3,496,965	GARVEE Debt Service
Construction	2024	3,381,163	GARVEE Debt Service
Construction	2025	3,261,599	GARVEE Debt Service
Construction	2026	3,138,164	GARVEE Debt Service
Construction	2027	3,010,749	GARVEE Debt Service
Construction	2028	2,879,241	GARVEE Debt Service
Construction	2029	2,743,526	GARVEE Debt Service

 Total
 \$27,505,255
 Previous Funding
 \$0

 Current TYP Funding
 \$27,505,255

 Future Funding Required
 \$0

 Total Project Cost
 \$27,505,255

Strategy TIER 2

Comments None

CONWAY (40638)

Route/Road NH16, NH 113 AND NH 153

Category INDIVIDUAL PROJECTS

Scope INTERSECTION IMPROVEMENTS TO NH 16

INCLUDING INTERSECTIONS OF NH 16/NH 153 AND

NH 16/NH 113

PhaseYearFundingProgramConstruction20212,670,487None-HighwayTotal\$2,670,487Previous Funding\$602,250

Previous Funding \$602,250
Current TYP Funding \$2,670,487
Future Funding Required \$0

Total Project Cost \$3,272,737



8/12/2019

CONWAY (41402)

Route/Road WASHINGTON STREET OVER SWIFT RIVER

Category BRIDGES

Scope BRIDGE REHABILITATION-WASHINGTON STREET

Strategy TIER 5

OVER SWIFT RIVER

BR. #164/063

Phase	Year	Funding	Program
Preliminary Engineering	2025	135,796	SAB *
Construction	2025	855,519	SAB *
Construction	2026	855,520	SAB *

Total \$1,846,835

Previous Funding \$0

Current TYP Funding \$1,846,835 Future Funding Required \$0

Total Project Cost \$1,846,835

Comments None

CONWAY (42522)

Route/Road US 302 / EAST CONWAY RD

Category MANDATED FEDERAL

Scope IMPLEMENT INTERSECTION SAFETY

IMPROVEMENTS

Total

Strategy TIER 2

Phase	Year	Funding	Program
Preliminary Engineering	2021	113,080	HSIP *
Construction	2023	2,390,023	HSIP *

\$2,503,103

Previous Funding \$330,000
Current TYP Funding \$2,503,103
Future Funding Required \$0

Total Project Cost \$2,833,103



8/12/2019

DANBURY (40395)

Route/Road US 4 Category BRIDGES

Scope US 4 OVER SMITH RIVER BRIDGE REHABILITATION

OR REPLACEMENT

Strategy TIER 2

Phase	Year	Funding	Program	
Construction	2022	3,719,880	Bridg-T1-2-Rehab-Rcn	
	Total	\$3,719,880	Previous Funding	\$385,000
			Current TYP Funding	\$3,719,880
			Future Funding Required	\$0
			Total Project Cost	\$4,104,880

Comments None

DEERFIELD (24477)

Route/Road NH 107 Category RED LIST BRIDGES

Scope NH 107 OVER FREESE'S POND - REPLACE BRIDGE

Strategy TIER 3

NUMBER 137/116.

Phase	Year	Funding	Program	
Right of Way	2021	56,540	Bridg-T3-4-Rehab-Rcn	
Construction	2022	1,162,462	Bridg-T3-4-Rehab-Rcn	
	Total	\$1,219,002	Previous Funding	\$263,937
			Current TVP Funding	\$1 219 002

Current TYP Funding \$1,219,002
Future Funding Required \$0

Total Project Cost \$1,482,940



8/12/2019

DERRY - LONDONDERRY (13065)

Route/Road I-93 Category I-93 EXPANSION

Scope I-93 EXIT 4A - PRELIM., FINAL DESIGN, ROW &

CONSTRUCTION OF NEW INTERCHANGE AND

CONNECTING ROADWAY

	· · · · · · · · · · · · · · · · · · ·		
Phase	Year	Funding	Program
Right of Way	2021	5,991,938	Other Fed Aid
Construction	2021	20,634,720	Other Fed Aid
Construction	2021	3,317,664	NON-PAR (other)
Construction	2022	14,896,069	Other Fed Aid
Construction	2023	12,500,000	Other Fed Aid
Construction	2024	12,500,000	Other Fed Aid

 Total
 \$69,840,393
 Previous Funding
 \$25,862,820

 Current TYP Funding
 \$69,840,393

 Future Funding Required
 \$0

 Total Project Cost
 \$95,703,213

Strategy TIER 1

Comments None

DISTRICT 1 2020 (42318)

Route/Road VARIOUS

Category PRESERVATION & MAINTENANCE

Scope RESURFACING VARIOUS TIER 2, 3, AND 4

ROADWAYS IN DISTRICT 1.

Strategy ALL TIERS

Phase	Year	Funding	Program	
Construction	2021	1,180,742	Pave-T3-4-Resurf	
	Total	\$1,180,742	Previous Funding	\$703,274
			Current TYP Funding	\$1,180,742
			Future Funding Required	\$0
			Total Project Cost	\$1,884,016



8/12/2019

DISTRICT 1 (16161I)

Route/Road VARIOUS Category PRESERVATION & MAINTENANCE

Scope RESURFACING VARIOUS TIER 2, 3, AND 4

ROADWAYS IN DISTRICT 1.

Strategy ALL TIERS

Phase	Year	Funding	Program	
Construction	2021	1,005,706	Pave-T3-4-Resurf	
Construction	2021	581,452	Pave-T2-Resurf	
	Total	\$1,587,158	Previous Funding	\$661,708
			Current TYP Funding	\$1,587,158
			Future Funding Required	\$0
			Total Project Cost	\$2,248,866

Comments None

DISTRICT 2 2020 (42319)

Route/Road VARIOUS Category PRESERVATION & MAINTENANCE

Scope RESURFACING VARIOUS TIER 2, 3, AND 4 ROADWAYS IN DISTRICT 2.

Strategy ALL TIERS

Phase	Year	Funding	Program	
Construction	2021	184,733	Pave-T3-4-Resurf	
	Total	\$184,733	Previous Funding	\$77,040
			Current TYP Funding	\$184,733
			Future Funding Required	\$0
			Total Project Cost	\$261,772

Comments None

DISTRICT 2 (16162I)

Route/Road VARIOUS Category PRESERVATION & MAINTENANCE

Scope RESURFACING VARIOUS TIER 2, 3, AND 4 ROADWAYS IN DISTRICT 2.

Strategy ALL TIERS

Construction 2021 1,328,070 Pave-T3-4-Resurf Construction 2021 671,855 Pave-T2-Resurf	Funding Program	Funding	Year	Phase
Construction 2021 671,855 Pave-T2-Resurf	1,328,070 Pave-T3-4-Resurf	1,328,070	ction 2021	Construction
	671,855 Pave-T2-Resurf	671,855	ction 2021	Construction

 Total
 \$1,999,926
 Previous Funding
 \$833,791

 Current TYP Funding
 \$1,999,926

 Future Funding Required
 \$0

 Total Project Cost
 \$2,833,716



8/12/2019

DISTRICT 3 (16163I)

Route/Road VARIOUS

Category PRESERVATION & MAINTENANCE

Scope RESURFACING VARIOUS TIER 2, 3, AND 4

Strategy ALL TIERS

ROADWAYS IN DISTRICT 3.

Phase	Year	Funding	Program	
Construction	2021	1,567,404	Pave-T3-4-Resurf	
Construction	2021	548,946	Pave-T2-Resurf	
	Total	\$2,116,350	Previous Funding	\$882,328
			Current TYP Funding	\$2,116,350
			Future Funding Required	\$0
			Total Project Cost	\$2,998,678

Comments None

DISTRICT 4 (16164I)

Route/Road VARIOUS Category PRESERVATION & MAINTENANCE

Scope RESURFACING VARIOUS TIER 2, 3, AND 4 ROADWAYS IN DISTRICT 4.

Strategy ALL TIERS

Phase	Year	Funding	Program	
Construction	2021	1,854,207	Pave-T3-4-Resurf	
Construction	2021	238,077	Pave-T2-Resurf	
	Total	\$2,092,284	Previous Funding	\$872,295
			Current TYP Funding	\$2,092,284

Future Funding Required \$0 **Total Project Cost** \$2,964,579



8/12/2019

DISTRICT 5 (16165I)

Route/Road VARIOUS

Category PRESERVATION & MAINTENANCE

Scope RESURFACING VARIOUS TIER 2, 3, AND 4

Strategy ALL TIERS

ROADWAYS IN DISTRICT 1.

Phase	Year	Funding	Program	
Construction	2021	592,636	Pave-T3-4-Resurf	
Construction	2021	416,736	Pave-T2-Resurf	
	Total	\$1,009,372	Previous Funding	\$420,830
			Current TYP Funding	\$1,009,372
			Future Funding Required	\$0
			Total Project Cost	\$1,430,202

Comments None

DISTRICT 6 (16166I)

Route/Road VARIOUS Category PRESERVATION & MAINTENANCE

Scope RESURFACING VARIOUS TIER 2, 3, AND 4 ROADWAYS IN DISTRICT 6.

Strategy ALL TIERS

Phase	Year	Funding	Program	
Construction	2021	1,448,446	Pave-T3-4-Resurf	
Construction	2021	737,429	Pave-T2-Resurf	
	Total	\$2,185,875	Previous Funding	\$911,313

Current TYP Funding \$2,185,875 **Future Funding Required** \$0 **Total Project Cost** \$3,097,188



8/12/2019

DORCHESTER (42091)

Route/Road PROVINCE ROAD OVER BUCKS BROOK

Category BRIDGES

Scope BRIDGE REPLACEMENT-PROVINCE ROAD OVER

BUCKS BROOK-BR #151/055

Strategy TIER 5

Phase	Year	Funding	Program	
Preliminary Engineering	2022	142,666	FEMA	
Right of Way	2022	5,284	FEMA	
Construction	2022	311,751	FEMA	
Construction	2023	320,480	FEMA	
	Total	\$780,181	Previous Funding	\$0

Current TYP Funding \$780,181 **Future Funding Required** \$0

Total Project Cost \$780,181

Comments None

DORCHESTER (42092)

Route/Road PROVINCE ROAD OVER SOUTH BRANCH OF BAKER

RIVER

Category BRIDGES

Scope BRIDGE REPLACEMENT-PROVINCE ROAD OVER

SOUTH BRANCH OF BAKER RIVER-BR. #156/053

Total

Strategy TIER 5

Phase	Year	Funding	Program	
Preliminary Engineering	2021	149,060	FEMA	
Right of Way	2021	5,140	FEMA	
Construction	2021	406,060	FEMA	
Construction	2022	417,430	FEMA	

\$977,690

Previous Funding \$0 **Current TYP Funding** \$977,690 **Future Funding Required** \$0 **Total Project Cost** \$977,690



8/12/2019

DOVER - ROCHESTER (29440)

Route/Road SPAULDING TURNPIKE

Category INDIVIDUAL PROJECTS

Scope CONSTRUCT ALL ELECTRONIC TOLLING AT DOVER

Strategy TIER 1

AND ROCHESTER TOLL PLAZAS.

Phase	Year	Funding	Program	
Construction	2021	17,990,000	TPK *	
	Total	\$17,990,000	Previous Funding	\$1,701,294
			Current TYP Funding	\$17,990,000
			Future Funding Required	\$0
			Total Project Cost	\$19,691,294

Comments None

DOVER - SOMERSWORTH - ROCHESTER (29604)

Route/Road NH 108 Category INDIVIDUAL PROJECTS

Scope NH RTE 108 - COMPLETE STREETS CONSISTENT WITH IMPROVEMENTS UNDER U-3 ALTERNATIVE

Total

Strategy TIER 2

Year	Funding	Program
2021	354,986	None-Highway
2022	1,262,523	None-Highway
2022	1,569,324	None-Highway
2024	6,215,048	None-Highway
2025	3,276,261	None-Highway
	2021 2022 2022 2024	2021 354,986 2022 1,262,523 2022 1,569,324 2024 6,215,048

\$12,678,141

Previous Funding \$2,147,750 **Current TYP Funding** \$12,678,141 **Future Funding Required** \$0 **Total Project Cost** \$14,825,891



8/12/2019

\$1,911,056

DOVER - SOMERSWORTH - ROCHESTER (40599)

Route/Road NH 16 (SPAULDING TURNPIKE)

Category INDIVIDUAL PROJECTS

Scope UPDATE OF FEASIBILITY STUDY FOR CONSTRUCTION OF EXIT 10 & EASTERLY

Strategy TIER 1

CONNECTION ALONG NH 16.

Phase	Year	Funding	Program	
Preliminary Engineering	2022	1,911,056	TPK *	
	Total	\$1,911,056	Previous Funding	\$0
			Current TYP Funding	\$1,911,056
			Future Funding Required	\$0

Comments None

DOVER, NH - SOUTH BERWICK, MAINE (41433)

Route/Road GULF ROAD Category RED LIST BRIDGES

Scope ADDRESS RED LIST BRIDGE CARRYING GULF ROAD OVER SALMON FALLS RIVER BETWEEN Strategy TIER 4

Total Project Cost

DOVER AND SOUTH BERWICK

Phase	Year	Funding	Program	
Preliminary Engineering	2024	122,847	Bridg-T3-4-Rehab-Rcn	
Preliminary Engineering	2024	111,679	NON-PAR (Maine)	
Preliminary Engineering	2026	64,911	Bridg-T3-4-Rehab-Rcn	
Preliminary Engineering	2026	59,010	NON-PAR (Maine)	
Preliminary Engineering	2027	133,458	Bridg-T3-4-Rehab-Rcn	
Preliminary Engineering	2027	121,325	NON-PAR (Maine)	
Construction	2028	1,714,935	Bridg-T3-4-Rehab-Rcn	
Construction	2028	1,559,032	NON-PAR (Maine)	
	Total	\$3,887,198	Previous Funding	

Previous Funding \$0
Current TYP Funding \$3,887,198
Future Funding Required \$0
Total Project Cost \$3,887,198



8/12/2019

DOVER (41373)

Route/Road RTE 155, RTE 108, BELLAMY RD. DALEY DR.

DURHAM RD

Scope IMP. EXIST. PATH FROM KNOX MARSH RD. TO

BELLAMY RD. CONSTRUCT NEW MULTI-USE PATH

FROM BELLAM

Category MANDATED FEDERAL

Strategy TIER 6

Phase	Year	Funding	Program	
Construction	2023	306,901	TA *	
	Total	\$306,901	Previous Funding	\$117,500
			Current TYP Funding	\$306,901
			Future Funding Required	\$0
			Total Project Cost	\$424,401

Comments None

DOVER (41746)

Route/Road RTE 108 Category MANDATED FEDERAL

Scope TRAFFIC SIGNAL IMPROVEMENTS AND

INSTALLATION OF A CAMERA SYSTEM TO

MONITOR TRAFFIC FLOW.

Strategy TIER 2

Phase	Year	Funding	Program	
Construction	2021	133,640	CMAQ *	
	Total	\$133,640	Previous Funding	\$20,000
			Current TYP Funding	\$133,640
			Future Funding Required	\$0
			Total Project Cost	\$153,640

Comments None

DOVER (41824)

Route/Road NH 16 Category BRIDGES

Scope BRIDGE PRESERVATION FOR NH 16 NB (#106/133)
AND SB (#105/133)BRIDGES OVER COCHECO RIVER

Total

Strategy TIER 1

Phase	Year	Funding	Program	
Preliminary Engineering	2021	51,400	TRR *	
Construction	2021	3,084,000	TRR *	

\$3,135,400

\$50,000	Previous Funding
\$3,135,400	Current TYP Funding
\$0	Future Funding Required
\$3,185,400	Total Project Cost

Department of Transportation

Dhaaa

2021 - 2030 Ten Year Plan

8/12/2019

DOVER (42626)

Route/Road CHESTNUT STREET

Category INDIVIDUAL PROJECTS

Scope PEDESTRIAN AND ACCESSIBILITY IMPROVEMENTS.

Strategy TIER 5

Strategy TIER 2

	Total	\$261,839	Previous Funding	\$0
Construction	2030	230,658	None-Other	
Preliminary Engineering	2028	31,181	None-Other	
Pnase	Year	Funding	Program	

D....

Compaling as

Current TYP Funding \$261,839
Future Funding Required \$0

Total Project Cost \$261,839

Comments None

DUMMER - CAMBRIDGE - ERROL (16304B)

Route/Road NH 16 Category INDIVIDUAL PROJECTS

Scope WIDENING AND REHABILITATION OF

APPROXIMATELY 1.4 MILES OF NH16 IN

Total

CAMBRIDGE.

Phase Ye	ear	Funding	Program
Construction 20	2022	3,400,670	None-Highway

\$3,400,670

Previous Funding \$995,550
Current TYP Funding \$3,400,670
Future Funding Required \$0

Total Project Cost \$4,396,219



8/12/2019

DURHAM (41432)

Route/Road BENNETT ROAD

Category RED LIST BRIDGES

Strategy TIER 4

Scope ADDRESS THE RED LIST BRIDGE CARRYING

BENNETT ROAD OVER PAR IN THE TOWN OF

DURHAM (093/080)

טן וווו וווווטם	00/000)			
Phase	Year	Funding	Program	
Preliminary Engineering	2024	122,847	Bridg-T3-4-Rehab-Rcn	
Preliminary Engineering	2026	129,823	Bridg-T3-4-Rehab-Rcn	
Preliminary Engineering	2027	133,458	Bridg-T3-4-Rehab-Rcn	
Preliminary Engineering	2028	137,195	Bridg-T3-4-Rehab-Rcn	
Right of Way	2028	68,597	Bridg-T3-4-Rehab-Rcn	_
Construction	2028	1,028,961	Bridg-T3-4-Rehab-Rcn	_

 Total
 \$1,620,881
 Previous Funding
 \$0

 Current TYP Funding
 \$1,620,881

 Future Funding Required
 \$0

 Total Project Cost
 \$1,620,881

Comments None

DURHAM (42523)

Route/Road US 4 / MADBURY RD

Category MANDATED FEDERAL

Scope IMPLEMENT INTERSECTION SAFETY

IMPROVEMENTS

Strategy TIER 2

Phase	Year	Funding	Program	
Preliminary Engineering	2021	113,080	HSIP *	
Construction	2023	2,390,023	HSIP *	
	Total	\$2,503,103	Previous Funding	\$330,000
			Current TYP Funding	\$2,503,103
			Future Funding Required	\$0
			Total Project Cost	\$2,833,103



8/12/2019

EASTERN TURNPIKE PAVING (41822)

Route/Road NH 16

Category PRESERVATION & MAINTENANCE

Scope NH 16

Strategy TIER 1

Phase	Year	Funding	Program	
Construction	2021	3,017,180	TRR *	
	Total	\$3,017,180	Previous Funding	\$265,000
			Current TYP Funding	\$3,017,180
			Future Funding Required	\$0
			Total Project Cost	\$3,282,180

Comments None

EATON (41404)

Route/Road POTTER ROAD OVER SNOW BROOK

Category BRIDGES

Scope BRIDGE REPLACEMENT-POTTER ROAD OVER

Total

SNOW BROOK-BR. #058/130

Strategy TIER 5

Phase	Year	Funding	Program
Preliminary Engineering	2023	128,359	SAB *
Right of Way	2023	1,086	SAB *
Construction	2023	239,597	SAB *
Construction	2024	324,481	SAB *

\$693,524

Previous Funding \$0 **Current TYP Funding** \$693,524 **Future Funding Required** \$0

Total Project Cost \$693,524



8/12/2019

ENFIELD (13592)

Route/Road SHAKER BOULEVARD

Category BRIDGES

Scope SHAKER BLVD OVER KNOX RIVER

Strategy TIER 5

Phase	Year	Funding	Program	
Preliminary Engineering	2028	90,000	SAB *	
Right of Way	2028	15,000	SAB *	
Construction	2028	210,000	SAB *	
Construction 2029	2029	210,000	SAB *	
	Total	\$525,001	Previous Funding	

Previous Funding \$0
Current TYP Funding \$525,001
Future Funding Required \$0
Total Project Cost \$525,001

Comments None

ENFIELD (40526)

Route/Road US 4 Category INDIVIDUAL PROJECTS

Scope ADD SHOULDERS, IMPROVE ALIGNMENT, AND REMOVE CLEAR ZONE OBSTRUCTIONS ON US 4

Total

Strategy TIER 2

Year	Funding	Program
2022	305,614	None-Highway
2022	183,376	None-Highway
2023	94,255	None-Highway
2024	528,852	None-Highway
2025	5,652,441	None-Highway
	2022 2022 2022 2023 2024	2022 305,614 2022 183,376 2023 94,255 2024 528,852

\$6,764,538

Previous Funding \$564,204
Current TYP Funding \$6,764,538
Future Funding Required \$0

Total Project Cost \$7,328,742



8/12/2019

EPPING (29608)

Route/Road NH 125 Category INDIVIDUAL PROJECTS

Scope NH RTE 125 CAPACITY AND TRAFFIC

MANAGEMENT IMPROVEMENTS FROM BRICKYARD

PLAZA TO NH 87

Phase	Year	Funding	Program
Preliminary Engineering	2021	904,640	None-Highway
Preliminary Engineering	2022	1,162,462	None-Highway
Right of Way	2022	476,842	None-Highway
Right of Way	2023	273,281	None-Highway
Construction	2025	10,240,249	None-Highway

Total \$13,057,474 **Previous Funding** \$1,226,830 **Current TYP Funding** \$13,057,474 **Future Funding Required** \$0 **Total Project Cost** \$14,284,304

Strategy TIER 2

Comments None

EXETER (40436)

Route/Road NH ROUTE 111 (KINGSTON ROAD)

Category MANDATED FEDERAL

Strategy TIER 3

Scope WIDEN SHOULDERS TO 5' ON KINGSTON ROAD (NH

ROUTE 111) FOR APPROXIMATELY 1.1 MILES.

Total

(14-26TAP)

Phase	Year	Funding	Program
Construction	2023	856,715	TA *
Construction	2023	168,388	NON-PAR (other)

\$1,025,102

Previous Funding \$158,449 **Current TYP Funding** \$1,025,102 **Future Funding Required**

Total Project Cost \$1,183,551



8/12/2019

EXETER (40623)

Route/Road NH 111A Category RED LIST BRIDGES

Scope BRIDGE REPLACEMENT TO ADDRESS PRIORITY

BRIDGE CARRYING NH 111A OVER LITTLE RIVER

Total

(BR NO 075/078)

Strategy TIER 3

Phase	Year	Funding	Program
Preliminary Engineering	2022	290,616	Bridg-T3-4-Rehab-Rcn
Preliminary Engineering	2024	368,542	Bridg-T3-4-Rehab-Rcn
Right of Way	2024	245,694	Bridg-T3-4-Rehab-Rcn
Construction	2026	2,596,458	Bridg-T3-4-Rehab-Rcn

\$3,501,310

Previous Funding \$0
Current TYP Funding \$3,501,310
Future Funding Required \$0
Total Project Cost \$3,501,310

Comments None

FRANCESTOWN (15765)

Route/Road SOUTH NEW BOSTON ROAD Category BRIDGES

Scope BRIDGE REPLACEMENT-SO. NEW BOSTON RD

OVER SO. BR. PISCATAQUOG RIVER; BR. #149/058

Strategy TIER 5

Phase	Year	Funding	Program	
Construction	2021	564,299	SAB *	
	Total	\$564,299	Previous Funding	\$618,517
			Current TYP Funding	\$564,299
			Future Funding Required	\$0
			Total Project Cost	\$1,182,816



8/12/2019

FRANCONIA (40514)

Route/Road I-93 Category INTERSTATE MAINTENANCE

Scope REHAB (4R) OF I-93 FROM MM 111.6 (SOUTH OF EXIT 35) TO MM 116.1. INCLUDES RAMPS AT 35, 36, & 37.

Strategy TIER 1

Phase	Year	Funding	Program
Preliminary Engineering	2025	126,287	Pave-T1-Rehab
Preliminary Engineering	2026	129,823	Pave-T1-Rehab
Preliminary Engineering	2027	233,551	Pave-T1-Rehab
Right of Way	2026	129,823	Pave-T1-Rehab
Construction	2026	9,603,635	Pave-T1-Rehab
Construction	2027	9,342,057	Pave-T1-Rehab

 Total
 \$19,565,176
 Previous Funding
 \$0

 Current TYP Funding
 \$19,565,176

 Future Funding Required
 \$0

 Total Project Cost
 \$19,565,176

Comments None

FRANCONIA-SUGAR HILL-BETHLEHEM (42436)

Route/Road I-93 Category PRESERVATION & MAINTENANCE

Scope I-93 4R FROM MM 116.1 TO MM 120.5 INCLUDING

Total

RAMPS AT EXITS 38 & 39

Strategy TIER 1

Year	Funding	Program	
2027	200,187	Pave-T1-Rehab	
2028	308,688	Pave-T1-Rehab	
2028	68,597	Pave-T1-Rehab	
2029	2,696,242	Pave-T1-Rehab	
2030	16,967,736	Pave-T1-Rehab	
	2027 2028 2028 2029	2027 200,187 2028 308,688 2028 68,597 2029 2,696,242	2027 200,187 Pave-T1-Rehab 2028 308,688 Pave-T1-Rehab 2028 68,597 Pave-T1-Rehab 2029 2,696,242 Pave-T1-Rehab

 \$20,241,450
 Previous Funding
 \$0

 Current TYP Funding
 \$20,241,450

 Future Funding Required
 \$0

 Total Project Cost
 \$20,241,450



8/12/2019

FRANKLIN (42513)

Route/Road TRESTLE BRIDGE MILL CITY PARK TRAIL

Category ROADSIDE

Scope CONSTRUCT A PEDESTRIAN WALKWAY ON THE EXISTING TRESTLE BRIDGE TO CONNECT TO MILL Strategy TIER 6

CITY PARK TRAIL

Phase	Year	Funding	Program	
Preliminary Engineering	2021	25,700	TA *	
Construction	2024	630,988	TA*	

Total \$656,688 **Previous Funding** \$50,000 **Current TYP Funding** \$656,688 **Future Funding Required** \$0 **Total Project Cost** \$706,688

Comments None

FREEDOM (15987)

Route/Road OSSIPEE LAKE ROAD

Category BRIDGES

Scope BRIDGE REPLACEMENT-OSSIPEE LAKE RD OVER

DANFORTH BAY OUTLET-BR. #115/074

Strategy TIER 5

Phase	Year	Funding	Program	
Construction	2021	398,739	SAB *	
Construction	2021	7,774	NON-PAR (other)	
	Total	\$406,513	Previous Funding	\$423,676
			Current TYP Funding	\$406,513

3 **Future Funding Required** \$0 **Total Project Cost** \$830,189



8/12/2019

FREMONT (23793)

Route/Road MARTIN RD

Category BRIDGES

Scope BRIDGE REPLACEMENT-MARTIN RD. OVER

PISCASSIC RIVER-BR. #155/133

Strategy TIER 5

Phase	Year	Funding	Program
Preliminary Engineering	2021	113,080	SAB*
Right of Way	2021	10,280	SAB *
Construction	2021	215,880	SAB *
Construction	2022	348,739	SAB*

\$687,979

 Previous Funding
 \$0

 Current TYP Funding
 \$687,979

 Future Funding Required
 \$0

 Total Project Cost
 \$687,979

Comments None

GILFORD (40574)

Route/Road LACONIA MUNICIPAL AIRPORT

Category AIRPORT

Strategy ALL TIERS

Scope PRESERVATION, MODERNIZATION, AND/OR

EXPANSION OF AIRPORT FACILITIES; PLANNING

Total

STUDIES.

Phase	Year	Funding	Program	
Other	2021	2,090,266	Airport Improvement	
Other	2022	1,393,513	Airport Improvement	
Other	2023	4,072,062	Airport Improvement	
Other	2024	1,551,101	Airport Improvement	
Other	2025	1,033,256	Airport Improvement	
Other	2026	1,049,074	Airport Improvement	
Other	2027	606,627	Airport Improvement	
Other	2028	692,904	Airport Improvement	
Other	2029	221,170	Airport Improvement	
Other	2030	273,495	Airport Improvement	
	Total	\$12,983,469	Previous Funding	\$0

Previous Funding \$0
Current TYP Funding \$12,983,469
Future Funding Required \$0
Total Project Cost \$12,983,469



8/12/2019

GILFORD (41502)

Route/Road US 3 AND NH 11

Category RED LIST BRIDGES

Scope ADDRESS RED LIST BRIDGE CARRYING US 3 AND

NH 11 OVER US 3 AND NH 11 IN THE TOWN OF

Total

GILFORD(114/066)

Strategy TIER 2

Phase	Year	Funding	Program
Preliminary Engineering	2021	113,080	Bridg-T1-2-Rehab-Rcn
Construction	2023	1,792,517	Bridg-T1-2-Rehab-Rcn

 \$1,905,597
 Previous Funding
 \$220,000

 Current TYP Funding
 \$1,905,597

 Future Funding Required
 \$0

 Total Project Cost
 \$2,125,597

Strategy TIER 2

Comments None

GILFORD (42577)

Route/Road NH ROUTE 11

Category RED LIST BRIDGES

Scope ADDRESS RED LIST BRIDGE (115/147) CARRYING

NH ROUTE 11 OVER POOR FARM BROOK IN THE

TOWN OF GILFORD

Phase	Year	Funding	Program
Preliminary Engineering	2024	307,118	Bridg-T1-2-Rehab-Rcn
Preliminary Engineering	2026	194,734	Bridg-T1-2-Rehab-Rcn
Right of Way	2026	64,911	Bridg-T1-2-Rehab-Rcn
Construction	2030	2,899,705	Bridg-T1-2-Rehab-Rcn

Total \$3,466,469 Previous Funding \$0

Current TYP Funding \$3,466,469

Future Funding Required \$0

Total Project Cost \$3,466,469



8/12/2019

GILMANTON (16234)

Route/Road CRYSTAL LAKE ROAD

Category BRIDGES

Scope BRIDGE REPLACEMENT-CRYSTAL LAKE RD OVER

Strategy TIER 5

NELSON BROOK-BR. #174/094

Phase	Year	Funding	Program	
Preliminary Engineering	2021	229,471	SAB *	
Right of Way	2021	5,140	SAB *	
Construction	2021	640,457	SAB *	
Construction	2022	764,068	SAB *	
	Total	\$1,639,136	Previous Funding	 \$0

Previous Funding \$0
Current TYP Funding \$1,639,136
Future Funding Required \$0
Total Project Cost \$1,639,136

Comments None

GILMANTON (42603)

Route/Road NH140/NH107

Category INDIVIDUAL PROJECTS

Scope CONSTRUCT PEDESTRIAN ISLANDS AND

SIDEWALKS AND IMPROVE CURB

Total

Strategy TIER 6

Phase	Year	Funding	Program
Preliminary Engineering	2025	252,574	None-Other
Right of Way	2028	205,792	None-Other
Construction	2030	1,449,853	None-Other

\$1,908,218

Previous Funding \$0
Current TYP Funding \$1,908,218
Future Funding Required \$0
Total Project Cost \$1,908,218



8/12/2019

GOFFSTOWN (41597)

Route/Road CENTER STREET OVER HARRY BROOK

Category NONE CHOSEN

Scope BRIDGE REPLACEMENT-CENTER STREET OVER

Total

Strategy NONE CHOSEN

HARRY BROOK- BR. #129/116

Phase	Year	Funding	Program
Preliminary Engineering	2027	165,004	SAB *
Right of Way	2027	6,067	SAB *
Construction	2025	757,721	SAB *

\$928,793

 Previous Funding
 \$135,000

 Current TYP Funding
 \$928,793

 Future Funding Required
 \$0

 Total Project Cost
 \$1,063,793

Comments None

GORHAM (42598)

Route/Road RTE 16 Category INDIVIDUAL PROJECTS

Scope ROADWAY IMPROVEMENT.

Strategy TIER 2

Phase	Year	Funding	Program	
Preliminary Engineering	2025	290,460	None-Highway	
Right of Way	2027	66,729	None-Highway	
Construction	2029	3,173,315	None-Highway	
	Total	\$3,530,504	Previous Funding	\$0

Previous Funding \$0
Current TYP Funding \$3,530,504
Future Funding Required \$0
Total Project Cost \$3,530,504



8/12/2019

HAMPSTEAD (41717)

Route/Road NH121/DERRY RD/DEPOT RD

Category INDIVIDUAL PROJECTS

Scope IMPROVE THE INTERSECTION OF NH121/DERRY

RD/DEPOT RD

Total

Total

Strategy TIER 3

Phase	Year	Funding	Program
Preliminary Engineering	2023	179,252	None-Highway
Preliminary Engineering	2026	194,734	None-Highway
Right of Way	2026	115,802	None-Highway
Construction	2028	2,080,147	None-Other

\$2,569,935

Previous Funding \$0
Current TYP Funding \$2,569,935
Future Funding Required \$0
Total Project Cost \$2,569,935

Comments None

HAMPTON (40797)

Route/Road OCEAN BOULEVARD Category INDIVIDUAL PROJECTS

Scope IMPROVEMENTS TO OCEAN BOULEVARD.

Strategy TIER 2

Year	Funding	Program
2021	113,080	Other Fed Aid
2022	319,677	Other Fed Aid
2021	113,080	Other Fed Aid
2022	205,165	Other Fed Aid
2024	6,624,332	Other Fed Aid
	2021 2022 2021 2022	2021 113,080 2022 319,677 2021 113,080 2022 205,165

\$7,375,334

Previous Funding \$687,500
Current TYP Funding \$7,375,334
Future Funding Required \$0

Total Project Cost \$8,062,834



8/12/2019

HAMPTON (41584)

Route/Road NH101/US1 Category INDIVIDUAL PROJECTS

Total

Scope NH 101/ US 1 INTERCHANGE RECONFIGURATION

Strategy TIER 2

Phase	Year	Funding	Program
Preliminary Engineering	2028	740,852	None-Highway
Right of Way	2028	205,792	None-Highway
Construction	2028	6,461,874	None-Highway

\$7,408,518

\$0	Previous Funding
\$7,408,518	Current TYP Funding
\$0	Future Funding Required
\$7,408,518	Total Project Cost

Comments None

HAMPTON (42573)

Route/Road US ROUTE 1

Category RED LIST BRIDGES

Scope ADDRESS RED LIST BRIDGE (163/184) CARRYING US 1 OVER PAR (ABD) IN THE TOWN OF HAMPTON

Total

Strategy TIER 2

Phase	Year	Funding	Program
Preliminary Engineering	2021	282,700	Bridg-T1-2-Rehab-Rcn
Preliminary Engineering	2022	290,616	Bridg-T1-2-Rehab-Rcn
Preliminary Engineering	2025	315,717	Bridg-T1-2-Rehab-Rcn
Preliminary Engineering	2026	324,557	Bridg-T1-2-Rehab-Rcn
Right of Way	2026	324,557	Bridg-T1-2-Rehab-Rcn
Construction	2028	6,173,765	Bridg-T1-2-Rehab-Rcn

\$7,711,913	Previous Funding	\$0
	Current TYP Funding	\$7,711,913
	Future Funding Required	\$0
	Total Project Cost	\$7,711,913



8/12/2019

HAMPTON (42606)

Route/Road WINNACUNNET RD

Category INDIVIDUAL PROJECTS

Scope COMPLETE STREET IMPROVEMENTS

Strategy TIER 5

Phase	Year	Funding	Program
Preliminary Engineering	2025	172,209	None-Other
Right of Way	2027	60,663	None-Other
Construction	2029	948,789	None-Other

\$1,181,661

Previous Funding \$0
Current TYP Funding \$1,181,661
Future Funding Required \$0
Total Project Cost \$1,181,661

Comments None

HAMPTON-NORTH HAMPTON-PORTSMOUTH (42115)

Route/Road I-95 Category ROADSIDE

Scope HI-MAST LIGHT REPLACEMENT WITH LED

LIGHTING AT EXITS 2, 3 AND 4 INTERCHANGES OF

Total

I-95

Phase	Year	Funding	Program
Preliminary Engineering	2022	23,249	TRR *
Construction	2022	813,724	TRR *

Total \$836,973 Previous Funding \$894

Strategy TIER 1

Current TYP Funding \$836,973
Future Funding Required \$0

Total Project Cost \$837,867



8/12/2019

HANCOCK (41695)

Route/Road LONGVIEW ROAD OVER MOOSE BROOK

Category BRIDGES

Scope BRIDGE REPLACEMENT-LONGVIEW ROAD OVER

MOOSE BROOK-BR. #116/108

Total

Strategy TIER 3

Phase	Year	Funding	Program
Preliminary Engineering	2027	160,728	SAB *
Right of Way	2027	5,740	SAB *
Construction	2027	487,927	SAB *
Construction	2028	487,927	SAB *

\$1,142,322

Previous Funding \$0
Current TYP Funding \$1,142,322
Future Funding Required \$0
Total Project Cost \$1,142,322

Comments None

HANOVER, NH - NORWICH, VT (42278)

Route/Road NH 10A Category BRIDGES

Scope BRIDGE PRESERVATION EFFORT ON THE BRIDGE

Total

Strategy TIER 2

CARRYING NH 10A OVER CONN RIVER (LEDYARD BRIDGE)

Phase	Year	Funding	Program
Construction	2023	1,566,660	Bridg-HIB-Main-Pres
Construction	2023	639,874	NON-PAR (Vermont)

\$2,206,534

Previous Funding \$224,800
Current TYP Funding \$2,206,534
Future Funding Required \$0
Total Project Cost \$2,431,334



8/12/2019

HARRISVILLE (16114)

Route/Road SOUTH ROAD

Category NONE CHOSEN

Scope BRIDGE REPLACEMENT-SOUTH RD OVER

MINNEWAWA BROOK-BR. #061/060

Strategy NONE CHOSEN

Phase	Year	Funding	Program	
Preliminary Engineering	2027	135,884	SAB *	
Right of Way	2027	1,213	SAB *	
Construction	2027	303,314	SAB *	
Construction	2028	311,806	SAB *	

\$752,218

Previous Funding \$0
Current TYP Funding \$752,218
Future Funding Required \$0
Total Project Cost \$752,218

Comments None

HARRISVILLE (42575)

Route/Road CHESHAM ROAD

Category RED LIST BRIDGES

Strategy TIER 4

Scope ADDRESS RED LIST BRIDGE (056/058) CARRYING

CHESHAM ROAD OVER MINNEWAWA BROOK IN

Total

Total

TOWN OF HARRISVILLE

Phase	Year	Funding	Program
Preliminary Engineering	2024	368,542	Bridg-T3-4-Rehab-Rcn
Preliminary Engineering	2027	400,374	Bridg-T3-4-Rehab-Rcn
Construction	2029	4,231,087	Bridg-T3-4-Rehab-Rcn

\$5,000,003 Previous Funding \$0

Current TYP Funding \$5,000,003

Future Funding Required \$0

Total Project Cost \$5,000,003



8/12/2019

HAVERHILL (41409)

Route/Road DEAN MEMORIAL AIRPORT

Category AIRPORT

Scope PRESERVATION, MODERNIZATION, AND/OR EXPANSION OF AIRPORT FACILITIES; PLANNING

Strategy ALL TIERS

STUDIES.

Phase	Year	Funding	Program
Other	2021	228,444	Airport Improvement
Other	2022	528,392	Airport Improvement
Other	2023	173,820	Airport Improvement
Other	2024	106,716	Airport Improvement
Other	2025	637,813	Airport Improvement
Other	2026	415,433	Airport Improvement
Other	2027	218,386	Airport Improvement
Other	2028	2,743,896	Airport Improvement
Other	2029	71,231	Airport Improvement
Other	2030	85,673	Airport Improvement

\$5,209,804

Previous Funding \$0
Current TYP Funding \$5,209,804
Future Funding Required \$0
Total Project Cost \$5,209,804

Comments None

HENNIKER - HOPKINTON (40633)

Route/Road US 202, NH 9, NH 127

Category INDIVIDUAL PROJECTS

Scope INTERSECTION IMPROVEMENTS AT US 202, NH 9
AND NH 127

Total

Total

Strategy TIER 2

Preliminary Engineering	2023	119,501	None-Highway
Right of Way	2023	119,501	None-Highway
Construction	2026	1,947,344	None-Highway

\$2,186,346

Previous Funding \$275,000
Current TYP Funding \$2,186,346
Future Funding Required \$0

Total Project Cost \$2,461,346



8/12/2019

HILL (41661)

Route/Road BUNKER HILL ROAD OVER NEEDLE SHOP BROOK

Category RED LIST BRIDGES

Strategy TIER 4

Scope BRIDGE REHABILITATION-BUNKER HILL ROAD

OVER NEEDLE SHOP BROOK

BR. #140/099

311. 11 10/000	D11. // 110/			
Year Funding	Phase	Program		
2021 215,880	Construction	SAB *		
Total \$215,880		Previous Funding	\$299,900	
		Current TYP Funding	\$215,880	
		Future Funding Required	\$0	
		Total Project Cost	\$515,780	

Comments None

HILLSBOROUGH (41368)

Route/Road WEST MAIN STREET / NH RTE 149

Category MANDATED FEDERAL

Strategy TIER 3

Scope CONSTRUCT APPROXIMATLY 4,600 FEET OF

SIDEWALK ALONG ROUTE 149 FROM EDGEBROOK

ROAD TO 77 W. MAIN.

Phase Year **Funding Program** Construction 2022 611,501 TA* **Total** \$611,501 **Previous Funding** \$84,813

> **Current TYP Funding** \$611,501 **Future Funding Required Total Project Cost** \$696,314

Comments None

HINSDALE, NH - BRATTLEBORO, VT (12210C)

Route/Road NH 119 Category BRIDGES

Scope RECONSTRUCTION OF THE NEW BRIDGE OVER

THE CONNECTICUT RIVER

Strategy TIER 2

Phase	Year	Funding	Program	
Construction	2021	14,839,488	Bridg-HIB-Rehab-Rcn	
	Total	\$14,839,488	Previous Funding	\$31,037,945
			Current TYP Funding	\$14,839,488
			Future Funding Required	\$0

Total Project Cost \$45,877,433

Comments None



8/12/2019

HINSDALE, NH - BRATTLEBORO, VT (12210D)

Route/Road NH ROUTE 119

Category RED LIST BRIDGES

Scope BRIDGE REHAB OF BRIDGES CARRYING NH ROUTE 119 OVER CONN RIVER BETWEEN HINSDALE AND

Total

Total

Strategy TIER 3

BRATTLEBORO

Year	Funding	Program
2023	3,967,438	Bridg-T3-4-Rehab-Rcn
2023	738,734	NON-PAR (Vermont)
2024	4,078,526	Bridg-T3-4-Rehab-Rcn
2024	759,419	NON-PAR (Vermont)
	2023 2023 2024	2023 3,967,438 2023 738,734 2024 4,078,526

\$9,544,117

Previous Funding \$216,600
Current TYP Funding \$9,544,117
Future Funding Required \$0
Total Project Cost \$9,760,717

Comments None

HINSDALE, NH-BRATTLEBORO, VT (42711)

Route/Road NH ROUTE 119

Category DEBT SERVICE

Scope DEBT SERVICE PROJECT FOR HINSDALE, NH-BRATTLEBORO, VT 12210D

Strategy TIER 2

Phase	Year	Funding	Program
Construction	2023	655,000	GARVEE-20
Construction	2024	1,310,000	GARVEE-20
Construction	2025	1,310,000	GARVEE-20
Construction	2026	1,310,000	GARVEE-20
Construction	2027	1,310,000	GARVEE-20
Construction	2028	1,310,000	GARVEE-20
Construction	2029	840,964	GARVEE-20

\$8,045,964

Previous Funding \$0
Current TYP Funding \$8,045,964
Future Funding Required \$0
Total Project Cost \$8,045,964



8/12/2019

HINSDALE (41365)

Route/Road BRATTLEBORO ROAD

Category MANDATED FEDERAL

Scope CONSTRUCT SIDEWALKS ALONG BRATTLEBORO

Strategy TIER 6

Strategy TIER 2

ROAD.

Phase	Year	Funding	Program	
Construction	2021	489,733	TA *	
	Total	\$489,733	Previous Funding	\$73,400
			Current TYP Funding	\$489,733
			Future Funding Required	\$0
			Total Project Cost	\$563,133

Comments None

HOOKSETT (29611)

Route/Road US 3 / NH 28 Category INDIVIDUAL PROJECTS

Scope RECONSTRUCTION AND WIDENING FROM NH 27 /

WHITEHALL RD / MARTIN'S FERRY RD TO W ALICE

AVE / ALICE AVE

Phase	Year	Funding	Program	
Preliminary Engineering	2021	59,461	None-Highway	
Right of Way	2021	208,111	None-Highway	
Right of Way	2022	2,445,007	None-Highway	
Construction	2024	5,872,583	None-Highway	
Construction	2025	6,036,621	None-Highway	

 Total
 \$14,621,783
 Previous Funding
 \$1,731,457

 Current TYP Funding
 \$14,621,783

 Future Funding Required
 \$0

Total Project Cost \$16,353,241



8/12/2019

HUDSON (41754)

Route/Road NH 3A Category MANDATED FEDERAL

Scope CONSTRUCTING A THIRD SOUTHBOUND RIGHT

TURN LANE ON LOWELL RD/NH 3A

Strategy TIER 2

Strategy TIER 2

Phase	Year	Funding	Program	
Construction	2021	1,285,000	CMAQ *	
	Total	\$1,285,000	Previous Funding	\$269,660
			Current TYP Funding	\$1,285,000
			Future Funding Required	\$0
			Total Project Cost	\$1,554,660

Comments None

HUDSON (42108)

Route/Road CIRCUMFERENTIAL HIGHWAY Category INDIVIDUAL PROJECTS

Scope PLAN, ENG & CONSTRUCT A ROADWAY BETWEEN

RTE 3A & RTE 111, SOUTHERN PORTION OF

Total

CIRCUMFERENTIAL HWY

Phase	Year	Funding	Program	
Preliminary Engineering	2021	1,028,000	NON-PAR (other)	
Preliminary Engineering	2022	1,056,784	NON-PAR (other)	

\$2,084,784

Previous Funding \$1,975,134

Current TYP Funding \$2,084,784

Future Funding Required \$49,836,942

Total Project Cost \$53,896,860

Comments None

JACKSON (40808)

Route/Road VALLEY CROSS ROAD OVER WILDCAT BROOK Category BRIDGES

Scope BRIDGE REHABILITATION-VALLEY CROSS RD OVER

Total

WILDCAT BROOK-BR. #153/066

Strategy TIER 5

Phase	Year	Funding	Program
Construction	2021	449,473	SAB *
Construction	2021	217,463	NON-PAR (other)

\$666,937

Previous Funding \$553,105
Current TYP Funding \$666,937
Future Funding Required \$0

Total Project Cost \$1,220,041



8/12/2019

JAFFREY (16307)

Route/Road US 202 Category INDIVIDUAL PROJECTS

Scope RECONFIGURE "DOG-LEG" INTERSECTION OF US

Strategy TIER 2

202, NH 124, AND NH 137

Phase	Year	Funding	Program	
Construction	2022	4,102,222	None-Highway	
Construction	2023	4,500,000	None-Highway	
	Total	\$8,602,222	Previous Funding	\$6,468,000

Current TYP Funding \$8,602,222 **Future Funding Required** \$0 **Total Project Cost**

\$15,070,222

Comments None

JAFFREY (41401)

Route/Road NUTTING ROAD OVER CONTOOCOOK RIVER Category BRIDGES

Scope BRIDGE REHABILITATION-NUTTING ROAD OVER CONTOOCOOK RIVER-BR. #159/094

Strategy TIER 5

Phase	Year	Funding	Program
Preliminary Engineering	2021	154,200	SAB *
Right of Way	2021	5,140	SAB *
Construction	2021	244,356	SAB *
Construction	2022	414,999	SAB *

Total \$818,695 **Previous Funding** \$0 **Current TYP Funding** \$818,695 **Future Funding Required** \$0

Total Project Cost \$818,695



8/12/2019

JAFFREY (42512)

Route/Road STRATTON RD PETERBOROUGH ST

Category ROADSIDE

Scope CONSTRUCT AND RECONSTRUCT SIDEWALKS,

CROSSWALKS AND BIKE LANES ON STRATTON RD.

Total

AND PETERBOROUGH ST.

Strategy TIER 6

Phase	Year	Funding	Program	
Preliminary Engineering	2021	32,810	TA *	
Right of Way	2021	18,761	TA *	
Construction	2025	778,904	TA *	

\$830,475

Previous Funding \$75,000
Current TYP Funding \$830,475
Future Funding Required \$0
Total Project Cost \$905,475

Comments None

JEFFERSON - RANDOLPH (13602C)

Route/Road US 2 Category INDIVIDUAL PROJECTS

Scope IMPROVEMENTS FROM NH 115 TO

JEFFERSON/RANDOLPH TOWNLINE.

Strategy TIER 2

Phase	Year	Funding	Program
Preliminary Engineering	2021	520,015	Other Fed Aid
Right of Way	2021	288,898	Other Fed Aid
Right of Way	2022	296,987	Other Fed Aid
Construction	2023	7,327,248	Other Fed Aid

 Total
 \$8,433,148
 Previous Funding
 \$588,500

 Current TYP Funding
 \$8,433,148

 Future Funding Required
 \$0

 Total Project Cost
 \$9,021,648



8/12/2019

KEENE - SWANZEY (40100)

Route/Road NH 9/10/12/101

Category INDIVIDUAL PROJECTS

Scope CONSTRUCTION OF FLOODPLAIN AND WETLAND

MITIGATION FOR THE KEENE-SWANZEY SERIES OF

Total

PROJECTS

Strategy ALL TIERS

Phase	Year	Funding	Program
Preliminary Engineering	2021	56,540	Other Fed Aid
Construction	2021	1,311,593	Other Fed Aid

Previous Funding \$550,000 \$1,368,133 **Current TYP Funding** \$1,368,133 **Future Funding Required** \$0 **Total Project Cost** \$1,918,133

Comments None

KEENE (40568)

Route/Road DILLANT-HOPKINS AIRPORT

Category AIRPORT

Strategy ALL TIERS

Scope PRESERVATION, MODERNIZATION, AND/OR EXPANSION OF AIRPORT FACILITIES; PLANNING

Total

STUDIES.

Phase	Year	Funding	Program
Other	2021	4,112,000	Airport Improvement
Other	2023	2,655,580	Airport Improvement
Other	2024	974,091	Airport Improvement
Other	2025	1,730,513	Airport Improvement
Other	2026	457,134	Airport Improvement
Other	2027	2,052,557	Airport Improvement
Other	2028	1,186,527	Airport Improvement
Other	2029	213,692	Airport Improvement
Other	2030	219,675	Airport Improvement

\$13,601,768

\$0 **Previous Funding Current TYP Funding** \$13,601,768 **Future Funding Required** \$0 **Total Project Cost** \$13,601,768



8/12/2019

KEENE (40653)

Route/Road GEORGE STREET OVER BEAVER BROOK

Category BRIDGES

Scope BRIDGE REPLACEMENT-GEORGE STREET OVER

Strategy TIER 5

BEAVER BROOK-BR. #142/072

Phase	Year	Funding	Program
Preliminary Engineering	2023	121,530	SAB *
Right of Way	2023	5,284	SAB *
Construction	2023	301,183	SAB *
Construction	2024	301,183	SAB *

\$729,181

Previous Funding \$0
Current TYP Funding \$729,181
Future Funding Required \$0

Total Project Cost \$729,181

Comments None

KEENE (40666)

Route/Road NH 10 (WINCHESTER STREET)

Category INDIVIDUAL PROJECTS

Strategy TIER 5

Scope RECONSTRUCT WINCHESTER ST FROM NH 101 TO

SWANZEY TOWN LINE INCLUDE ASH SWAMP BRK

Total

Total

BRIDGE REPLACEMENT

Phase	Year	Funding	Program
Preliminary Engineering	2021	436,846	None-Other
Preliminary Engineering	2021	185,040	MOBRR *
Preliminary Engineering	2021	164,457	None-Highway
Right of Way	2022	161,040	None-Highway
Right of Way	2022	52,839	MOBRR *
Right of Way	2023	361,083	None-Highway
Construction	2025	2,900,200	None-Highway
Construction	2025	958,632	MOBRR *
Construction	2026	2,024,899	None-Highway

\$7,245,038

Previous Funding \$148,698
Current TYP Funding \$7,245,038
Future Funding Required \$0
Total Project Cost \$7,393,736



8/12/2019

KEENE (41590)

Route/Road SWANZEY FACTORY RD/NH 101

Category INDIVIDUAL PROJECTS

Scope RECONSTRUCTION OF NH 101 FROM SWANZEY FACTORY RD TO MARLBOROUGH TOWNLINE

Strategy TIER 2

Phase	Year	Funding	Program
Preliminary Engineering	2022	232,492	None-Highway
Preliminary Engineering	2024	184,271	None-Highway
Right of Way	2024	165,414	None-Highway
Construction	2027	3,078,875	Other Fed Aid
Construction	2029	2,103,003	Other Fed Aid

\$5,764,055

 Previous Funding
 \$0

 Current TYP Funding
 \$5,764,055

 Future Funding Required
 \$0

 Total Project Cost
 \$5,764,055

Comments None

KEENE (42515)

Route/Road MARLBORO ST CHESHIRE RAIL TRAIL

Category ROADSIDE

 $\textbf{Scope} \quad \text{IMPROVE. MARLBORO ST. AND CONSTRUCT TRAIL}$

Strategy TIER 6

TO CHESHIRE RAIL TRAIL

Phase Year Funding Program

Total

			g	
Construction	2026	705,765	TA *	
	Total	\$705,765	Previous Funding	\$0
			Current TYP Funding	\$705,765
			Future Funding Required	\$0
			Total Project Cost	\$705,765



8/12/2019

KENSINGTON (42610)

Route/Road NH107/NH150 Category INDIVIDUAL PROJECTS

Scope INTERSECTION RE-ALIGNMENT AND UPGRADES

Total

Total

Strategy TIER 3

Phase	Year	Funding	Program	
Preliminary Engineering	2025	378,861	None-Other	
Right of Way	2028	205,792	None-Other	
Construction	2030	1,884,808	None-Other	

\$2,469,461

Previous Funding \$0
Current TYP Funding \$2,469,461
Future Funding Required \$0
Total Project Cost \$2,469,461

Comments None

LACONIA (24181)

Route/Road CENTENARY AVENUE

Category RED LIST BRIDGES

Scope BRIDGE REMOVAL, CARRYING CENTENARY
AVENUE OVER NH RR, BR. NO. 126/163, RED LIST

Strategy TIER 4

Phase	Year	Funding	Program
Preliminary Engineering	2023	89,626	Bridg-T3-4-Rehab-Rcn
Construction	2025	378,861	Bridg-T3-4-Rehab-Rcn

\$468.487

Previous Funding \$0
Current TYP Funding \$468,487
Future Funding Required \$0

Total Project Cost \$468,487



8/12/2019

LACONIA (26706)

Route/Road ACADEMY STREET OVER DURKEE BROOK

Category RED LIST BRIDGES

Scope BRIDGE REPLACEMENT-ACADEMY ST OVER

DURKEE BROOK-BR. #121/037

Strategy TIER 5

Phase	Year	Funding	Program
Preliminary Engineering	2022	179,653	SAB *
Right of Way	2022	10,568	SAB *
Construction	2022	200,155	SAB *
Construction	2023	346,988	SAB *

\$737,364

Previous Funding \$0
Current TYP Funding \$737,364
Future Funding Required \$0
Total Project Cost \$737,364

Comments None

LACONIA (40656)

Route/Road COURT STREET OVER DURKEE BROOK

Category BRIDGES

Scope BRIDGE REPLACEMENT-COURT STREET OVER

Total

DURKEE BROOK-BR. #113/036

Strategy TIER 5

Phase	Year	Funding	Program	
Right of Way	2022	42,271	SAB *	
Construction	2021	1,147,325	SAB *	
	Total	\$1,189,596	Previous Funding	\$1,274,208

Current TYP Funding \$1,189,596
Future Funding Required \$0

Total Project Cost \$2,463,804



8/12/2019

LACONIA (41469)

Route/Road US 3 AND NH 11

Category BRIDGES

Scope ADDRESS BRIDGE CARRYING US 3 AND NH 11 OVER MILE HILL ROAD IN THE CITY OF LACONIA Strategy TIER 2

(121/028)

Phase	Year	Funding	Program
Preliminary Engineering	2023	358,503	Bridg-T1-2-Rehab-Rcn
Preliminary Engineering	2026	259,646	Bridg-T1-2-Rehab-Rcn
Right of Way	2026	64,911	Bridg-T1-2-Rehab-Rcn
Construction	2027	3,336,449	Bridg-T1-2-Rehab-Rcn

Total \$4,019,510 **Previous Funding** \$0 **Current TYP Funding** \$4,019,510 **Future Funding Required** \$0 **Total Project Cost** \$4,019,510

Comments None

LANCASTER, NH - GUILDHALL, VT (16155)

Route/Road US 2 Category RED LIST BRIDGES

Scope BRIDGE REPLACEMENT, US 2 OVER CONNECTICUT

Strategy TIER 2

RIVER (ROGER'S RANGER'S BRIDGE BR #111/129)

Phase	Year	Funding	Program	
Construction	2021	2,697,428	NON-PAR (Vermont)	
	Total	\$2,697,428	Previous Funding	\$10,428,645
			Current TYP Funding	\$2,697,428
			Future Funding Required	\$0
			Total Project Cost	\$13,126,073



8/12/2019

LANCASTER (22192)

Route/Road MOUNT ORNE ROAD

Category NONE CHOSEN

Scope MOUNT ORNE ROAD OVER CONNECTICUT RIVER;

Strategy NONE CHOSEN

MOUNT ORNE COVERED BRIDGE #039/105

Phase	Year	Funding	Program	
Preliminary Engineering	2026	29,505	SAB *	
Construction	2026	206,536	SAB *	
Construction	2027	212,319	SAB *	

\$448,361

Previous Funding \$0 **Current TYP Funding** \$448,361 **Future Funding Required** \$0

Total Project Cost \$448,361

Comments None

LEBANON, NH - HARTFORD, VT (16148)

Route/Road I-89 NB & SB

Category RED LIST BRIDGES

Strategy TIER 1

Scope SUPERSTRUCTURE REPLACE & WIDENING, I-89 NB

& SB OVER CONNECTICUT RIVER (BR NO 044/103 &

Total

Total

044/104)

Phase	Year	Funding	Program
Construction	2021	4,184,196	NON-PAR (Vermont)
Construction	2022	1,350,000	TIFIA
Construction	2023	1,350,000	TIFIA

\$6,884,196

Previous Funding \$36,042,008 **Current TYP Funding** \$6,884,196 **Future Funding Required** \$0

> **Total Project Cost** \$42,926,204



8/12/2019

LEBANON (13558A)

Route/Road NH 12A

Category RED LIST BRIDGES

Scope NH 12A BRIDGE REPLACEMENT OVER B&M RR

BRIDGE# 062/117 (MOBRR-221)

Strategy TIER 5

Phase	Year	Funding	Program	
Construction	2021	3,084,000	MOBRR *	
	Total	\$3,084,000	Previous Funding	\$4,715,000
			Current TYP Funding	\$3,084,000
			Future Funding Required	\$0
			Total Project Cost	\$7,799,000

Comments None

LEBANON (24221)

Route/Road TRUES BROOK RD OVER BLOODS BROOK

Category RED LIST BRIDGES

Scope BRIDGE REPLACEMENT-TRUES BROOK RD OVER

BLOODS BROOK-BR. #066/059

Strategy TIER 5

Phase	Year	Funding	Program
Preliminary Engineering	2022	195,505	SAB *
Right of Way	2022	15,852	SAB *
Construction	2022	1,278,709	SAB *
Construction	2023	1,400,000	SAB *

Total \$2,890,066 Previous Funding \$0

Current TYP Funding \$2,890,066

Future Funding Required \$0

Total Project Cost \$2,890,066



8/12/2019

LEBANON (24222)

Route/Road NH 120 OVER NHRR (ABD)

Category RED LIST BRIDGES

Scope BRIDGE REPLACEMENT NH 120 OVER NHRR (ABD)

Total

Total

Strategy TIER 5

-BR. #121/117

Phase	Year	Funding	Program
Preliminary Engineering	2024	108,637	SAB *
Right of Way	2024	5,432	SAB *
Construction	2024	552,204	SAB *
Construction	2025	552,204	SAB *

\$1,218,477

Previous Funding \$0 **Current TYP Funding** \$1,218,477 **Future Funding Required** \$0 **Total Project Cost** \$1,218,477

Comments None

LEBANON (29612)

Route/Road 189 Category INDIVIDUAL PROJECTS

Scope EXIT 18 / NH 120 IMPROVEMENTS

Strategy TIER 2

Phase	Year	Funding	Program
Preliminary Engineering	2021	565,400	None-Highway
Preliminary Engineering	2022	290,616	None-Highway
Right of Way	2021	921,635	None-Highway
Construction	2023	3,071,001	None-Highway

\$4,848,652

Previous Funding \$1,457,500 **Current TYP Funding** \$4,848,652 **Future Funding Required** \$0 **Total Project Cost** \$6,306,152



8/12/2019

LEBANON (40564)

Route/Road LEBANON MUNICIPAL AIRPORT

Category AIRPORT

Scope PRESERVATION, MODERNIZATION, AND/OR EXPANSION OF AIRPORT FACILITIES; PLANNING

Strategy ALL TIERS

STUDIES.

Phase	Year	Funding	Program
Other	2021	1,657,364	Airport Improvement
Other	2022	1,467,756	Airport Improvement
Other	2023	905,311	Airport Improvement
Other	2024	9,927,044	Airport Improvement
Other	2025	10,205,001	Airport Improvement
Other	2026	1,311,343	Airport Improvement
Other	2027	1,348,060	Airport Improvement
Other	2028	1,385,806	Airport Improvement
Other	2029	1,424,608	Airport Improvement
Other	2030	1,464,497	Airport Improvement

\$31,096,790

\$0	Previous Funding
\$31,096,790	Current TYP Funding
\$0	Future Funding Required
\$31,096,790	Total Project Cost

Comments None

LEBANON (40794)

Route/Road US 4 (MECHANIC ST)

Category INDIVIDUAL PROJECTS

Scope RECONSTRUCT MECHANIC ST / HIGH ST / MASCOMA ST INTERSECTION

Total

Strategy TIER 2

Total Project Cost

Phase	Year	Funding	Program	
Construction	2022	2,640,000	Other Fed Aid	
	Total	\$2,640,000	Previous Funding	\$413,580
			Current TYP Funding	\$2,640,000
			Future Funding Required	\$0

Comments None

\$3,053,580



8/12/2019

LEBANON (41366)

Route/Road LAHAYE DRIVE

Category MANDATED FEDERAL

Scope CONSTRUCT BICYCLE AND PEDESTRIAN

IMPROVEMENTS ALONG LAHAYE DR FROM NH RTE

120 TO MOUNT SUPPORT RD

Strategy TIER 5

Phase	Year	Funding	Program	
Construction	2023	738,734	TA *	
	Total	\$738,734	Previous Funding	\$83,106
			Current TYP Funding	\$738,734
			Future Funding Required	\$0
			Total Project Cost	\$821,840

Comments None

LEBANON (42604)

Route/Road US4/MECHANIC ST/SLAYTON HILL RD

Category ROADSIDE

Scope INTERSECTION IMPROVEMENT

Strategy TIER 5

Phase	Year	Funding	Program	
Preliminary Engineering	2025	344,419	None-Other	
Right of Way	2027	242,651	None-Other	
Construction	2029	4,125,661	None-Other	
	Total	\$4,712,731	Previous Funding	

Previous Funding \$0
Current TYP Funding \$4,712,731
Future Funding Required \$0
Total Project Cost \$4,712,731



8/12/2019

LEE (41322)

Route/Road NH ROUTE 125

Category RED LIST BRIDGES

Scope BRIDGE REPLACEMENT OF CULVERT CARRYING NH 125 OVER LITTLE RIVER BR NO 073/084

Total

Strategy TIER 4

Phase	Year	Funding	Program
Preliminary Engineering	2021	226,160	Bridg-T1-2-Rehab-Rcn
Right of Way	2022	17,437	Bridg-T1-2-Rehab-Rcn
Construction	2022	1,743,694	Bridg-T1-2-Rehab-Rcn

\$1,987,291

\$220,000	Previous Funding
\$1,987,291	Current TYP Funding
\$0	Future Funding Required
\$2,207,291	Total Project Cost

Comments None

LITTLETON, NH - WATERFORD, VT (27711)

Route/Road NH ROUTE 18

Category RED LIST BRIDGES

Scope DECK REPLACEMENT AND PAINTING OF RED LIST BRIDGE CARRYING NH 18 OVER CONNECTICUT

Total

Strategy TIER 3

RIVER (109/134)

Phase	Year	Funding	Program
Preliminary Engineering	2021	113,080	Bridg-T3-4-Rehab-Rcn
Preliminary Engineering	2021	54,278	NON-PAR (Vermont)
Preliminary Engineering	2022	116,246	Bridg-T3-4-Rehab-Rcn
Preliminary Engineering	2022	55,798	NON-PAR (Vermont)
Preliminary Engineering	2023	136,709	Bridg-T3-4-Rehab-Rcn
Preliminary Engineering	2023	57,361	NON-PAR (Vermont)
Construction	2025	3,367,650	Bridg-T3-4-Rehab-Rcn
Construction	2025	1,530,750	NON-PAR (Vermont)

\$5,431,873

Previous Funding \$327,200
Current TYP Funding \$5,431,873
Future Funding Required \$0

Total Project Cost \$5,759,073



8/12/2019

LITTLETON (41362)

Route/Road COTTAGE STREET, MILL STREET, SOUTH STREET,

MEADOW STREET

Scope CONST SIDEWALKS ALONG COTTAGE ST, MILL ST,

SOUTH ST, MEADOW ST, MT. EUSTIS RD,

BRONSON ST

Category MANDATED FEDERAL

Strategy TIER 6

Phase	Year	Funding	Program	
Construction	2022	887,699	TA *	
	Total	\$887,699	Previous Funding	\$167,754
			Current TYP Funding	\$887,699
			Future Funding Required	\$0
			Total Project Cost	\$1,055,453

Comments None

LONDONDERRY (41593)

Route/Road NH28/NH128 Category INDIVIDUAL PROJECTS

Scope SAFETY & OPERATIONAL IMPROVEMENTS AT THE

Total

INTERSECTION OF NH 28/NH 128

Strategy TIER 2

Phase	Year	Funding	Program
Preliminary Engineering	2023	179,252	None-Highway
Preliminary Engineering	2026	194,734	None-Highway
Right of Way	2026	66,599	None-Highway
Construction	2028	1,266,239	None-Highway

\$1,706,825 Previous Funding \$0

Current TYP Funding \$1,706,825

Future Funding Required \$0

Total Project Cost \$1,706,825



8/12/2019

LONDONDERRY (41715)

Route/Road NH 28/STONEHENGE ROAD

Category INDIVIDUAL PROJECTS

Strategy TIER 2

Scope OPERATIONAL AND CAPACITY IMPROVEMENTS AT

THE INTERSECTION OF NH 28 & STONEHENGE

Total

ROAD

PhaseYearFundingProgramConstruction2021682,594NON-PAR (other)Construction2021682,594None-Highway

\$1,365,188

 Previous Funding
 \$310,000

 Current TYP Funding
 \$1,365,188

 Future Funding Required
 \$0

 Total Project Cost
 \$1,675,188

Comments Town to provide 50% match.

LONDONDERRY (42508)

Route/Road HARVEY RD. WEBSTER RD. GRENIER FIELD RD.

Category INDIVIDUAL PROJECTS

Strategy TIER 6

Scope CONSTRUCT A 1 MILE MULTI-USE PATH ALONG

THE SIDE OF HARVEY RD. WEBSTER RD, AND

GRENIER FIELD RD.

Phase	Year	Funding	Program
Preliminary Engineering	2021	41,120	TA *
Right of Way	2021	30,840	TA *
Construction	2025	981,594	TA *
Construction	2025	229,613	NON-PAR (other)

Total \$1,283,166

Previous Funding \$75,000
Current TYP Funding \$1,283,166
Future Funding Required \$0

Total Project Cost

Comments None

\$1,358,166



8/12/2019

LOUDON - CANTERBURY (29613A)

Route/Road NH RTE 106

Category INDIVIDUAL PROJECTS

Scope NH RTE 106 ROADWAY WIDENING (2ND SEGMENT OF PHASE 1) FROM SOUCOOK RD, LOUDON TO

Strategy TIER 2

AMES RD, CANTERBURY

,0	.D, 0/ 11 () E () D O () ()			
Phase	Year	Funding	Program	
Construction	2021	5,088,600	None-Highway	
	Total	\$5,088,600	Previous Funding	\$3,124,000
			Current TYP Funding	\$5,088,600
			Future Funding Required	\$0
			Total Project Cost	\$8,212,600

Comments None

LOUDON (40632)

Route/Road NH 106 AND SOUTH VILLAGE ROAD Category INDIVIDUAL PROJECTS

Scope INTERSECTION IMPROVEMENTS

Strategy TIER 2

Phase	Year	Funding	Program	
Preliminary Engineering	2022	87,185	None-Highway	
Right of Way	2022	59,605	None-Highway	
Construction	2025	1,894,303	None-Highway	
	Total	\$2,041,093	Previous Funding	\$192,500

Current TYP Funding \$2,041,093
Future Funding Required \$0

Total Project Cost \$2,233,593



8/12/2019

LYNDEBOROUGH (41435)

Phase

Route/Road NHRR Category RED LIST BRIDGES

Scope ADDRESS RED LIST BRIDGE CARRYING NHRR
OVER GLASS FACTORY ROAD IN THE TOWN OF

OVER GLASS FACTORY ROAD IN THE TOWN OF

Total

LYNDEBOROUGH (108/070) Year Program
Bridg-T3-4-Rehab-Rcn

Preliminary Engineering2026129,823Bridg-T3-4-Rehab-RcnPreliminary Engineering2027133,458Bridg-T3-4-Rehab-RcnConstruction20281,371,948Bridg-T3-4-Rehab-Rcn

\$1,635,229

Funding

Previous Funding \$0
Current TYP Funding \$1,635,229
Future Funding Required \$0
Total Project Cost \$1,635,229

Comments None

MADBURY (24226)

Route/Road NUTE ROAD OVER BELLAMY RIVER

Category BRIDGES

Strategy TIER 6

Scope BRIDGE REPLACEMENT-NUTE RD OVER BELLAMY

Total

RIVER-BR. #056/072

Strategy TIER 5

Phase	Year	Funding	Program
Preliminary Engineering	2021	126,444	SAB *
Right of Way	2021	5,140	SAB *
Construction	2021	344,380	SAB *
Construction	2022	424,827	SAB *

\$900,792

Previous Funding \$0
Current TYP Funding \$900,792
Future Funding Required \$0

Total Project Cost \$900,792



8/12/2019

MADBURY (41462)

Route/Road FRESHET ROAD OVER JOHNSON CREEK

Category RED LIST BRIDGES

Scope BRIDGE REPLACEMENT-FEDSHET ROAD OVER

JOHNSON CREEK-BR. #160/086

Strategy TIER 5

Phase	Year	Funding	Program
Preliminary Engineering	2026	111,680	SAB *
Right of Way	2026	11,168	SAB *
Construction	2026	273,614	SAB *
Construction	2027	273,614	SAB *

Total \$670,076 Previous Funding \$0

Current TYP Funding \$670,076

Future Funding Required \$0

Total Project Cost \$670,076

Comments None

MADBURY (41596)

Route/Road MADBURY RD Category INDIVIDUAL PROJECTS

Scope PLANNING STUDY TO IDENTIFY POTENTIAL

INTERSECTION SAFETY IMPROVEMENTS TO THE

Total

NH 155/MADBURY ROAD/TO

PhaseYearFundingProgramPreliminary Engineering2028685,974None-Highway

\$685,974 Previous Funding \$0

Current TYP Funding \$685,974

Strategy TIER 3

Future Funding Required \$0

Total Project Cost \$685,974



8/12/2019

MADISON - CONWAY (11339J)

Route/Road NH 16

Category INDIVIDUAL PROJECTS

Scope CONWAY BYPASS SOUTHERN SEGMENT,

EARTHWORK ONLY PROJECT

Strategy TIER 2

Phase	Year	Funding	Program	
Construction	2030	1	None-Highway	
	Total	\$1	Previous Funding	\$0
			Current TYP Funding	\$1
			Future Funding Required	\$34,018,655
			Total Project Cost	\$34,018,656

Comments None

MADISON - CONWAY (11339T)

Route/Road CONWAY BYPASS

Category INDIVIDUAL PROJECTS

Strategy TIER 2

Scope CONWAY BYPASS, SOUTHERN SEGMENT

CONSTRUCT BRIDGE OVER PEQUAWKET BROOK

Phase	Year	Funding	Program	
Construction	2030	1	None-Highway	
	Total	\$1	Previous Funding	\$0

Current TYP Funding \$1 **Future Funding Required** \$21,492,649 **Total Project Cost** \$21,492,650

Comments None

MADISON - CONWAY (11339U)

Route/Road CONWAY BYPASS- NH 16

Category INDIVIDUAL PROJECTS

Scope CONWAY BYPASS, SOUTHERN SEGMENT FINAL

CONSTRUCTION

Strategy TIER 2

Phase	Year	Funding	Program	
Construction	2030	1	None-Highway	
	Total	\$1	Previous Funding	\$0
			Current TYP Funding	\$1
			Future Funding Required	\$41,400,357
			Total Project Cost	\$41,400,358



8/12/2019

MANCHESTER - HOOKSETT (41475)

Route/Road I-93 SB Category BRIDGES

Scope ADDRESS PRESERVATION NEEDS ON 5 BRIDGES

IN HOOKSETT & MANCHESTER ON AND OVER I-93

SB.

Phase Year **Funding Program** Construction 2021 3,109,700 Bridg-T1-2-Main-Pres Construction 2021 Bridg-HIB-Main-Pres 2,713,920 2022 Construction Bridg-HIB-Main-Pres 2,731,787

 Total
 \$8,555,407
 Previous Funding
 \$660,000

 Current TYP Funding
 \$8,555,407

 Future Funding Required
 \$0

 Total Project Cost
 \$9,215,407

Strategy TIER 1

Comments None

MANCHESTER (15401)

Route/Road GOFFS FALLS ROAD Category BRIDGES

Scope BRIDGE REPLACEMENT OVER B&M RR

BRG#188/092

Strategy TIER 5

Phase	Year	Funding	Program	
Construction	2021	835,250	SAB *	
	Total	\$835,250	Previous Funding	\$912,500
			Current TYP Funding	\$835,250
			Future Funding Required	\$0
			Total Project Cost	\$1,747,750



8/12/2019

MANCHESTER (15837)

Route/Road US 3 (ELM STREET)

Category BRIDGES

Scope BRIDGE REHABILITATION-US 3 (ELM ST) OVER

Strategy TIER 5

B&MRR-BR. #144/075

Phase	Year	Funding	Program
Preliminary Engineering	2028	94,416	SAB *
Right of Way	2028	29,506	SAB *
Construction	2028	410,123	SAB *
Construction	2029	410,122	SAB *

\$944,166

Previous Funding \$0
Current TYP Funding \$944,166
Future Funding Required \$0
Total Project Cost \$944,166

Comments None

MANCHESTER (16099)

Route/Road I-293 / FEE TPK

Category INDIVIDUAL PROJECTS

Scope PRELIMINARY ENGINEERING & ROW FOR

RECONSTRUCTION OF THE F.E. EVERETT

Total

TURNPIKE AT EXITS 6 AND 7

Strategy TIER 1

Phase	Year	Funding	Program	
Preliminary Engineering	2022	1,959,789	TPK *	
Preliminary Engineering	2023	1,375,196	TPK *	
Right of Way	2023	3,929,133	TPK *	
Right of Way	2024	6,105,002	TPK *	
	Total	\$13,369,120	Previous Funding	\$6,900,000

 Previous Funding
 \$6,900,000

 Current TYP Funding
 \$13,369,120

 Future Funding Required
 \$0

 Total Project Cost
 \$20,269,120



8/12/2019

MANCHESTER (16099A)

Route/Road RECONSTRUCT AND WIDENING OF EXIT 6

(AMOSKEAG)

Scope RECONSTRUCT AND WIDEN OF EXIT 6

(AMOSKEAG) IN MANCHESTER.

Category INDIVIDUAL PROJECTS

Strategy TIER 1

Phase	Year	Funding	Program
Construction	2025	8,587,581	TPK *
Construction	2026	29,684,537	TPK *
Construction	2027	29,756,904	TPK *
Construction	2028	29,829,446	TPK *

 Total
 \$97,858,468
 Previous Funding
 \$0

 Current TYP Funding
 \$97,858,468

 Future Funding Required
 \$0

 Total Project Cost
 \$97,858,468

Comments None

MANCHESTER (16099B)

Route/Road EXIT 7 FEE TURNPIKE

Category INDIVIDUAL PROJECTS

Scope RECONSTRUCT EXIT 7

Strategy TIER 1

Phase	Year	Funding	Program	
Construction	2024	15,555,124	TPK *	
Construction	2025	23,100,808	TPK *	
Construction	2026	11,578,562	TPK *	
	Total	\$50,234,494	Previous Funding	 \$0

Previous Funding \$0
Current TYP Funding \$50,234,494
Future Funding Required \$0
Total Project Cost \$50,234,494



8/12/2019

MANCHESTER (24206)

Route/Road SALMON STREET WB OVER RD, BMRR,

MARRIMACK RIVER AND RAMP

Scope BRIDGE REHAB-SALMON ST WB OVER RD, BMRR,

MERRIMACK RIVER, RAMP-BR. #106/072

Category BRIDGES

Strategy TIER 5

Phase	Year	Funding	Program
Preliminary Engineering	2028	100,511	SAB *
Right of Way	2028	5,584	SAB *
Construction	2028	240,111	SAB *
Construction	2029	240,110	SAB *

\$586,316

Previous Funding \$0
Current TYP Funding \$586,316
Future Funding Required \$0
Total Project Cost \$586,316

Comments None

MANCHESTER (24212)

Route/Road SAMON ST EB OVER RD, BMRR, MERRIMACK RIVER

AND RAMP

Category BRIDGES

Strategy TIER 5

Scope AMOSKEG EAST BND - SALMON ST OVER RD,RR,&

Total

RIVER (BRG#107/072) AND ADJACENT RAMP "E"

(BRG#107/071)

Phase	Year	Funding	Program
Preliminary Engineering	2026	223,358	SAB *
Right of Way	2026	11,168	SAB *
Construction	2026	580,732	SAB *
Construction	2027	580,733	SAB *

Total \$1,395,991 Previous Funding \$0

Current TYP Funding \$1,395,991

Future Funding Required \$0

Total Project Cost \$1,395,991



8/12/2019

MANCHESTER (28336)

Route/Road REHAB QUEEN CITY BRIDGE OVER I-293, BMRR &

MERRIMACK RIVER

Scope BRIDGE REHABILITATION-QUEEN CITY BR. OVER

I-293, BMRR & MERRIMACK RIVER-BR. #151/065

(MOBRR)

Category RED LIST BRIDGES

Strategy TIER 5

(-/			
Phase	Year	Funding	Program	
Construction	2021	4,577,838	SAB *	
	Total	\$4,577,838	Previous Funding	\$4,458,150
			Current TYP Funding	\$4,577,838

Future Funding Required \$0

Total Project Cost \$9,035,988

Comments None

MANCHESTER (40428)

Route/Road RAIL TRAIL

Total

Category MANDATED FEDERAL

Strategy TIER 6

Scope CONSTRUCT MULTI-USE PATH ALONG BAKER ST.

BROWN AVE, DUBISZ ST, AND SUNDIAL AVE.

(14-25TAP)

Phase Year **Funding Program** Construction 2023 738,984 TA*

> \$738,984 **Previous Funding** \$132,270 **Current TYP Funding** \$738,984 **Future Funding Required**

> > **Total Project Cost** \$871,254



8/12/2019

MANCHESTER (40563)

Route/Road MANCHESTER-BOSTON REGIONAL AIRPORT

Category AIRPORT

Scope PRESERVATION, MODERNIZATION, AND/OR EXPANSION OF AIRPORT FACILITIES; PLANNING Strategy ALL TIERS

STUDIES.

Phase	Year	Funding	Program
Other	2021	30,840,000	Airport Improvement
Other	2022	6,692,965	Airport Improvement
Other	2023	15,752,422	Airport Improvement
Other	2024	5,025,566	Airport Improvement
Other	2025	5,485,188	Airport Improvement
Other	2026	5,638,774	Airport Improvement
Other	2027	4,853,017	Airport Improvement
Other	2028	5,958,966	Airport Improvement
Other	2029	6,125,817	Airport Improvement
Other	2030	6,297,340	Airport Improvement

\$92,670,054

\$0	Previous Funding
\$92,670,054	Current TYP Funding
\$0	Future Funding Required
\$92 670 054	Total Project Cost

Comments None

MANCHESTER (41361)

Route/Road RAIL TRAIL

Category MANDATED FEDERAL

Strategy TIER 6

Scope CONST. RAIL TRAIL ALONG ABANDONED

RAILROAD BED FROM MAMMOTH ROAD TO LAKE

Total

SHORE AVENUE

Phase	Year	Funding	Program	
Construction	2021	904,863	TA *	
	Total	\$904,863	Previous Funding	\$199,000

Previous Funding \$199,000 **Current TYP Funding** \$904,863 **Future Funding Required** \$0

Total Project Cost

\$1,103,863



8/12/2019

MANCHESTER (41414)

Route/Road HUSE ROAD

Category RED LIST BRIDGES

Scope REHAB RED LIST BRIDGE CARRYING HUSE ROAD OVER I-293 AND NH ROUTE 101 (176/106)

Total

Strategy TIER 4

Phase	Year	Funding	Program
Preliminary Engineering	2021	169,620	Bridg-T3-4-Rehab-Rcn
Construction	2023	2,987,528	Bridg-T3-4-Rehab-Rcn

\$3,157,148

 Previous Funding
 \$165,000

 Current TYP Funding
 \$3,157,148

 Future Funding Required
 \$0

 Total Project Cost
 \$3,322,148

Comments None

MANCHESTER (41594)

Route/Road I-293 Category INDIVIDUAL PROJECTS

Scope OPERATIONAL IMPROVEMENTS AT THE I-293 EXIT 1 INTERCHANGE (SOUTH WILLOW ST.)

Strategy TIER 1

Phase	Year	Funding	Program
Preliminary Engineering	2024	184,271	None-Highway
Preliminary Engineering	2026	194,734	None-Highway
Right of Way	2026	66,567	None-Highway
Construction	2028	1,829,012	None-Highway

 Total
 \$2,274,584
 Previous Funding
 \$0

 Current TYP Funding
 \$2,274,584

 Future Funding Required
 \$0

 Total Project Cost
 \$2,274,584



8/12/2019

MANCHESTER (41747)

Route/Road GRANITE ST & SOUTH WILLOW ST

Category MANDATED FEDERAL

Scope IMPLEMENT AN ADAPTIVE SIGNAL CONTROL

SYSTEM ON GRANITE ST &UPGRADE SO. WILLOW

ST.SIGNAL PERFORMANCE

Strategy TIER 2

	Program	Funding	Year	Phase
	CMAQ *	1,259,300	2021	Construction
\$275,000	Previous Funding	\$1,259,300	Total	
\$1,259,300	Current TYP Funding			
\$0	Future Funding Required			
\$1,534,300	Total Project Cost			

Comments None

MANCHESTER (42509)

Route/Road PERIMETER RD. SOUTH WILLOW ST. HARVEY RD. Categ

Category ROADSIDE

Strategy TIER 5

Scope CONST. ADA COMPLIANT PEDESTRIAN BICYCLE

TRAIL ALONG PERIMETER RD., SOUTH WILLOW ST.

AND HARVEY RD.

Phase	Year	Funding	Program
Preliminary Engineering	2021	51,400	TA *
Right of Way	2021	25,700	TA *
Construction	2026	973,672	TA *

 Total
 \$1,050,772
 Previous Funding
 \$100,000

 Current TYP Funding
 \$1,050,772

 Future Funding Required
 \$0

 Total Project Cost
 \$1,150,772



8/12/2019

MARLOW (40088)

Route/Road NH 10, NH 123

Category BRIDGES

Scope ADDRESS BRIDGE CARRYING NH 10 & NH 123 OVER ASHUELOT RIVER (BR NO 116/091)

Strategy TIER 3

Phase	Year	Funding	Program
Preliminary Engineering	2021	152,658	Bridg-T3-4-Rehab-Rcn
Right of Way	2022	17,437	Bridg-T3-4-Rehab-Rcn
Construction	2025	1,073,439	Bridg-T3-4-Rehab-Rcn

\$1,243,533

Previous Funding \$0
Current TYP Funding \$1,243,533
Future Funding Required \$0
Total Project Cost \$1,243,533

Comments None

MEREDITH (41483)

Route/Road US ROUTE 3

Category BRIDGES

Strategy TIER 2

Scope ADDRESS BRIDGE CARRYING US ROUTE 3 OVER

MAPLE STREET AND NHRR IN THE TOWN OF

Total

MEREDITH (184/138)

Phase	Year	Funding Program	Funding Program
Preliminary Engineering	2021	113,080 Bridg-T1-2-Main-Pres	113,080 Bridg-T1-2-Main-Pres
Construction	2021	565,400 Bridg-T1-2-Main-Pres	565,400 Bridg-T1-2-Main-Pres

Total \$678,480 Previous Funding \$110,000

Current TYP Funding \$678,480

Future Funding Required \$0

Total Project Cost \$788,480



Ten Year Plan

8/12/2019

MERRIMACK (10136D)

Route/Road NH 101A Category INDIVIDUAL PROJECTS

Scope WIDEN 101A FROM BOSTON POST RD TO CONT.

BLVD & SAFETY IMPR. AT CRAFTSMAN LANE /

BOSTON POST RD

Phase Year **Funding Program** Construction 2021 Other Fed Aid 2,116,335 2022 Construction 2,712,039 Other Fed Aid

> Total \$4,828,374 **Previous Funding** \$1,815,000 **Current TYP Funding** \$4,828,374 **Future Funding Required**

Strategy TIER 2

\$0 Total Project Cost \$6,643,374

Comments None

MERRIMACK (15841)

Route/Road BEDFORD ROAD Category RED LIST BRIDGES

Scope BRIDGE REPLACEMENT-BEDFORD RD OVER

BABOOSIC BROOK-BR. #113/159

Strategy TIER 5

Phase	Year	Funding	Program	
Construction	2021	2,101,960	SAB *	
	Total	\$2,101,960	Previous Funding	\$2,237,079
			Current TYP Funding	\$2,101,960
			Future Funding Required	\$0
			Total Project Cost	\$4,339,039



8/12/2019

MERRIMACK (29174)

Route/Road US 3 OVER BABOOSIC BROOK

Category BRIDGES

Scope BRIDGE REPLACEMENT-US 3 OVER BABOOSIC BROOK-BR. # 118/135

Strategy TIER 5

Phase	Year	Funding	Program
Preliminary Engineering	2024	206,411	SAB *
Right of Way	2024	10,362	SAB *
Construction	2024	1,694,744	SAB *
Construction	2025	1,694,744	SAB *

\$3,606,260

Previous Funding \$0 **Current TYP Funding** \$3,606,260 **Future Funding Required** \$0 **Total Project Cost** \$3,606,260

Comments None

MERRIMACK (40300)

Route/Road PEDESTRIAN TRAIL FROM DW HIGHWAY TO

EXISTING TRAIL

Scope CONSTRUCT PEDESTRIAN TRAIL IN THE TOWN OF

Total

MERRIMACK FOR APPROXIMATLY 700LF.

(14-15TAP)

Category MANDATED FEDERAL

Strategy TIER 6

Phase	Year	Funding	Program	
Construction	2024	1,003,836	TA *	
	Total	\$1,003,836	Previous Funding	\$207,623
			Current TYP Funding	\$1,003,836
			Future Funding Required	\$0
			Total Project Cost	\$1,211,459



8/12/2019

MERRIMACK (41588)

Route/Road DW HIGHWAY

Category INDIVIDUAL PROJECTS

Scope SAFETY & CAPACITY IMPROVEMENTS TO THE

Total

Strategy TIER 5

US3/WIRE ROAD INTERSECTION

Phase	Year	Funding	Program
Preliminary Engineering	2027	93,421	None-Highway
Right of Way	2027	13,346	None-Highway
Construction	2027	1,007,608	None-Highway

\$1,114,374

Previous Funding \$0 **Current TYP Funding** \$1,114,374 **Future Funding Required Total Project Cost** \$1,114,374

Comments None

MILAN (40576)

Route/Road BERLIN REGIONAL AIRPORT

Category AIRPORT

Scope PRESERVATION, MODERNIZATION, AND/OR

Strategy ALL TIERS

EXPANSION OF AIRPORT FACILITIES; PLANNING STUDIES. V---

Phase	Year	Funding	Program
Other	2022	381,616	Airport Improvement
Other	2024	806,572	Airport Improvement
Other	2025	765,375	Airport Improvement
Other	2027	808,837	Airport Improvement
Other	2028	1,039,354	Airport Improvement
Other	2030	2,592,161	Airport Improvement

Total \$6,393,915 **Previous Funding** \$0 **Current TYP Funding** \$6,393,915 **Future Funding Required** \$0

> **Total Project Cost** \$6,393,915

Department of Transportation

2021 - 2030 Ten Year Plan

8/12/2019

MILFORD (14492)

Route/Road NH 101A & NH 13

Category INDIVIDUAL PROJECTS

Strategy TIER 2

Scope EARMARK PROJECT NH038 AND NH058.

PROJECT.

PROJECTS WILL BE CREATED FROM THIS PARENT

			5	
	Program	Funding	Year	Phase
	Ear-NH058	835,461	2021	Construction
\$629,522	Previous Funding	\$835,461	Total	
\$835,461	Current TYP Funding			
\$0	Future Funding Required			
\$1,464,983	Total Project Cost			

Comments None

MILFORD (41587)

Route/Road BRIDGE STREET Category INDIVIDUAL PROJECTS

Scope REHABILITATION OF THE SWING BRIDGE IN THE

TOWN OF MILFORD

Total

Strategy TIER 5

Preliminary Engineering 202	100.047	
r rollinary Engineering 202	122,847	None-Highway
Right of Way 202	6,314	None-Highway
Construction 202	5 757,721	None-Highway

\$886,883

Previous Funding \$60,500 **Current TYP Funding** \$886,883 **Future Funding Required** \$0 **Total Project Cost** \$947,383



8/12/2019

MOULTONBOROUGH (40639)

Route/Road NH 25 AND LAKE SHORE ROAD

Category INDIVIDUAL PROJECTS

Scope SAFETY IMPROVEMENTS FROM JUST WEST OF

LAKE SHORE DRIVE (W) TO JUST EAST OF LAKE

Total

SHORE DRIVE (E)

Strategy TIER 2

Phase	Year	Funding	Program
Preliminary Engineering	2022	174,369	None-Highway
Right of Way	2022	174,369	None-Highway
Construction	2025	1,894,303	None-Highway

 \$2,243,042
 Previous Funding
 \$220,000

 Current TYP Funding
 \$2,243,042

 Future Funding Required
 \$0

 Total Project Cost
 \$2,463,042

Comments None

MOULTONBOROUGH (41580)

Route/Road NH 25 / WHITTIER HIGHWAY

Category INDIVIDUAL PROJECTS

Scope COMPLETE STREETS IMPROVEMENTS TO

MOLTONBOROUGH CENTRAL VILLAGE.

Total

Strategy TIER 2

Phase	Year	Funding	Program
Preliminary Engineering	2023	179,252	None-Highway
Preliminary Engineering	2025	94,715	None-Highway
Right of Way	2025	12,629	None-Highway
Construction	2027	1,312,559	None-Highway

\$1,599,155 Previous Funding \$0

Current TYP Funding \$1,599,155

Future Funding Required \$0

Total Project Cost \$1,599,155



8/12/2019

MOULTONBOROUGH (41581)

Route/Road SHERIDAN RD AND NH 25

Category INDIVIDUAL PROJECTS

Scope INTERSECTION IMPROVEMENTS

Strategy TIER 2

Phase	Year	Funding	Program
Preliminary Engineering	2023	119,501	None-Highway
Preliminary Engineering	2025	63,143	None-Highway
Right of Way	2025	6,314	None-Highway
Construction	2027	563,860	None-Highway

\$752,819

Previous Funding \$0 **Current TYP Funding** \$752,819 **Future Funding Required** \$0 **Total Project Cost** \$752,819

Comments None

MOULTONBOROUGH (42602)

Route/Road NH25/REDDING LANE

Category INDIVIDUAL PROJECTS

Scope INTERSECTION IMPROVEMENTS

Total

Strategy TIER 2

Phase	Year	Funding	Program	
Preliminary Engineering	2025	126,287	None-Other	
Right of Way	2027	66,729	None-Other	
Construction	2029	564,145	None-Other	
	Total	\$757,161	Previous Funding	\$0

Current TYP Funding \$757,161 **Future Funding Required** \$0 **Total Project Cost** \$757,161



8/12/2019

NASHUA - MERRIMACK - BEDFORD (13761)

Route/Road F. E. EVERETT TURNPIKE

Category INDIVIDUAL PROJECTS

Scope F.E.E.TURNPIKE WIDENING OF 2-LANE SECTIONS FROM EXIT 8 (NASHUA) TO I-293 (BEDFORD).

Strategy TIER 1

Phase	Year	Funding	Program
Preliminary Engineering	2021	1,028,000	TPK *
Right of Way	2021	4,112,000	TPK *
Construction	2021	10,963,826	TPK *
Construction	2022	30,673,734	TPK *
Construction	2023	41,358,144	TPK *
Construction	2024	28,655,177	TPK *
Construction	2025	25,013,315	TPK *

\$141,804,196

Previous Funding \$14,800,000
Current TYP Funding \$141,804,196
Future Funding Required \$0

Total Project Cost \$156,604,196

Comments None

NASHUA (10136A)

Route/Road NH 101A

Category INDIVIDUAL PROJECTS

Scope WIDENING OF NH 101A FROM SOMERSET PKWY TO CELINA AVE

Total

Total

Strategy TIER 5

2022	1.172.226	OIL E LAST
	.,,220	Other Fed Aid
2022	2,148,045	Other Fed Aid
2023	5,010,277	Other Fed Aid
2025	596,661	NON-PAR (other)
2026	4,812,997	Other Fed Aid
2027	7,241,968	Other Fed Aid
	2023 2025 2026	2023 5,010,277 2025 596,661 2026 4,812,997

\$20,982,173

Previous Funding \$2,150,918
Current TYP Funding \$20,982,173
Future Funding Required \$0

Total Project Cost \$23,133,092



8/12/2019

NASHUA (40561)

Route/Road BOIRE FIELD Category AIRPORT

Scope PRESERVATION, MODERNIZATION, AND/OR

EXPANSION OF AIRPORT FACILITIES; PLANNING

Total

STUDIES.

Phase	Year	Funding	Program
Other	2021	616,800	Airport Improvement
Other	2022	6,668,307	Airport Improvement
Other	2023	1,339,861	Airport Improvement
Other	2025	4,592,250	Airport Improvement
Other	2026	393,402	Airport Improvement
Other	2027	424,639	Airport Improvement
Other	2028	6,236,127	Airport Improvement
Other	2029	1,851,990	Airport Improvement
Other	2030	5,638,316	Airport Improvement

\$27,761,692

\$0 **Previous Funding Current TYP Funding** \$27,761,692 **Future Funding Required** \$0 **Total Project Cost** \$27,761,692

Strategy ALL TIERS

Comments None

NASHUA (40660)

Route/Road EAST HOLLIS ST

Category INDIVIDUAL PROJECTS

Strategy TIER 5

Scope IMPROVEMENTS ALONG EAST HOLLIS STREET

FROM MAIN STREET EAST TO PROPOSED

ROUNDABOUT

Phase Year **Funding Program** Preliminary Engineering 2022 424,299 None-Highway Right of Way 2024 224,196 None-Highway Construction 2025 3,918,051 None-Highway

> **Total** \$4,566,546 **Previous Funding** \$0 **Current TYP Funding** \$4,566,546 **Future Funding Required** \$0 **Total Project Cost** \$4,566,546



8/12/2019

NASHUA (41585)

Route/Road DW HIGHWAY

Category INDIVIDUAL PROJECTS

Scope DW HIGHWAY PEDESTRIAN SAFETY

IMPROVEMENTS

Strategy TIER 5

Phase	Year	Funding	Program
Preliminary Engineering	2023	89,626	None-Highway
Preliminary Engineering	2025	31,572	None-Highway
Right of Way	2025	6,472	None-Highway
Construction	2027	448,219	None-Highway

\$575,888

Previous Funding \$0 **Current TYP Funding** \$575,888 **Future Funding Required** \$0 **Total Project Cost** \$575,888

Comments None

NASHUA (41586)

Route/Road WALNUT ST/CHESTNUT ST/CENTRAL ST

Category INDIVIDUAL PROJECTS

Strategy TIER 5

Scope SAFETY, CAPACITY AND MULTIMODAL ACCESS

IMPROVEMENTS TO THE WALNUT STREET OVAL

Total

INTERSECTION

Phase	Year	Funding	Program
Preliminary Engineering	2023	184,032	None-Highway
Preliminary Engineering	2025	64,754	None-Highway
Right of Way	2025	64,754	None-Highway
Construction	2027	2,444,283	None-Highway

Total \$2,757,822 **Previous Funding** \$0 **Current TYP Funding** \$2,757,822 **Future Funding Required** \$0 **Total Project Cost** \$2,757,822



8/12/2019

NASHUA (41745)

Route/Road NH 101 A Category TRANSIT

Scope TO EXPAND NASHUA TRANSIT SYSTEM(NTS) WEST

ALONG AMHERST STREET, (NH101A) TO WALMART

IN AMHERST

Strategy TIER 2

11 1 / 1				
Phase	Year	Funding	Program	
Other	2021	148,303	CMAQ *	
	Total	\$148,303	Previous Funding	\$317,158
			Current TYP Funding	\$148,303
			Future Funding Required	\$0
			Total Project Cost	\$465,461

Comments None

NASHUA (42516)

Route/Road LOCK STREET WHITNEY STREET Category MANDATED FEDERAL

Scope UPGRADE SIDEWALKS TO ADA STANDARDS AND

CREATE BICYCLE LANES ON LOCK STREET AND

Total

WHITNEY STREET.

Strategy TIER 6

Phase	Year	Funding	Program
Preliminary Engineering	2021	28,700	TA *
Right of Way	2021	25,700	TA *
Construction	2026	1,057,533	TA *

 \$1,111,932
 Previous Funding
 \$50,000

 Current TYP Funding
 \$1,111,932

 Future Funding Required
 \$0

Total Project Cost \$1,161,932

Department of Transportation

2021 - 2030 Ten Year Plan

Pending Approval

8/12/2019

NASHUA (42594)

Route/Road FE EVERETT TURNPIKE

Category INDIVIDUAL PROJECTS

Scope REALIGN EXIT SE SOUTHBOUND OFF RAMP AND

Strategy TIER 1

•	OPO	TEALIGN EXTERED GOOTTIDGGIND OF I	I V/VIVII	AIND
		TURNPIKE SOUTHBOUND ON RAMP.		

Phase	Year	Funding	Program	
Preliminary Engineering	2026	64,616	None-Other	
Construction	2030	1,114,080	None-Other	
	Total	\$1,178,696	Previous Funding	\$0

Previous Funding \$0 **Current TYP Funding** \$1,178,696 **Future Funding Required** \$0 **Total Project Cost** \$1,178,696

Comments None

NASHUA (42595)

Route/Road KINSLEY STREET

Category MANDATED FEDERAL

Scope PEDESTRIAN AND BICYCLE ACCESSIBILTY

Total

IMPROVEMENT PROJECT

Strategy TIER 6

Phase	Year	Funding	Program
Preliminary Engineering	2027	181,988	None-Other
Construction	2030	1,490,460	None-Other

\$1,672,448

Previous Funding \$0 \$1,672,448 **Current TYP Funding Future Funding Required** \$367,352 **Total Project Cost** \$2,039,800





8/12/2019

NASHUA (42596)

Route/Road RTE 111/101A

Category BRIDGES

Scope BRIDGE REHABILITATION OF 2 BRIDGES OWNED

BY BOTH NASHUA & HUDSON. BR #110/068 &

109/068.

Strategy TIER 2

Phase	Year	Funding	Program
Preliminary Engineering	2027	242,651	None-Bridge
Construction	2030	3,308,300	None-Bridge

Total **Previous Funding** \$0 \$3,550,951 **Current TYP Funding** \$3,550,951 **Future Funding Required** \$0 **Total Project Cost** \$3,550,951

Comments None

NASHUA (42717)

Route/Road BROAD STREET PARKWAY

Category INDIVIDUAL PROJECTS

Strategy TIER 2

Scope CONSTRUCT A NEW INTERCHANGE ALONG THE

2028

BROAD STREET PARKWAY TO CONNECT TO

FRANKLIN ST AND FRONT ST

Phase	Year	Funding	Program	
Preliminary Engineering	2026	137,978	None-Other	
Right of Way	2027	27,596	None-Other	

1,352,196

Total \$1,517,771 **Previous Funding** \$0 **Current TYP Funding** \$1,517,771

None-Other

Future Funding Required Total Project Cost \$1,517,771

Comments None

Construction



8/12/2019

NASHUA-MANCHESTER-CONCORD (40818)

Route/Road NH CAPITOL CORRIDOR

Category NONE CHOSEN

Scope DESIGN, ENVIRONMENTAL REVIEW, AND FINANCIAL PLAN FOR COMMUTER RAIL

Strategy NONE CHOSEN

EXTENSION FROM MA TO NH

				_/\
	Program	Funding	Year	Phase
	FTA5307_NHDOT	1,542,000	2021	Other
\$3,500,000	Previous Funding	\$1,542,000	Total	
\$1,542,000	Current TYP Funding			
\$0	Future Funding Required			
\$5,042,000	Total Project Cost			

Comments None

NEW BOSTON (14771)

Route/Road GREGG MILL ROAD

Category BRIDGES

Strategy TIER 5

Scope BRIDGE REPLACEMENT GREGG MILL RD OVER

SOUTH BRANCH PISCATAQUOG RIVER - BR.

#132/138

Phase	Year	Funding	Program
Preliminary Engineering	2028	129,822	SAB *
Right of Way	2028	5,901	SAB *
Construction	2028	389,469	SAB *
Construction	2029	389,469	SAB *

Total \$914,661 Previous Funding \$0

Current TYP Funding \$914,661

Future Funding Required \$0

Total Project Cost \$914,661



8/12/2019

NEW BOSTON (15505)

Route/Road TUCKER MILL ROAD

Category BRIDGES

Scope BRIDGE REPLACEMENT-TUCKER MILL ROAD OVER

MID BR. PISCATAQUOG-BR. #087/150

Total

Strategy TIER 5

Phase	Year	Funding	Program
Preliminary Engineering	2025	86,909	SAB *
Right of Way	2025	5,431	SAB *
Construction	2025	266,161	SAB *
Construction	2026	266,162	SAB *

\$624,664

Previous Funding \$0 **Current TYP Funding** \$624,664 **Future Funding Required** \$0 **Total Project Cost** \$624,664

Comments None

NEW BOSTON (27729)

Route/Road NH ROUTE 13

Category BRIDGES

Scope CULVERT REPLACEMENT FOR RED LIST BRIDGE CARRYING NH 13 OVER COCHRANE BROOK (BR NO

Total

Strategy TIER 3

122/120)

Phase	Year	Funding	Program
Preliminary Engineering	2023	179,252	Bridg-T3-4-Rehab-Rcn
Preliminary Engineering	2024	245,694	Bridg-T3-4-Rehab-Rcn
Construction	2025	1,262,869	Bridg-T3-4-Rehab-Rcn

\$1,687,815

Previous Funding \$0 **Current TYP Funding** \$1,687,815 **Future Funding Required** \$0 **Total Project Cost** \$1,687,815

8/12/2019

NEW CASTLE - RYE (16127)

Department of Transportation

Route/Road NH 1B Category RED LIST BRIDGES

Scope BRIDGE REPLACE, SINGLE LEAF BASCULE BRIDGE,

NH 1B OVER LITTLE HARBOR (RED LIST) BR NO

066/071

Strategy TIER 3

Phase	Year	Funding	Program			
Construction	2021	7,124,040 Bridg	Bridg-HIB-Rehab-Rcn			
	Total	\$7,124,040	Previous Funding	\$5,202,505		
					Current TYP Funding	\$7,124,040
			Future Funding Required	\$0		
			Total Project Cost	\$12,326,545		

Comments None

NEW CASTLE (42517)

Route/Road WENTWORTH ROAD NH1B BEACH HILL ROAD

NEALS PIT LANE

Scope CONSTRUCT BICYCLE SHOULDERS AND SW

ALONG WENTWORTH RD, NH 1B FROM BEACH

HILL RD. TO NEALS PIT LN

THEE IND. TO	INEXTED THE EIG		
Phase	Year	Funding	Program
Preliminary Engineering	2021	18,504	TA *
Right of Way	2021	20,560	TA *
Construction	2024	367,425	TA *

Total \$406,489 **Previous Funding** \$36,000 **Current TYP Funding** \$406,489 **Future Funding Required** \$0 **Total Project Cost** \$442,489

Category ROADSIDE

Strategy TIER 6

8/12/2019

NEW CASTLE-RYE (41713)

Department of Transportation

Route/Road NH 1A & 1B

Category INDIVIDUAL PROJECTS

Scope BICYCLE AND PEDESTRAIN SAFETY ACCOMMODATIONSON NH 1A & 1B.

Strategy TIER 2

Phase	Year	Funding	Program
Preliminary Engineering	2023	179,252	None-Highway
Preliminary Engineering	2025	189,430	None-Highway
Right of Way	2025	131,402	None-Highway
Construction	2028	2,426,839	None-Other

\$2,926,922

Previous Funding \$0
Current TYP Funding \$2,926,922
Future Funding Required \$0
Total Project Cost \$2,926,922

Comments None

NEW HAMPTON (25365)

Route/Road SMITH CROSSING

Category RED LIST BRIDGES

Strategy TIER 6

Scope REMOVAL OF BRIDGE CARRYING SMITH

CROSSING OVER NH RAILROAD (240/104) (RED

Total

Total

LIST)

Phase	Year	Funding	Program	
Preliminary Engineering	2021	28,270	Bridg-T3-4-Rehab-Rcn	
Construction	2025	315,717	Bridg-T3-4-Rehab-Rcn	

\$343,987

Previous Funding \$82,500
Current TYP Funding \$343,987
Future Funding Required \$0

Total Project Cost \$426,487



8/12/2019

NEWFIELDS - NEWMARKET (28393)

Route/Road NH 108 Category BRIDGES

Scope BRIDGE REHABILITATIONS, ADDRESS BRIDGES CARRYING NH 108 OVER BMRR BRIDGE NUMBERS

127/081 & 125/054

1217001 0 12	-0,00.		
Phase	Year	Funding	Program
Preliminary Engineering	2021	56,540	Bridg-T1-2-Rehab-Rcn
Construction	2022	5,812,312	Bridg-T1-2-Rehab-Rcn

Total Previous Funding \$561,000 \$5,868,852 **Current TYP Funding** \$5,868,852 **Future Funding Required** \$0 **Total Project Cost** \$6,429,852

Strategy TIER 2

Comments None

NEWINGTON - DOVER (11238Q)

Route/Road NH 16, US 4 & SPAULDING TURNPIKE

Category INDIVIDUAL PROJECTS

Strategy TIER 1

Scope RECONSTRUCT SPAULDING TPK FROM LBB TO

DOVER TOLL BOOTH & EXIT 6 INTERCHANGE

Total

(INCL. NEW SOUNDWALLS)

Phase	Year	Funding Program	
Construction	2021	9,569,361 TPK *	

\$9,569,361

Previous Funding \$61,074,359 **Current TYP Funding** \$9,569,361 **Future Funding Required** \$0 **Total Project Cost** \$70,643,719



8/12/2019

NEWINGTON - DOVER (11238S)

Route/Road SPAULDING TURNPIKE / LITTLE BAY BRIDGES

Category BRIDGES

Scope REMOVE THE SUPERSTRUCTURE GENERAL SULLIVAN BR & PROVIDE THE MOST COST

Strategy TIER 1

EFFECTIVE BIKE/PED CONNECTION

Phase	Year	Funding	Program
Construction	2022	12,740,000	TPK *
Construction	2023	10,305,121	TPK *
Construction	2024	6,890,232	TPK *

Total

Previous Funding \$0
Current TYP Funding \$29,935,353
Future Funding Required \$0
Total Project Cost \$29,935,353

Comments None

NEWINGTON (11238U)

Route/Road NH 16 (SPAULDING TURNPIKE)

Category INDIVIDUAL PROJECTS

Scope HIGHWAY AND BRIDGE MAINTENANCE FACILITY

Strategy TIER 1

CONSTRUCTION BETWEEN EXIT 3 AND 4 ALONG

NH 16

Phase	Year	Funding	Program	
Construction	2021	3,258,760	TPK *	
	Total	\$3,258,760	Previous Funding	\$3,866,324
			Current TYP Funding	\$3,258,760

\$29,935,353

Current TYP Funding \$3,258,760

Future Funding Required \$0

Total Project Cost \$7,125,084



8/12/2019

NEWINGTON (11238V)

Route/Road NH 16 Category INDIVIDUAL PROJECTS

Scope ENVIRONMENTAL REMEDIATION AT THE FORMER

Strategy TIER 2

NEWINGTON COUNTRY STORE SITE.

Phase	Year	Funding	Program	
Preliminary Engineering	2021	10,280	TPK *	
Preliminary Engineering	2022	10,568	TPK *	
Preliminary Engineering	2023	10,864	TPK *	
	Total	\$31,712	Previous Funding	\$102,963
			Current TYP Funding	\$31,712

Future Funding Required \$0

Total Project Cost \$134,674

Comments None

NEWPORT (20006)

Route/Road SAND HILL ROAD Category RED LIST BRIDGES

Scope SAND HILL ROAD OVER BROOK - BR. #154/129 -

Total

Strategy TIER 5

BRIDGE REPLACEMENT

SAB *
SAB *
SAB *
SAB *
S

\$153,232

Previous Funding \$0 **Current TYP Funding** \$153,232 **Future Funding Required** \$153,232

Total Project Cost



8/12/2019

NEWTON (29617)

Route/Road NH 108 Category INDIVIDUAL PROJECTS

Scope IMPROVEMENTS TO ROWE'S CORNER (MAPLE

AVE, AMESBURY RD)

Strategy TIER 3

Strategy TIER 3

Phase	Year	Funding	Program
Right of Way	2021	56,540	None-Highway
Construction	2022	916,878	None-Highway

\$973,418

 Previous Funding
 \$330,000

 Current TYP Funding
 \$973,418

 Future Funding Required
 \$0

 Total Project Cost
 \$1,303,418

Comments None

NEWTON (41436)

Route/Road POND STREET Category RED LIST BRIDGES

Scope ADDRESS THE RED LIST BRIDGE CARRYING POND

STREET OVER PAR IN THE TOWN OF NEWTON

Total

Total

(064/107)

Phase	Year	Funding	Program
Preliminary Engineering	2023	89,626	Bridg-T3-4-Rehab-Rcn
Preliminary Engineering	2024	30,712	Bridg-T3-4-Rehab-Rcn
Preliminary Engineering	2026	129,823	Bridg-T3-4-Rehab-Rcn
Construction	2028	1,371,948	Bridg-T3-4-Rehab-Rcn

\$1,622,108 Previous Funding \$0

Current TYP Funding \$1,622,108

Future Funding Required \$0

Total Project Cost \$1,622,108



8/12/2019

NORTH HAMPTON (24457)

Route/Road US ROUTE 1

Category RED LIST BRIDGES

Scope SUPERSTRUCTURE REPLACEMENT OF BRIDGE

CARRYING US 1 OVER BOSTON & MAINE RR (RED

LIST BR NO 148/132)

Strategy TIER 2

Phase	Year	Funding	Program		
Construction	2021	5,088,600	Bridg-T1-2-Rehab-Rcn		
	Total	\$5,088,600	Previous Funding	\$1,347,500	
			Current TYP Funding	\$5,088,600	
				Future Funding Required	\$0
			Total Project Cost	\$6,436,100	

Comments None

NORTH HAVERHILL (40579)

Route/Road DEAN MEMORIAL AIRPORT

Category AIRPORT

Strategy ALL TIERS

Scope PRESERVATION, MODERNIZATION, AND/OR

EXPANSION OF AIRPORT FACILITIES; PLANNING

STUDIES.

Phase	Year	Funding	Program
Other	2021	173,820	Airport Improvement
Other	2022	106,716	Airport Improvement
Other	2023	127,562	Airport Improvement
Other	2024	524,537	Airport Improvement
Other	2025	427,065	Airport Improvement
Other	2026	205,792	Airport Improvement

Total \$1,565,493 Previous Funding \$576,294

Current TYP Funding \$1,565,493

Future Funding Required \$0

Total Project Cost \$2,141,787



8/12/2019

NORTHUMBERLAND (42510)

Route/Road CHURCH MAIN STATE STREETS

Category MANDATED FEDERAL

Scope RENOVATION/REPLACEMENT OF APPROXIMATELY 6300 LINEAR FEET OF VILLAGE SIDEWALK TO ADA

Total

Total

Strategy TIER 6

STANDARDS

Phase	Year	Funding	Program
Preliminary Engineering	2021	62,657	TA *
Right of Way	2021	12,336	TA *
Construction	2027	973,091	TA *

\$1,048,083

\$125,000	Previous Funding
\$1,048,083	Current TYP Funding
\$0	Future Funding Required
\$1,173,083	Total Project Cost

Comments None

NORTHWOOD (42628)

Route/Road SCHOOL ST/US 4/US 202

Category INDIVIDUAL PROJECTS

Scope INTERSECTION IMPROVEMENTS

Strategy TIER 2

Phase	Year	Funding	Program
Preliminary Engineering	2027	266,916	None-Other
Right of Way	2027	33,364	None-Other
Construction	2030	724,926	None-Other

\$1,025,207

Previous Funding \$0
Current TYP Funding \$1,025,207
Future Funding Required \$0
Total Project Cost \$1,025,207



8/12/2019

NORTHWOOD-NOTTINGHAM (41595)

Route/Road RT 4 & 152

Category INDIVIDUAL PROJECTS

Scope INTERSECTION SAFETY IMPROVEMENTS TO THE

Strategy TIER 2

US 4/NH 152 INTERSECTION

Phase	Year	Funding	Program
Preliminary Engineering	2023	298,753	None-Highway
Preliminary Engineering	2025	189,430	None-Highway
Right of Way	2025	126,287	None-Highway
Construction	2028	3,728,268	None-Highway

\$4,342,738

Previous Funding \$0
Current TYP Funding \$4,342,738
Future Funding Required \$0
Total Project Cost \$4,342,738

Comments None

NOTTINGHAM (40612)

Route/Road NH ROUTE 152

Category RED LIST BRIDGES

Strategy TIER 3

Scope BRIDGE REHAB OR REPLACE OF THE RED LIST

BRIDGE CARRYING NH 152 OVER NORTH RIVER

Total

(BR NO 141/127)

Phase	Year	Funding	Program
Right of Way	2022	58,123	Bridg-T3-4-Rehab-Rcn
Construction	2024	921,354	Bridg-T3-4-Rehab-Rcn

 Total
 \$979,477
 Previous Funding
 \$450,000

 Current TYP
 Funding
 \$979,477

Future Funding Required \$0

Total Project Cost \$1,429,477



8/12/2019

ORFORD (40366)

Route/Road NH ROUTE 25A

Category RED LIST BRIDGES

Scope BRIDGE REPLACEMENT IS ANTICPATED FOR THE

BRIDGE CARRYING NH ROUTE 25A OVER

BRACKETT BROOK (217/112)

Strategy TIER 3

Phase	Year	Funding	Program
Preliminary Engineering	2021	113,080	Bridg-T3-4-Rehab-Rcn
Construction	2021	2,261,600	Bridg-T3-4-Rehab-Rcn

 Total
 \$2,374,680
 Previous Funding
 \$385,000

 Current TYP Funding
 \$2,374,680

 Future Funding Required
 \$0

 Total Project Cost
 \$2,759,680

Comments None

ORFORD (41151)

Route/Road ARCHERTOWN ROAD

Category BRIDGES

Scope BRIDGE REPLACEMENT -ARCHERTOWN ROAD

OVER JACOBS BROOK-BR. NO. 080/120

Strategy TIER 5

Phase	Year	Funding	Program
Preliminary Engineering	2021	154,200	SAB *
Right of Way	2021	10,280	SAB *
Construction	2021	545,354	SAB *
Construction	2022	729,709	SAB *

Total \$1,439,543 Previous Funding \$0

Current TYP Funding \$1,439,543
Future Funding Required \$0

Total Project Cost \$1,439,543



8/12/2019

ORFORD (41390)

Route/Road NH ROUTE 25A

Category RED LIST BRIDGES

Scope BRIDGE REHAB OR REPLACEMENT OF THE

BRIDGE CARRYING NH ROUTE 25A OVER BAKER

Total

POND BROOK (219/112)

Strategy TIER 3

Phase	Year	Funding	Program
Preliminary Engineering	2021	113,080	Bridg-T3-4-Rehab-Rcn
Preliminary Engineering	2022	116,246	Bridg-T3-4-Rehab-Rcn
Right of Way	2024	18,427	Bridg-T3-4-Rehab-Rcn
Construction	2026	1,298,229	Bridg-T3-4-Rehab-Rcn

\$1,545,983

Previous Funding \$110,000
Current TYP Funding \$1,545,983
Future Funding Required \$0
Total Project Cost \$1,655,983

Comments None

OSSIPEE (14749)

Route/Road NH 16 / NH 25

Category RED LIST BRIDGES

Strategy TIER 2

 $\textbf{Scope} \quad \text{NH 16/NH 25; REPLACE THREE RED LIST BRIDGES,} \\$

137/299, 137/297, 152/268 & RESURFACE APPROX

Total

3.2 MILES.

Phase	Year	Funding	Program
Construction	2021	2,319,851	Bridg-T1-2-Rehab-Rcn
Construction	2021	539,000	Pave-T2-Rehab
Construction	2021	8,180	NON-PAR (other)

\$2,867,031

Previous Funding \$18,638,259
Current TYP Funding \$2,867,031
Future Funding Required \$0
Total Project Cost \$21,505,291

Department of Transportation

2021 - 2030 Ten Year Plan

8/12/2019

OSSIPEE (41251)

Route/Road NH 16 Category PRESERVATION & MAINTENANCE

Scope PAVEMENT REHAB AND DRAINAGE UPGRADES INCLUDING IMPROVEMENTS AT MT. SHAW RD.

Strategy TIER 2

Phase	Year	Funding	Program
Preliminary Engineering	2021	41,120	Pave-T2-Rehab
Construction	2021	1,743,467	Pave-T2-Rehab
Construction	2022	1,113,871	Pave-T2-Rehab

\$2,898,459

Previous Funding \$154,999
Current TYP Funding \$2,898,459
Future Funding Required \$0
Total Project Cost \$3,053,458

Comments None

PELHAM (16145)

Route/Road MAIN STREET Category RED LIST BRIDGES

Scope MAIN ST OVER BEAVER BROOK - BR

REPLACEMENT (BR. NO. 110/090) AND CULV

Total

Total

REPLACEMENT (BR. NO. 111/090)

Strategy TIER 4

Phase	Year	Funding	Program
Preliminary Engineering	2021	73,502	Bridg-T3-4-Rehab-Rcn
Preliminary Engineering	2022	66,842	Bridg-T3-4-Rehab-Rcn
Preliminary Engineering	2023	25,095	Bridg-T3-4-Rehab-Rcn
Right of Way	2022	49,405	Bridg-T3-4-Rehab-Rcn
Construction	2023	2,174,921	Bridg-T3-4-Rehab-Rcn

\$2,389,764

Previous Funding \$279,012
Current TYP Funding \$2,389,764
Future Funding Required \$0

Total Project Cost \$2,668,776

Department of Transportation

2021 - 2030 Ten Year Plan

8/12/2019

PELHAM (29450)

Route/Road OLD BRIDGE STREET OVER BEAVER BROOK

Category BRIDGES

Scope BRIDGE REHABILITATION-OLD BRIDGE ST OVER

BEAVER BROOK-BR. #109/081

Strategy TIER 5

Phase	Year	Funding	Program
Preliminary Engineering	2022	137,382	SAB *
Right of Way	2022	63,407	SAB *
Construction	2022	797,872	SAB *
Construction	2023	500,000	SAB *

\$1,498,661

Previous Funding \$0
Current TYP Funding \$1,498,661
Future Funding Required \$0
Total Project Cost \$1,498,661

Comments None

PELHAM (41751)

Route/Road NH 128 & SHERBURNE RD

Category MANDATED FEDERAL

Scope INTERSECTION IMPROVEMENTS AT THE

INTERSECTION OF NH128 & SHERBURNE RD AND

Total

MAMMOTH & NH111A

PhaseYearFundingProgramConstruction20211,593,400CMAQ *

Total \$1,593,400 Previous Funding \$379,179

Current TYP Funding \$1,593,400

Strategy TIER 2

Future Funding Required \$0

Total Project Cost \$1,972,579



8/12/2019

PETERBOROUGH (15879)

Route/Road US 202 / NH 101

Category RED LIST BRIDGES

Scope BRIDGE REPLACEMENT AND WIDENING FOR TCP, US 202 & NH 101 OVER CONTOOCOOK RIVER (RED

Total

Strategy TIER 2

LIST)

Phase	Year	Funding	Program
Construction	2021	6,524,881	Bridg-T1-2-Rehab-Rcn
Construction	2021	210,320	NON-PAR (other)
Construction	2022	86,717	Bridg-T1-2-Rehab-Rcn

\$6,821,919

	Previous Funding	\$3,811,089
	Current TYP Funding	\$6,821,919
_	Future Funding Required	\$0
	Total Project Cost	\$10,633,008

Comments None

PETERBOROUGH (27712)

Route/Road US ROUTE 202 AND NH ROUTE 123

Category RED LIST BRIDGES

Scope BRIDGE REPLACEMENT OF BRIDGE CARRYING US

Strategy TIER 2

202 AND NH 123 OVER CONTOOCOOK RIVER

(108/116)

Phase	Year	Funding	Program	
Preliminary Engineering	2021	226,160	Bridg-T1-2-Rehab-Rcn	_
Preliminary Engineering	2022	232,492	Bridg-T1-2-Rehab-Rcn	
Preliminary Engineering	2023	119,501	Bridg-T1-2-Rehab-Rcn	
Preliminary Engineering	2024	122,847	Bridg-T1-2-Rehab-Rcn	
Right of Way	2022	232,492	Bridg-T1-2-Rehab-Rcn	_
Construction	2025	6,314,344	Bridg-T1-2-Rehab-Rcn	_

 Total
 \$7,247,838
 Previous Funding
 \$385,000

 Current TYP Funding
 \$7,247,838

 Future Funding Required
 \$0

 Total Project Cost
 \$7,632,838



8/12/2019

PITTSFIELD (14972)

Route/Road SHAW ROAD Category NONE CHOSEN

Scope BRIDGE REPLACEMENT OVER KELLY BROOK

Strategy NONE CHOSEN

Phase	Year	Funding	Program	
Preliminary Engineering	2027	98,500	SAB *	
Right of Way	2027	6,066	SAB *	
Construction	2027	303,314	SAB *	
Construction	2028	311,806	SAB *	
	Total	\$719,687	Previous Funding	

\$0 **Current TYP Funding** \$719,687 **Future Funding Required** \$0

Total Project Cost \$719,687

Comments None

PLAISTOW - KINGSTON (10044E)

Route/Road NH 125 Category INDIVIDUAL PROJECTS

Scope RECONSTRUCT NH 125: ANTICIPATED 3 LANES,

FROM SOUTH OF TOWN LINE NORTHERLY

Total

APPROX 1.8 MI

Strategy TIER 2

Phase	Year	Funding	Program
Preliminary Engineering	2021	113,080	Other Fed Aid
Right of Way	2021	791,560	Other Fed Aid
Construction	2023	6,302,912	Other Fed Aid
Construction	2024	6,258,906	Other Fed Aid

\$13,466,458

Previous Funding \$3,734,500 **Current TYP Funding** \$13,466,458 **Future Funding Required** \$0 **Total Project Cost** \$17,200,958

Department of Transportation

2021 - 2030 Ten Year Plan

8/12/2019

PLAISTOW (40641)

Route/Road NH 121A / MAIN STREET

Category INDIVIDUAL PROJECTS

Scope MAIN STREET TRAFFIC CALMING AND SAFETY

Total

Strategy TIER 3

IMPROVEMENTS

Phase	Year	Funding	Program
Preliminary Engineering	2021	56,540	None-Highway
Right of Way	2023	55,146	None-Highway
Construction	2025	1,015,994	None-Highway

\$1,127,681

Previous Funding \$110,000 **Current TYP Funding** \$1,127,681 **Future Funding Required Total Project Cost** \$1,237,681

Comments None

PLAISTOW (40645)

Route/Road NH 125 Category INDIVIDUAL PROJECTS

Scope SIGNAL COORDINATION AND CONTROL ALONG CORRIDOR FROM MASS S/L TO OLD COUNTY

Strategy TIER 2

ROAD

Phase	Year	Funding	Program
Preliminary Engineering	2023	298,753	None-Highway
Right of Way	2025	56,147	None-Highway
Construction	2026	984,241	None-Highway

Total \$1,339,141 **Previous Funding** \$0 \$1,339,141 **Current TYP Funding Future Funding Required** \$0

> **Total Project Cost** \$1,339,141



8/12/2019

PLYMOUTH (41583)

Route/Road HIGHLAND ST

Category INDIVIDUAL PROJECTS

Scope RECONSTRUCTION & INTERSECTION IMPROVEMENTS TO HIGHLAND STREET

Strategy TIER 5

Phase	Year	Funding	Program
Preliminary Engineering	2027	94,474	None-Highway
Right of Way	2027	13,346	None-Highway
Construction	2027	1,369,870	None-Highway

\$1,477,689 Previous Funding \$0

Current TYP Funding \$1,477,689

Future Funding Required \$0

Total Project Cost \$1,477,689

Comments None

PORTSMOUTH, NH - KITTERY, ME (15731)

Route/Road US 1 BYPASS

Category RED LIST BRIDGES

Strategy TIER 2

Scope BRIDGE REPLACEMENT, US 1 BYPASS OVER

PISCATAQUA RIVER (SARAH MILDRED LONG

Total

Total

BRIDGE) (RED LIST)

Phase	Year	Funding	Program
Right of Way	2021	2,827,000	Bridg-HIB-Rehab-Rcn
Right of Way	2022	2,906,156	Bridg-HIB-Rehab-Rcn

\$5,733,156

Previous Funding \$216,170,446

Current TYP Funding \$5,733,156

Future Funding Required \$0

Total Project Cost \$221,903,602



8/12/2019

PORTSMOUTH, NH - KITTERY, ME (16189)

Route/Road I-95 Category BRIDGES

Scope PRESERVATION OF BRIDGE OVER PISCATAQUA

RIVER (HIGH LEVEL BRIDGE)

Strategy TIER 1

Phase	Year	Funding	Program	
Construction	2021	10,300,000	TRR *	_
Construction	2022	714,157	TRR *	
	Total	\$11,014,157	Previous Funding	\$42,724,687

Current TYP Funding \$11,014,157 **Future Funding Required** \$0 **Total Project Cost** \$53,738,844

Comments None

PORTSMOUTH, NH - YORK, ME (16189B)

Route/Road I-95 Category INDIVIDUAL PROJECTS

Scope ITS IMPROVEMENTS TO I-95 FROM PORTSMOUTH,

Strategy TIER 1

Total Project Cost

NH TO YORK, ME

Phase	Year	Funding	Program	
Construction	2021	3,072,251	TRR *	
Construction	2022	1,579,137	TRR *	
	Total	\$4,651,389	Previous Funding	\$1,267,143
			Current TYP Funding	\$4,651,389
			Future Funding Required	\$0

Comments None

\$5,918,532



8/12/2019

PORTSMOUTH (29640)

Route/Road US 1 Category INDIVIDUAL PROJECTS

Scope US RTE 1 IMPROVEMENTS (1.7 MI.) FROM

CONSTITUTION DR TO WILSON RD & FROM OCEAN

Total

RD TO WHITE CEDAR DR

Strategy TIER 1

Phase	Year	Funding	Program
Preliminary Engineering	2022	1,162,462	None-Highway
Right of Way	2022	3,754,754	None-Highway
Construction	2025	5,420,438	None-Highway

\$10,337,654

Previous Funding \$1,265,000
Current TYP Funding \$10,337,654
Future Funding Required \$0
Total Project Cost \$11,602,654

Comments None

PORTSMOUTH (40562)

Route/Road PORTSMOUTH INTERNATIONAL AIRPORT

Category AIRPORT

Scope PRESERVATION, MODERNIZATION, AND/OR EXPANSION OF AIRPORT FACILITIES; PLANNING STUDIES.

Strategy ALL TIERS

Phase	Year	Funding	Program	
Other	2021	1,243,880	Airport Improvement	
Other	2022	6,458,124	Airport Improvement	
Other	2023	11,105,156	Airport Improvement	
Other	2024	6,700,755	Airport Improvement	
Other	2025	6,888,376	Airport Improvement	
Other	2026	6,727,188	Airport Improvement	
Other	2027	7,892,219	Airport Improvement	
Other	2028	7,420,991	Airport Improvement	
Other	2029	5,128,591	Airport Improvement	
Other	2030	2,636,096	Airport Improvement	
	Total	\$62,201,373	Previous Funding	\$0

Previous Funding \$0
Current TYP Funding \$62,201,373
Future Funding Required \$0
Total Project Cost \$62,201,373



8/12/2019

PORTSMOUTH (40642)

Route/Road MAPLEWOOD AVENUE

Category INDIVIDUAL PROJECTS

Scope COMPLETE STREETS IMPROVEMENTS ON

MAPLEWOOD AVENUE FROM CONGRESS STREET

Total

TO VAUGHAN STREET

Strategy TIER 5

Phase	Year	Funding	Program
Preliminary Engineering	2021	25,700	None-Highway
Preliminary Engineering	2023	54,319	None-Highway
Right of Way	2023	27,431	None-Highway
Construction	2025	585,455	None-Highway

\$692,904 Previous Funding \$50,000

Current TYP Funding \$692,904

Future Funding Required \$0

Total Project Cost \$742,904

Comments None

PORTSMOUTH (40644)

Route/Road MARKET STREET - RR

Category INDIVIDUAL PROJECTS

Scope RAILROAD CROSSING UPGRADE ON MARKET

STREET

Strategy TIER 5

Phase	Year	Funding	Program	
Preliminary Engineering	2023	82,456	None-Highway	
Right of Way	2025	43,569	None-Highway	
Construction	2026	761,411	None-Highway	
	Total	\$887,436	Previous Funding	

Previous Funding \$0
Current TYP Funding \$887,436
Future Funding Required \$0
Total Project Cost \$887,436

Department of Transportation

2021 - 2030 Ten Year Plan

8/12/2019

PORTSMOUTH (42608)

Route/Road MARKET ST/RUSSELL ST

Category INDIVIDUAL PROJECTS

Scope INTERSECTION IMPROVEMENTS

Strategy TIER 5

Phase	Year	Funding	Program	
Preliminary Engineering	2026	236,042	None-Other	
Right of Way	2028	62,361	None-Other	
Construction	2029	1,096,236	None-Other	

\$1,394,639

Previous Funding \$0 \$1,394,639 **Current TYP Funding Future Funding Required Total Project Cost** \$1,394,639

Comments None

PORTSMOUTH (42611)

Route/Road GRAFTON DRIVE

Category INDIVIDUAL PROJECTS

Scope INTERSECTION IMPROVEMENTS ON GRAFTON DRIVE BY PORTSMOUTH TRANSPORTATION

Total

CENTER & PEASE GOLF COURSE

Strategy TIER 5

Phase	Year	Funding	Program	
Preliminary Engineering	2026	118,021	None-Other	
Construction	2030	527,219	None-Other	
	Total	\$645,240	Previous Funding	\$0

Current TYP Funding \$645,240 **Future Funding Required** \$0 **Total Project Cost** \$645,240



8/12/2019

PORTSMOUTH (42612)

Route/Road INTERNATIONAL DR/MANCHESTER

SQ/CORPORATE DR

Scope SIGNALIZATION OF INTERSECTION

Category INDIVIDUAL PROJECTS

Strategy TIER 5

Phase	Year	Funding	Program	
Preliminary Engineering	2027	90,994	None-Other	
Construction	2030	296,561	None-Other	

\$387,555

 Previous Funding
 \$0

 Current TYP Funding
 \$387,555

 Future Funding Required
 \$0

 Total Project Cost
 \$387,555

Comments None

RICHMOND (29055)

Route/Road WHIPPLE HILL RD OVER ROARING BROOK

Total

Total

Category BRIDGES

Scope BRIDGE REPLACEMENT-WHIPPLE HILL RD OVER

ROARING BROOK-BR. #065/083

Strategy TIER 5

Phase	Year	Funding	Program	
Preliminary Engineering	2021	207,399	SAB *	
Right of Way	2021	5,140	SAB *	
Construction	2021	1,170,121	SAB *	

\$1,382,660

Previous Funding \$0
Current TYP Funding \$1,382,660
Future Funding Required \$0
Total Project Cost \$1,382,660



8/12/2019

RICHMOND (29056)

Route/Road TULLY BROOK RD OVER TULLY BROOK

Category RED LIST BRIDGES

Scope BRIDGE REHAB-TULLY BROOK RD OVER TULLY

BROOK-BR. #155/066

Total

ULLY Strategy TIER 5

Phase	Year	Funding	Program
Preliminary Engineering	2023	103,036	SAB *
Right of Way	2023	5,284	SAB *
Construction	2023	289,295	SAB *
Construction	2024	289,295	SAB *
Construction	2024	289,295 	Sar .

\$686,910

Previous Funding \$0
Current TYP Funding \$686,910
Future Funding Required \$0
Total Project Cost \$686,910

Comments None

RINDGE (22652)

Route/Road WELLINGTON RD Category RED LIST BRIDGES

Scope BRIDGE REPLACEMENT-WELLINGTON ROAD OVER

CONVERSEVILLE BROOK-BR. #154/069

Strategy TIER 5

Phase	Year	Funding	Program	
Construction	2021	493,440	SAB *	
	Total	\$493,440	Previous Funding	\$545,000
			Current TYP Funding	\$493,440
			Future Funding Required	\$0
			Total Project Cost	\$1,038,440



8/12/2019

ROCHESTER (40575)

Route/Road SKYHAVEN AIRPORT

Category AIRPORT

Scope PRESERVATION, MODERNIZATION, AND/OR EXPANSION OF AIRPORT FACILITIES; PLANNING

Strategy ALL TIERS

STUDIES.

Phase	Year	Funding	Program
Other	2022	352,261	Airport Improvement
Other	2023	1,907,190	Airport Improvement
Other	2024	372,264	Airport Improvement
Other	2025	637,813	Airport Improvement
Other	2026	327,836	Airport Improvement
Other	2027	1,348,060	Airport Improvement
Other	2028	207,871	Airport Improvement
Other	2029	320,537	Airport Improvement
Other	2030	395,414	Airport Improvement

\$5,869,247

Previous Funding \$0
Current TYP Funding \$5,869,247
Future Funding Required \$0
Total Project Cost \$5,869,247

Comments None

ROCHESTER (40647)

Route/Road NH 125 AND LOWELL STREET

Category INDIVIDUAL PROJECTS

Scope INTERSECTION SAFETY IMPROVEMENTS AT THIS 5 WAY INTERSECTION

Total

Total

Strategy TIER 5

Phase	Year	Funding	Program
Preliminary Engineering	2023	191,202	None-Highway
Right of Way	2025	101,030	None-Highway
Construction	2026	1,765,592	None-Highway

\$2,057,823 Previous Funding \$0

Current TYP Funding \$2,057,823

Future Funding Required \$0

Total Project Cost \$2,057,823



8/12/2019

ROCHESTER (42625)

Route/Road CHARLES ST/NH125/OLD DOVER RD

Category INDIVIDUAL PROJECTS

Scope INTERSECTION IMPROVEMENTS-REASSESSMENT OF TURNING LANE ALIGNMENT&VEHICLE ACCESS.

Total

Strategy TIER 2

UPDATE SIDEWALK.

Phase	Year	Funding	Program
Preliminary Engineering	2026	354,063	None-Other
Right of Way	2028	31,181	None-Other
Construction	2030	2,636,096	None-Other

\$3,021,339

\$0	Previous Funding
\$3,021,339	Current TYP Funding
\$0	Future Funding Required
\$3.021.339	Total Project Cost

Comments None

ROLLINSFORD - DOVER (42578)

Route/Road OAK STREET

Category RED LIST BRIDGES

Scope ADDRESS RED LIST BRIDGE (069/046) CARRYING OAK STREET OVER PAR BETWEEN ROLLINSFORD Strategy TIER 4

AND DOVER

Phase	Year	Funding	Program	
Preliminary Engineering	2023	119,501	Bridg-T3-4-Rehab-Rcn	
Preliminary Engineering	2024	184,271	Bridg-T3-4-Rehab-Rcn	
Preliminary Engineering	2026	129,823	Bridg-T3-4-Rehab-Rcn	
Preliminary Engineering	2027	66,729	Bridg-T3-4-Rehab-Rcn	
Right of Way	2027	66,729	Bridg-T3-4-Rehab-Rcn	
Construction	2028	2,743,896	Bridg-T3-4-Rehab-Rcn	
	Total	\$3,310,948	Previous Funding	 \$0

Previous Funding \$0 **Current TYP Funding** \$3,310,948 **Future Funding Required** \$0 **Total Project Cost** \$3,310,948





8/12/2019

RUMNEY (27162)

Route/Road BUFFALO ROAD OVER BROOK

Category RED LIST BRIDGES

Scope BRIDGE REPLACEMENT-BUFFALO RD OVER BROOK-BR. #093/082

Strategy TIER 5

Phase	Year	Funding	Program
Preliminary Engineering	2023	84,543	SAB *
Right of Way	2023	5,284	SAB *
Construction	2023	192,863	SAB *
Construction	2024	192,863	SAB *

Total \$475,553

Previous Funding \$0
Current TYP Funding \$475,553

Future Funding Required \$0

Total Project Cost \$475,553

Comments None

SALEM TO MANCHESTER (10418X)

Route/Road I-93 Category I-93 EXPANSION

Scope FINAL DESIGN (PE) AND ROW FOR I-93 SALEM TO

Strategy TIER 1

MANCHESTER CORRIDOR POST SEPTEMBER 4,

2014

Phase	Year	Funding	Program	
Preliminary Engineering	2021	163,966	Other Fed Aid	
	Total	\$163,966	Previous Funding	\$8,766,955
			Current TYP Funding	\$163,966
			Future Funding Required	\$0

Total Project Cost \$8,930,921



8/12/2019

SALEM TO MANCHESTER (14633)

Route/Road I-93 Category DEBT SERVICE

Scope DEBT SERVICE PROJECT FOR I-93 CAPACITY IMPROVEMENTS - NORTHERN PROJECTS

Strategy TIER 1

Phase	Year	Funding	Program	
Construction	2021	2,147,107	SB367-4-CENTS	
Construction	2022	2,195,000	SB367-4-CENTS	
Construction	2023	2,195,000	SB367-4-CENTS	
Construction	2024	2,197,986	SB367-4-CENTS	
Construction	2025	2,192,014	SB367-4-CENTS	
Construction	2026	23,405,706	SB367-4-CENTS	
Construction	2027	23,405,706	SB367-4-CENTS	
Construction	2028	23,405,706	SB367-4-CENTS	
Construction	2029	23,405,706	SB367-4-CENTS	
Construction	2030	23,405,706	SB367-4-CENTS	
	Total	\$127,955,637	Previous Funding	\$4,531,556

Previous Funding \$4,531,556

Current TYP Funding \$127,955,637

Future Funding Required \$93,622,824

Total Project Cost \$226,110,017



8/12/2019

SALEM TO MANCHESTER (14800A)

Route/Road I-93 Category DEBT SERVICE

Scope MAINLINE, EXIT 1-STA 1130 & NH38 (SALEM),

BRIDGES 073/063 & 077/063 BOTH RED LIST-DEBT

Total

SERV 13933D

SERV IS	933D		
Phase	Year	Funding	Program
Construction	2021	6,410,959	GARVEE Debt Service
Construction	2021	539,572	RZED
Construction	2022	6,406,313	GARVEE Debt Service
Construction	2022	464,358	RZED
Construction	2023	6,396,934	GARVEE Debt Service
Construction	2023	362,483	RZED
Construction	2024	6,370,041	GARVEE Debt Service
Construction	2024	269,079	RZED
Construction	2025	6,368,631	GARVEE Debt Service
Construction	2025	139,025	RZED

\$33,727,395 Previous Funding \$16,044,630

Current TYP Funding \$33,727,395

Future Funding Required \$0

Total Project Cost \$49,772,025

Strategy TIER 1



8/12/2019

SALEM TO MANCHESTER (14800B)

Route/Road I-93 Category DEBT SERVICE

Scope I-93 EXIT 5 INTERCHANGE RECONSTRUCTION

(LONDONDERRY) - DEBT SERVICE FOR PROJECT

14633F

Phase	Year	Funding	Program	
Construction	2021	6,975,745	GARVEE Debt Service	
Construction	2021	587,107	RZED	
Construction	2022	6,970,689	GARVEE Debt Service	
Construction	2022	505,267	RZED	
Construction	2023	6,960,485	GARVEE Debt Service	
Construction	2023	394,417	RZED	
Construction	2024	6,931,223	GARVEE Debt Service	
Construction	2024	292,784	RZED	
Construction	2025	6,929,688	GARVEE Debt Service	
Construction	2025	151,272	RZED	
	Total	\$36,698,677	Previous Funding	\$19,475,088

Previous Funding \$19,475,088

Current TYP Funding \$36,698,677

Future Funding Required \$0

Total Project Cost \$56,173,764

Strategy TIER 1



8/12/2019

SALEM TO MANCHESTER (14800C)

Route/Road I-93 Category DEBT SERVICE

Scope EXIT 3 AREA, PROJECT INITIATED TO TRACK

Strategy TIER 1 GARVEE BOND DEBT SERVICE ATTRIBUTABLE TO

THE 13933N PROJECT

Phase	Year	Funding	Program	
Construction	2021	2,375,555	GARVEE Debt Service	
Construction	2021	199,936	RZED	
Construction	2022	2,373,833	GARVEE Debt Service	
Construction	2022	172,066	RZED	
Construction	2023	2,370,358	GARVEE Debt Service	
Construction	2023	134,317	RZED	
Construction	2024	2,360,393	GARVEE Debt Service	
Construction	2024	99,706	RZED	
Construction	2025	2,359,871	GARVEE Debt Service	
Construction	2025	51,515	RZED	
	Total	\$12,497,551	Previous Funding	\$5,771,258

Previous Funding \$5,771,258 \$12,497,551 **Current TYP Funding Future Funding Required** \$0 **Total Project Cost** \$18,268,809



8/12/2019

SALEM TO MANCHESTER (14800F)

Route/Road I-93 Category DEBT SERVICE

Scope I-93 EXIT 3 AREA -NB ML CONNECTIONS, NB

RAMPS & NH 111A RELOCATION - DEBT SERVICE

PROJECT FOR 13933H

Strategy TIER 1

Phase	Year	Funding	Program	
Construction	2021	718,363	GARVEE-11	
Construction	2021	60,460	RZED	
Construction	2022	717,842	GARVEE-11	
Construction	2022	52,032	RZED	
Construction	2023	716,792	GARVEE-11	
Construction	2023	40,617	RZED	
Construction	2024	713,778	GARVEE-11	
Construction	2024	30,151	RZED	
Construction	2025	713,620	GARVEE-11	
Construction	2025	15,578	RZED	
	Total	\$3,779,234	Previous Funding	\$31,941,972

Previous Funding \$31,941,972
Current TYP Funding \$3,779,234
Future Funding Required \$0
Total Project Cost \$35,721,206

Strategy TIER 5

Comments None

SALEM (12334)

Route/Road NH 28 Category INDIVIDUAL PROJECTS

Scope RECONSTRUCT DEPOT INTERSECTION NH28

(BROADWAY) AND NH 97 (MAIN STREET) ADD

TURN LANES ON NH28 MUPCA

Phase	Year	Funding	Program	
Construction	2021	1,542,000	Other Fed Aid	
	Total	\$1,542,000	Previous Funding	\$10,691,530

Current TYP Funding \$1,542,000
Future Funding Required \$0

Total Project Cost \$12,233,530



8/12/2019

SANBORNTON-NEW HAMPTON (41705)

Route/Road I-93 Category BRIDGES

Scope PAINTING I-93 BRIDGES BETWEEN SANBORNTON

AND NEW HAMPTON

Strategy TIER 1

Phase	Year	Funding	Program	
Construction	2022	2,452,796	Bridg-T1-2-Main-Pres	
	Total	\$2,452,796	Previous Funding	\$39,600
			Current TYP Funding	\$2,452,796
			Future Funding Required	\$0
			Total Project Cost	\$2,492,396

Comments None

SANDOWN (41412)

Route/Road PHILLIPS ROAD OVER EXETER RIVER Category BRIDGES

Scope BRIDGE REPLACEMENT-PHILLIPS ROAD OVER

EXETER RIVER-BR. #093/109

Strategy TIER 5

Phase	Year	Funding	Program
Preliminary Engineering	2027	97,586	SAB *
Right of Way	2027	5,740	SAB *
Construction	2027	298,496	SAB *
Construction	2028	298,496	SAB *

Total \$700,317 Previous Funding \$0

Current TYP Funding \$700,317

Future Funding Required \$0

Total Project Cost \$700,317



8/12/2019

SEABROOK - HAMPTON (15904)

Route/Road NH 1A

Category RED LIST BRIDGES

Scope Reconstruction of the bridge over Hampton River

Strategy TIER 2

ocope	Reconstruction of the bridge over nampton River-
	[BRPPI*6601]

Phase	Year	Funding	Program	
Preliminary Engineering	2021	1,507,526	Bridg-HIB-Rehab-Rcn	
Preliminary Engineering	2022	1,192,105	Bridg-HIB-Rehab-Rcn	
Right of Way	2021	594,603	Bridg-HIB-Rehab-Rcn	
Construction	2023	6,043,989	Bridg-HIB-Rehab-Rcn	
Construction	2024	9,391,020	Bridg-HIB-Rehab-Rcn	
Construction	2025	8,154,135	Bridg-HIB-Rehab-Rcn	
Construction	2026	13,652,830	Bridg-HIB-Rehab-Rcn	
	Total	\$40,536,207	Previous Funding	\$3,148,028

Previous Funding \$3,148,028 **Current TYP Funding** \$40,536,207 **Future Funding Required Total Project Cost** \$43,684,235

Comments None

SEABROOK (41712)

Route/Road US 1

Category INDIVIDUAL PROJECTS

Scope CAPACITY IMPROVEMENTS ON US 1 BETWEEN NEW ZEALAND ROAD AND THE HAMPTON FALLS TOWN LINE.

Total

Strategy TIER 2

Phase	Year	Funding	Program
Right of Way	2021	100,244	NON-PAR (other)
Right of Way	2021	100,244	None-Other
Construction	2023	1,249,330	NON-PAR (other)
Construction	2023	1,218,264	None-Other

\$2,668,081

Previous Funding \$300,000 **Current TYP Funding** \$2,668,081 **Future Funding Required** \$0 **Total Project Cost** \$2,968,081



8/12/2019

SEABROOK (42609)

Route/Road SEABROOK BRANCH RAIL CORRIDOR

Category INDIVIDUAL PROJECTS

Scope MULTI-USE PATH ON FORMER B & M RAILROAD

TRACKS.

Strategy TIER 6

Phase	Year	Funding	Program
Preliminary Engineering	2027	142,800	None-Other
Construction	2030	1,243,973	None-Other

Total \$1,386,773 **Previous Funding** \$0 **Current TYP Funding** \$1,386,773 **Future Funding Required** \$0 **Total Project Cost** \$1,386,773

Comments None

SEABROOK-HAMPTON (42710)

Route/Road NH 1A Category DEBT SERVICE

Scope DEBT SERVICE PROJECT FOR

SEABROOK-HAMPTON 15904

Strategy TIER 2

Phase	Year	Funding	Program	
Construction	2023	655,000	GARVEE-20	
Construction	2024	1,310,000	GARVEE-20	
Construction	2025	1,310,000	GARVEE-20	
Construction	2026	1,310,000	GARVEE-20	
Construction	2027	1,310,000	GARVEE-20	
Construction	2028	1,310,000	GARVEE-20	
Construction	2029	1,779,036	GARVEE-20	
Construction	2030	2,620,000	GARVEE-20	
	Total	\$11,604,036	Previous Funding	

Previous Funding \$0 **Current TYP Funding** \$11,604,036 **Future Funding Required** \$7,199,354 **Total Project Cost** \$18,803,390

Department of Transportation

2021 - 2030 Ten Year Plan

Pending Approval

8/12/2019

SHELBURNE (40363)

Route/Road US ROUTE 2

Category RED LIST BRIDGES

Scope BRIDGE REHABILITATION OF RED LIST BRIDGE

CARRYING US ROUTE 2 OVER PEA BROOK (BR NO

049/089)

Strategy TIER 2

			,	0.0,000
	Program	Funding	Year	Phase
	Bridg-T1-2-Rehab-Rcn	1,743,694	2022	Construction
\$30	Previous Funding	\$1,743,694	Total	
ş \$1,74	Current TYP Funding			
i	Future Funding Required			
t \$2,04	Total Project Cost			

Comments None

SHELBURNE (40551)

Route/Road NORTH ROAD Category BRIDGES

Scope BRIDGE REHABILITATION OF THE BRIDGE

CARRYING NORTH ROAD OVER ANDROSCOGGIN

Total

RIVER (BR NO 075/113)

Strategy TIER 4

Phase	Year	Funding	Program	
Preliminary Engineering	2024	245,694	Bridg-T3-4-Rehab-Rcn	_
Preliminary Engineering	2025	252,574	Bridg-T3-4-Rehab-Rcn	
Construction	2026	4,284,156	Bridg-T3-4-Rehab-Rcn	
				_

\$4,782,424

Previous Funding \$495,000
Current TYP Funding \$4,782,424
Future Funding Required \$0

Total Project Cost \$5,277,424



8/12/2019

SHELBURNE (42599)

Route/Road US 2 Category INDIVIDUAL PROJECTS

Scope CULVERT UPGRADES

Strategy TIER 2

Phase	Year	Funding	Program	
Preliminary Engineering	2025	442,004	None-Other	
Right of Way	2027	133,458	None-Other	
Construction	2029	2,045,025	None-Other	

\$2,620,488

Previous Funding \$0
Current TYP Funding \$2,620,488
Future Funding Required \$0
Total Project Cost \$2,620,488

Comments None

SOMERSWORTH (40646)

Route/Road NH 9 (HIGH STREET), BLACKWATER RD, INDIGO

HILL RD

Scope INTERSECTION SAFETY IMPROVEMENTS; NH

ROUTE 9, BLACKWATER ROAD, INDIGO HILL ROAD

Total

Total

Category INDIVIDUAL PROJECTS

Strategy TIER 2

Phase	Year	Funding	Program
Preliminary Engineering	2022	116,246	None-Highway
Right of Way	2023	140,414	None-Highway
Construction	2025	2,586,906	None-Highway
		2,000,000	

\$2,843,566

Previous Funding \$330,000
Current TYP Funding \$2,843,566
Future Funding Required \$0

Total Project Cost \$3,173,566



8/12/2019

SOMERSWORTH (41363)

Route/Road PORTIONS ON HIGH STREET, MEMORIAL DRIVE,

CEMETERY RD.

Scope CONST SIDEWALKS ON HIGH ST, MEMORIAL DR,

CEMETERY RD, UPGRADE CROSSWALK ACROSS

HIGH ST, CONST PATH

Strategy TIER 6

Category MANDATED FEDERAL

Phase	Year	Funding Pro	gram
Construction	2021	895,902 TA	*

Total \$895,902

Previous Funding \$152,402 **Current TYP Funding** \$895,902

Future Funding Required \$0

> **Total Project Cost** \$1,048,304

Comments None

SOMERSWORTH (41741)

Route/Road HIGHT STREET / ROUTE 108

Category MANDATED FEDERAL

Scope SIGNAL OPTIMIZATION ON HIGH STREET / ROUTE

108 CORRIDOR

Strategy TIER 2

Phase	Year	Funding	Program	
Construction 2021	2021	635,818	CMAQ *	
	Total	\$635,818	Previous Funding	\$80,250
			Current TYP Funding	\$635,818
			Future Funding Required	\$0
			Total Project Cost	\$716,068

Comments None

SOMERSWORTH (42627)

Route/Road HIGH STREET & WEST HIGH STRRET

Category INDIVIDUAL PROJECTS

Scope PEDESTRIAN IMPROVEMENTS TO CONNECT

SCHOOLS TO THE DOWNTOWN.

Strategy TIER 5

Phase	Year	Funding	Program	
Preliminary Engineering	2028	140,936	None-Other	
Construction	2030	1,340,455	None-Other	

Total \$1,481,391 **Previous Funding**

Current TYP Funding \$1,481,391 **Future Funding Required** \$0

Total Project Cost \$1,481,391

Comments None

\$0



8/12/2019

STATE CAPITAL BUDGET RAIL & AIRPORT ACQUISITION (41539)

Route/Road STATEWIDE Category INDIVIDUAL PROJECTS

Scope STATE CAPITAL BUDGET FUNDING FOR

ACQUISITION OF RAILROAD & AIRPORT

PROPERTIES

Phase Year **Funding Program** Right of Way 2021 56,540 None-Other **Total** \$56,540 **Previous Funding** \$276,108

> **Current TYP Funding** \$56,540 **Future Funding Required** \$0

Total Project Cost \$332.648

Comments None

STATEWIDE GUARDRAIL REPAIR (42444)

Route/Road BLUE STAR (I-95), F.E. EVERETT & SPAULDING

TURNPIKE

Scope CENTRAL AND EASTERN TURNPIKES

GUARDAIL/FENCE REPAIR ON AS NEEDED BASIS.

Category ROADSIDE

Total Project Cost

Strategy ALL TIERS

Strategy TIER 1

Phase	Year	Funding	Program		
Construction	2021	112,495	NON-PAR (other)		
	Total	\$112,495 Previous Funding	\$112,495	Previous Funding	\$113,495
			Current TYP Funding	\$112,495	
			Future Funding Required	\$0	

Comments None

STATEWIDE STRIPING (TURNPIKES) (41823)

Route/Road STATEWIDE Category PRESERVATION & MAINTENANCE

Scope STATEWIDE STRIPING (TURNPIKES) Strategy ALL TIERS

Phase	Year	Funding	Program	
Construction	2021	233,356	TRR *	
	Total	\$233,356	Previous Funding	\$153,000
			Current TYP Funding	\$233,356
			Future Funding Required	\$0
			Total Project Cost	\$386,356

Comments None

\$225,990



8/12/2019

STATEWIDE, RED LIST BRIDGES (40817)

Route/Road VARIOUS

Category RED LIST BRIDGES

Scope TO REHABILITATE AND RECONSTRUCT STATE RED

LIST BRIDGES

Total

Strategy ALL TIERS

2028	950,000	Other Fed Aid
2029	950,000	Other Fed Aid
2030	950,000	Other Fed Aid
2028	50,000	Other Fed Aid
2029	50,000	Other Fed Aid
2030	50,000	Other Fed Aid
	2029 2030 2028 2029	2029 950,000 2030 950,000 2028 50,000 2029 50,000

\$3,000,000

Previous Funding \$0
Current TYP Funding \$3,000,000
Future Funding Required \$0
Total Project Cost \$3,000,000

Comments None

STATEWIDE (28956)

Route/Road VARIOUS

Category MANDATED FEDERAL

Strategy ALL TIERS

Scope INSTALLATION OF CENTERLINE AND SHOULDER

RUMBLE STRIPS/STRIPES ALONG STATE

Total

ROADWAYS.

Phase	Year	Funding	Program
Preliminary Engineering	2023	23,900	HSIP *
Construction	2024	589,666	HSIP *
			11011

\$613,567

Previous Funding \$0
Current TYP Funding \$613,567
Future Funding Required \$0
Total Project Cost \$613,567



8/12/2019

STATEWIDE (40581)

Route/Road STATEWIDE Category AIRPORT

Scope PRESERVATION, MODERNIZATION, AND/OR EXPANSION OF AIRPORT FACILITIES; PLANNING

Strategy ALL TIERS

STU	DIES.
-----	-------

Phase	Year	Funding	Program
Other	2021	154,200	Airport Improvement
Other	2022	158,518	Airport Improvement
Other	2023	162,956	Airport Improvement
Other	2024	744,529	Airport Improvement
Other	2025	172,209	Airport Improvement
Other	2026	177,031	Airport Improvement
Other	2027	181,988	Airport Improvement
Other	2028	187,084	Airport Improvement
Other	2029	192,322	Airport Improvement
Other	2030	197,707	Airport Improvement

\$2,328,544

\$0	Previous Funding
\$2,328,544	Current TYP Funding
\$0	Future Funding Required
\$2,328,544	Total Project Cost

Comments None

STATEWIDE (40843)

Route/Road VARIOUS

Category MANDATED FEDERAL

Scope INSTALLATION OF CENTERLINE AND SHOULDER RUMBLE STRIPES ALONG STATE ROADWAYS.

Total

Strategy ALL TIERS

Phase	Year	Funding	Program	
Preliminary Engineering	2021	22,616	HSIP *	
Construction	2021	542,784	HSIP *	
	Total	\$565,400	Previous Funding	 \$0

Tatal Duals at Oast	\$505.400
Future Funding Required	\$0
Current TYP Funding	\$565,400
Previous Funding	\$0

Total Project Cost \$565,400



8/12/2019

STATEWIDE (40844)

Route/Road VARIOUS

Category MANDATED FEDERAL

Scope INSTALLATION OF CENTERLINE AND SHOULDER RUMBLE STRIPES ALONG STATE ROADWAYS.

Total

Total

Strategy ALL TIERS

Phase	Year	Funding	Program
Preliminary Engineering	2022	23,249	HSIP *
Construction	2022	557,982	HSIP *

\$581,231

Previous Funding \$0
Current TYP Funding \$581,231
Future Funding Required \$0
Total Project Cost \$581,231

Comments None

STATEWIDE (40845)

Route/Road VARIOUS

Category MANDATED FEDERAL

Scope INSTALLATION OF CENTERLINE AND SHOULDER RUMBLE STRIPES ALONG STATE ROADWAYS.

Strategy ALL TIERS

Phase	Year	Funding	Program
Preliminary Engineering	2023	23,900	HSIP *
Construction	2023	573,605	HSIP *

\$597,506

Previous Funding \$0
Current TYP Funding \$597,506
Future Funding Required \$0
Total Project Cost \$597,506



8/12/2019

STATEWIDE (40915)

Phase

Route/Road TIER 1 ROADWAYS

Category ROADSIDE

Scope EXIT SIGN RENUMBERING ALONG TIER 1

HIGHWAYS TO COMPLY WITH MUTCD.

Year

Strategy TIER 1

	Total	\$952,754	Previous Funding Current TYP Funding	\$0 \$952.754
Construction	2023	836,508	None-Highway	
Preliminary Engineering	2022	116,246	None-Highway	

Program

Funding

Current TYP Funding **Future Funding Required** \$0

Total Project Cost \$952,754

Comments None

STATEWIDE-SPR (26962U)

Route/Road VARIOUS Category INDIVIDUAL PROJECTS

Scope IMPROVED PRACTICES FOR DETERMINING THE

INFILTRATION CHARACTERISTICS OF SOILS FOR

STORMWATER BMPS

Phase	Year	Funding	Program	
State Planning Research	2021	18,965	SPR2	
	Total	\$18,965	Previous Funding	\$104,545
			Current TYP Funding	\$18,965

Future Funding Required \$0 **Total Project Cost** \$123,510

Comments None

STATEWIDE-SPR (26962W)

Route/Road NH 16 Category INDIVIDUAL PROJECTS

Scope LOG JAM MONITORING

Strategy TIER 2

Total Project Cost

Strategy ALL TIERS

Phase	Year	Funding	Program	
State Planning Research	2021	11,303	SPR2	
State Planning Research	2022	5,812	SPR2	
	Total	\$17,116	Previous Funding	\$93,471
			Current TYP Funding	\$17,116
			Future Funding Required	\$0

Comments None

\$110,587



8/12/2019

STATEWIDE-SPR (26962Y)

Route/Road VARIOUS

Category ROADSIDE

Scope ASSESSMENT OF EMBEDDED CULVERT LOW

Strategy ALL TIERS

FLOW HYDRAULICS

Phase	Year	Funding	Program	
State Planning Research	2021	12,646	SPR2	
	Total	\$12,646	Previous Funding	\$69,706
			Current TYP Funding	\$12,646
			Future Funding Required	\$0
			Total Project Cost	\$82,352

Comments None

STATEWIDE-SPR (26962Z)

Route/Road VARIOUS Category ROADSIDE

Scope USE OF SMART ROCKS TO IMPROVE SLOPE

DESIGN

Strategy ALL TIERS

Phase	Year	Funding	Program	
State Planning Research	2021	17,004	SPR2	
	Total	\$17,004	Previous Funding	\$93,733
			Current TYP Funding	\$17,004
			Future Funding Required	\$0

Total Project Cost \$110,737



8/12/2019

STATEWIDE (WLDFL)

Route/Road VARIOUS Category ROADSIDE

Scope NATIVE WILDFLOWER AND LILAC PLANTINGS. STATEWIDE

Strategy ALL TIERS

Phase	Year	Funding	Program	
Preliminary Engineering	2021	10,000	NON-PAR (other)	
Preliminary Engineering	2022	10,000	NON-PAR (other)	
Preliminary Engineering	2023	10,000	NON-PAR (other)	
Preliminary Engineering	2024	10,000	NON-PAR (other)	
Preliminary Engineering	2025	10,000	NON-PAR (other)	
Preliminary Engineering	2026	10,000	NON-PAR (other)	
Preliminary Engineering	2027	10,000	NON-PAR (other)	
Preliminary Engineering	2028	10,000	NON-PAR (other)	
Preliminary Engineering	2029	10,000	NON-PAR (other)	
Preliminary Engineering	2030	10,000	NON-PAR (other)	
Construction	2021	40,000	NON-PAR (other)	
Construction	2022	40,000	NON-PAR (other)	
Construction	2023	40,000	NON-PAR (other)	
Construction	2024	40,000	NON-PAR (other)	
Construction	2025	40,000	NON-PAR (other)	
Construction	2026	40,000	NON-PAR (other)	
Construction	2027	40,000	NON-PAR (other)	
Construction	2028	40,000	NON-PAR (other)	
Construction	2029	40,000	NON-PAR (other)	
Construction	2030	40,000	NON-PAR (other)	
	Total	\$500,000	Previous Funding	\$200,000

 Previous Funding
 \$200,000

 Current TYP Funding
 \$500,000

 Future Funding Required
 \$0

 Total Project Cost
 \$700,000



8/12/2019

STRATHAM (41711)

Route/Road NH108/BUNKER HILL AVENUE

Category INDIVIDUAL PROJECTS

Scope SIGNALIZATION, TURN LANES AND INTERSECTION

REALIGNMENT AT THE NH108/ BUNKER HILL

Total

Total

INTERSECTION.

	• • • •			
Phase	Year	Funding	Program	
Preliminary Engineering	2023	89,626	None-Other	
Preliminary Engineering	2025	31,572	None-Other	
Right of Way	2025	63,143	None-Other	
Construction	2028	1,098,718	None-Other	

 \$1,283,059
 Previous Funding
 \$0

 Current TYP Funding
 \$1,283,059

 Future Funding Required
 \$0

 Total Project Cost
 \$1,283,059

Strategy TIER 2

Comments None

SUGAR HILL (24218)

Route/Road CRANE HILL ROAD

Category RED LIST BRIDGES

Scope REPLACE CRANE HILL RD BRIDGE OVER GALE

RIVER-BR. #202/128

Strategy TIER 5

Phase	Year	Funding	Program	
Preliminary Engineering	2022	158,518	SAB *	
Right of Way	2022	5,284	SAB *	
Construction	2022	995,299	SAB *	
Construction	2023	1,158,964	SAB *	

\$2,318,064

Previous Funding \$0
Current TYP Funding \$2,318,064
Future Funding Required \$0
Total Project Cost \$2,318,064



8/12/2019

SURRY (41470)

Route/Road NH 12 Category BRIDGES

Scope ADDRESS BRIDGE CARRYING NH 12 OVER NHRR (ABD) IN THE TOWN OF SURRY (082/040)

Total

Total

Strategy TIER 2

Phase	Year	Funding	Program
Preliminary Engineering	2021	84,810	Bridg-T1-2-Rehab-Rcn
Construction	2023	896,259	Bridg-T1-2-Rehab-Rcn

 \$981,069
 Previous Funding
 \$82,500

 Current TYP Funding
 \$981,069

 Future Funding Required
 \$0

 Total Project Cost
 \$1,063,569

Comments None

SUTTON - NEW LONDON (40511)

Route/Road I-89 Category INTERSTATE MAINTENANCE

Scope PAVEMENT JOINT NORTH OF EXIT 10 TO PAVEMENT JOINT AT EXIT 11. INCLUDES EXIT 11

Strategy TIER 1

Phase	Year	Funding	Program
Preliminary Engineering	2021	178,380	Pave-T1-Rehab
Preliminary Engineering	2022	122,250	Pave-T1-Rehab
Right of Way	2021	59,461	Pave-T1-Rehab
Right of Way	2022	61,125	Pave-T1-Rehab
Construction	2023	3,770,201	Pave-T1-Rehab
Construction	2024	3,875,767	Pave-T1-Rehab

\$8,067,184

Previous Funding \$0
Current TYP Funding \$8,067,184
Future Funding Required \$0
Total Project Cost \$8,067,184



8/12/2019

SUTTON (41466)

Route/Road I-89 NB Category BRIDGES

Scope BRIDGE REHAB, BRIDGE CARRYING I-89 NB OVER

Total

Strategy TIER 1

NH 114 IN THE TOWN OF	SUTTON (109/145)

Phase	Year	Funding	Program
Preliminary Engineering	2021	226,160	Bridg-T1-2-Rehab-Rcn
Preliminary Engineering	2022	116,246	Bridg-T1-2-Rehab-Rcn
Construction	2023	1,792,517	Bridg-T1-2-Rehab-Rcn

\$2,134,923

\$0	Previous Funding
\$2,134,923	Current TYP Funding
\$0	Future Funding Required
\$2,134,923	Total Project Cost

Comments None

SUTTON (42419)

Route/Road I-89 Category PRESERVATION & MAINTENANCE

Scope REHABILITATE FROM MM 24.2 TO MM 28.7 INCLUDING THE RAMPS FOR EXIT 10

Strategy TIER 1

Phase	Year	Funding Program	
	2221		

			Current TYP Funding	\$17,190,250
	Total	\$17,190,250	Previous Funding	\$440,000
Construction	2025	8,713,795	Pave-T1-Rehab	
Construction	2024	8,476,454	Pave-T1-Rehab	_

Current TYP Funding \$17,190,250
Future Funding Required \$0

Total Project Cost \$17,630,250



8/12/2019

SWANZEY (27692)

Route/Road NH ROUTE 32

Category RED LIST BRIDGES

Scope ADDRESS RED LIST BRIDGE (149/072) CARRYING

NH ROUTE 32 OVER MARTIN BROOK IN THE TOWN

OF SWANZEY

Strategy TIER 3

Phase	Year	Funding	Program	
Construction	2022	1,511,201	Bridg-T3-4-Rehab-Rcn	
	Total	\$1,511,201	Previous Funding	\$350,000
			Current TYP Funding	\$1,511,201
			Future Funding Required	\$0
			Total Project Cost	\$1,861,201

Comments None

SWANZEY (41403)

Route/Road CHRISTIAN HILL ROAD OVER NHRR

Category BRIDGES

Scope BRIDGE REPLACEMENT-CHRISTIAN HILL ROAD

OVER NHRR-BR. #098/122

Strategy TIER 5

Phase	Year	Funding	Program
Preliminary Engineering	2024	195,320	SAB *
Right of Way	2024	51,400	SAB *
Construction	2024	699,039	SAB *
Construction	2025	699,040	SAB *

Total \$1,644,801

Previous Funding \$0
Current TYP Funding \$1,644,801
Future Funding Required \$0

Total Project Cost \$1,644,801



8/12/2019

SWANZEY (42511)

Route/Road ASHUELOT TRAIL CHESHIRE TRAIL

Category MANDATED FEDERAL

Strategy TIER 6

Scope CONSTRUCT MULTI-USE PATH ON ABANDONED

RAIL CORRIDORS ASHUELOT TRAIL AND IMPROVE

Total

CHESHIRE TRAIL

OTTE OTTE T	1 V VIL		
Phase	Year	Funding	Program
Preliminary Engineering	2021	25,700	TA *
Right of Way	2021	1,028	TA *
Construction	2025	773,794	TA *

\$800,522

Previous Funding \$50,000 **Current TYP Funding** \$800,522 **Future Funding Required Total Project Cost** \$850,522

Comments None

TAMWORTH (41434)

Route/Road NH ROUTE 113A

Category RED LIST BRIDGES

Strategy TIER 4

Scope ADDRESS RED LIST BRIDGE CARRYING NH 113A

OVER SWIFT RIVER IN THE TOWN OF TAMWORTH

(061/091)

Phase	Year	Funding	Program
Preliminary Engineering	2021	113,080	Bridg-T3-4-Rehab-Rcn
Construction	2023	1,195,011	Bridg-T3-4-Rehab-Rcn

\$1,308,091 Total **Previous Funding** \$110,000 **Current TYP Funding** \$1,308,091 **Future Funding Required** \$0

> **Total Project Cost** \$1,418,091



8/12/2019

THORNTON (40613)

Route/Road NH 49 Category RED LIST BRIDGES

Scope DECK REPLACEMENT AND SCOUR PROTECTION

FOR THE BRIDGE CARRYING NH 49 OVER MAD

RIVER (BR NO 239/152)

Strategy TIER 3

Phase	Year	Funding	Program	
Preliminary Engineering	2021	226,160	Bridg-T3-4-Rehab-Rcn	
Construction	2024	4,913,887	Bridg-T3-4-Rehab-Rcn	

 Total
 \$5,140,047
 Previous Funding
 \$450,000

 Current TYP Funding
 \$5,140,047

 Future Funding Required
 \$0

 Total Project Cost
 \$5,590,047

Comments None

TILTON (42600)

Route/Road MAIN/SCHOOL STREET Category INDIVIDUAL PROJECTS

Scope INTERSECTION SAFETY IMPROVEMENTS

Total

(ROUNDABOUT)

Strategy TIER 2

Preliminary Engineering 2024	614,236	Nama Othan
	•	None-Other
Right of Way 2027	333,645	None-Other
Construction 2029	1,496,544	None-Other

\$2,444,425

Previous Funding \$0
Current TYP Funding \$2,444,425
Future Funding Required \$619,123
Total Project Cost \$3,063,548

Department of Transportation

2021 - 2030 Ten Year Plan

Pending Approval

8/12/2019

TROY (40370)

Route/Road NH ROUTE 12

Category RED LIST BRIDGES

Scope BRIDGE REPLACEMENT OF BRIDGE CARRYING NH 12 OVER S BRANCH ASHUELOT RIVER (BR NO Strategy TIER 2

089/114)

Phase	Year	Funding	Program
Right of Way	2021	108,110	Bridg-T1-2-Rehab-Rcn
Construction	2023	3,427,456	Bridg-T1-2-Rehab-Rcn

\$936,814	Previous Funding	\$3,535,566
\$3,535,566	Current TYP Funding	
\$0	Future Funding Required	
\$4,472,380	Total Project Cost	

Strategy TIER 2

Comments None

TROY (40371)

Route/Road NH ROUTE 12

Category RED LIST BRIDGES

Scope BRIDGE REPLACEMENT OF THE BRIDGE (BR NO

096/091) CARRYING NH ROUTE 12 OVER NHRR

Total

Total

(ABD)

Phase	Year	Funding	Program
Preliminary Engineering	2021	118,921	Bridg-T1-2-Rehab-Rcn
Construction	2023	5,026,936	Bridg-T1-2-Rehab-Rcn

\$5,145,857

Previous Funding \$1,004,204
Current TYP Funding \$5,145,857
Future Funding Required \$0

Total Project Cost \$6,150,061



8/12/2019

WALPOLE, NH - ROCKINGHAM, VT (41720)

Route/Road BRIDGE STREET

Category RED LIST BRIDGES

Scope VILAS BRIDGE REHABILITATION OVER THE

Strategy TIER 4

CONNECTICUT RIVER.

Phase	Year	Funding	Program
Preliminary Engineering	2023	478,005	Bridg-T3-4-Rehab-Rcn
Preliminary Engineering	2023	434,550	NON-PAR (other)
Right of Way	2026	32,456	Bridg-T3-4-Rehab-Rcn
Right of Way	2026	29,505	NON-PAR (other)
Construction	2028	4,783,571	Bridg-T3-4-Rehab-Rcn
Construction	2029	4,470,464	NON-PAR (other)

 Total
 \$10,228,550
 Previous Funding
 \$0

 Current TYP Funding
 \$10,228,550

 Future Funding Required
 \$0

 Total Project Cost
 \$10,228,550

Comments 50% funding needed from other sources.

WARNER - SUTTON (15747)

Route/Road I-89

Category INTERSTATE MAINTENANCE

Scope PAVEMENT REHAB FROM MM 20.5 TO MM 24.2

Strategy TIER 1

Phase	Year	Funding	Program	
Construction	2021	15,076,956	Pave-T1-Rehab	
	Total	\$15,076,956	Previous Funding	\$495,000
			Current TYP Funding	\$15,076,956
			Future Funding Required	\$0
			Total Project Cost	\$15.571.956

8/12/2019

WARNER (15907)

Route/Road NH 127 Category RED LIST BRIDGES

Scope NH 127 OVER WARNER RIVER - BRIDGE

REPLACEMENT

Strategy TIER 3

Phase	Year	Funding	Program	
Construction	2021	2,091,980	Bridg-T3-4-Rehab-Rcn	
	Total	\$2,091,980	Previous Funding	\$324,500
			Current TYP Funding	\$2,091,980
			Future Funding Required	\$0
			Total Project Cost	\$2,416,480

Comments None

WARNER (40622)

Route/Road NH 103 Category RED LIST BRIDGES

Scope DECK REPLACEMENT FOR THE RED LIST BRIDGE

CARRYING NH 103 OVER I-89 NB (BR NO 202/136)

Strategy TIER 3

Phase	Year	Funding	Program	
Construction	2023	1,195,011	Bridg-T3-4-Rehab-Rcn	
	Total	\$1,195,011	Previous Funding	\$250,000
			Current TYP Funding	\$1,195,011
			Future Funding Required	\$0
			Total Project Cost	\$1,445,011



8/12/2019

WEARE (14338)

Route/Road LULL ROAD OVER PEACOCK BROOK

Category BRIDGES

Scope BRIDGE REPLACEMENT-LULL RD OVER PEACOCK

Strategy TIER 5

BROOK - BR. #082/045

Phase	Year	Funding	Program
Preliminary Engineering	2026	111,680	SAB *
Right of Way	2026	5,584	SAB *
Construction	2026	106,095	SAB *
Construction	2027	106,095	SAB *

\$329,453

Previous Funding \$0
Current TYP Funding \$329,453
Future Funding Required \$0
Total Project Cost \$329,453

Comments None

WEARE (41471)

Route/Road NH 77 Category BRIDGES

Scope ADDRESS BRIDGE CARRYING NH 77 OVER CANAL 2

Total

Total

Strategy TIER 4

CHOATE BROOK IN THE TOWN OF WEARE

(159/178)

Phase	Year	Funding	Program
Preliminary Engineering	2022	116,246	Bridg-T3-4-Rehab-Rcn
Preliminary Engineering	2024	122,847	Bridg-T3-4-Rehab-Rcn
Preliminary Engineering	2026	129,823	Bridg-T3-4-Rehab-Rcn
Preliminary Engineering	2027	266,916	Bridg-T3-4-Rehab-Rcn
Construction	2028	3,429,870	Bridg-T3-4-Rehab-Rcn

\$4,065,702

Previous Funding \$0
Current TYP Funding \$4,065,702
Future Funding Required \$0
Total Project Cost \$4,065,702



8/12/2019

WEBSTER (40810)

Route/Road CLOTHESPIN BRIDGE ROAD OVER BLACKWATER

RIVER

Scope BRIDGE REPLACEMENT-CLOTHESPIN BRIDGE

ROAD OVER BLACKWATER RIVER-BR. #121/103

Total

Category BRIDGES

Strategy TIER 5

Phase	Year	Funding	Program
Preliminary Engineering	2024	281,539	SAB *
Right of Way	2024	16,295	SAB *
Construction	2024	869,099	SAB *
Construction	2025	869,099	SAB *

 \$2,036,033
 Previous Funding
 \$0

 Current TYP Funding
 \$2,036,033

 Future Funding Required
 \$0

 Total Project Cost
 \$2,036,033

Strategy TIER 3

Comments None

WEBSTER (41429)

Route/Road NH ROUTE 127

Category RED LIST BRIDGES

Scope ADDRESS RED LIST BRIDGE CARRYING NH 127

OVER BLACKWATER RIVER IN THE TOWN OF

WEBSTER (099/123)

Phase	Year	Funding	Program
Preliminary Engineering	2021	310,970	Bridg-T3-4-Rehab-Rcn
Preliminary Engineering	2022	232,492	Bridg-T3-4-Rehab-Rcn
Right of Way	2022	116,246	Bridg-T3-4-Rehab-Rcn
Construction	2022	3,487,387	Bridg-T3-4-Rehab-Rcn

 Total
 \$4,147,096
 Previous Funding
 \$137,500

 Current TYP Funding
 \$4,147,096

 Future Funding Required
 \$0

 Total Project Cost
 \$4,284,596



8/12/2019

WHITEFIELD (16025)

Route/Road HAZEN ROAD

Category BRIDGES

Scope BRIDGE REHABILITATION-HAZEN RD OVER JOHNS

Total

Strategy TIER 5

RIVER-BR. #159/098

Phase	Year	Funding	Program
Preliminary Engineering	2022	34,874	SAB *
Right of Way	2022	5,284	SAB *
Construction	2022	78,477	SAB *
Construction	2023	121,956	SAB *

\$240,591

Previous Funding \$0
Current TYP Funding \$240,591
Future Funding Required \$0
Total Project Cost \$240,591

Comments None

WHITEFIELD (40578)

Route/Road MT. WASHINGTON REGIONAL AIRPORT

Category AIRPORT

Scope PRESERVATION, MODERNIZATION, AND/OR EXPANSION OF AIRPORT FACILITIES; PLANNING

Strategy ALL TIERS

STUDIES.

Phase	Year	Funding	Program	
Other	2021	542,556	Airport Improvement	
Other	2022	352,261	Airport Improvement	
Other	2023	543,187	Airport Improvement	
Other	2024	62,045	Airport Improvement	
Other	2025	287,016	Airport Improvement	
Other	2027	606,627	Airport Improvement	
Other	2028	623,613	Airport Improvement	
Other	2029	1,068,456	Airport Improvement	
Other	2030	1,464,497	Airport Improvement	
	Total	\$5,550,257	Previous Funding	\$0

Previous Funding \$0
Current TYP Funding \$5,550,257
Future Funding Required \$0
Total Project Cost \$5,550,257



8/12/2019

WHITEFIELD (41582)

Route/Road LANCASTER RD

Category INDIVIDUAL PROJECTS

Scope ROADWAY RECON & SAFETY IMPROVEMENTS

Strategy TIER 2

Phase	Year	Funding	Program	
Preliminary Engineering	2022	116,246	None-Highway	
Preliminary Engineering	2025	94,715	None-Highway	
Right of Way	2025	6,314	None-Highway	
Construction	2027	3,416,524	None-Highway	
	Total	\$3,633,800	Previous Funding	\$0

Previous Funding \$0 **Current TYP Funding** \$3,633,800 **Future Funding Required** \$0 **Total Project Cost** \$3,633,800

Comments None

WILTON - MILFORD - AMHERST - BEDFORD (13692D)

Route/Road NH 101 Category INDIVIDUAL PROJECTS

Scope TRAFFIC AND SAFETY IMPROVEMENTS

CONSISTENT WITH THE INTENT OF THE 2002

CORRIDOR STUDY

Strategy TIER 1

Phase	Year	Funding	Program	
Preliminary Engineering	2021	478,603	Other Fed Aid	
Construction	2022	2,895,720	Other Fed Aid	
Construction	2023	4,182,540	Other Fed Aid	
	Total	\$7,556,863	Previous Funding	\$1,375,000
			Command TVD Founding	67 FFC 0C 0

0 **Current TYP Funding** \$7,556,863 **Future Funding Required** \$0 **Total Project Cost** \$8,931,863

8/12/2019

WILTON (15767)

Department of Transportation

Route/Road KING BROOK ROAD

Category RED LIST BRIDGES

Scope BRIDGE REHABILITATION-KING BROOK RD OVER

KING BROOK-BR. #074/060

Strategy TIER 5

Phase	Year	Funding	Program	
Construction	2021	531,887	SAB *	
	Total	\$531,887	Previous Funding	\$652,400
			Current TYP Funding	\$531,887
			Future Funding Required	\$0
			Total Project Cost	\$1,184,287

Comments None

WILTON (15768)

Route/Road OLD COUNTY FARM ROAD

Category BRIDGES

Scope BRIDGE REPLACEMENT-OLD COUNTY FARM RD

OVER BLOOD BROOK-BR. #060/118

Strategy TIER 5

Phase	Year	Funding	Program
Preliminary Engineering	2027	51,663	SAB *
Right of Way	2027	5,740	SAB *
Construction	2027	195,170	SAB *
Construction	2028	195,000	SAB *

Total \$447,573 Previous Funding \$0

Current TYP Funding \$447,573

Future Funding Required \$0

Total Project Cost \$447,573

ψ++1,01



8/12/2019

WILTON (26201)

Route/Road STAGE COACH ROAD

Category RED LIST BRIDGES

Scope BRIDGE REPLACEMENT-STAGE COACH RD OVER

Strategy TIER 5

BURTON POND-BR. #086/142

Phase	Year	Funding	Program
Preliminary Engineering	2021	99,716	SAB *
Right of Way	2021	6,682	SAB *
Construction	2021	81,212	SAB *
Construction	2022	193,391	SAB *

\$381,001 **Previous Funding** \$0 \$381,001 **Current TYP Funding Future Funding Required** \$0 **Total Project Cost** \$381,001

Comments None

WINDHAM (40665)

Route/Road NH 28 AND ROULSTON ROAD

Category INDIVIDUAL PROJECTS

Scope INTERSECTION IMPROVEMENTS, ROULSTON ROAD

Total

Total

Strategy TIER 2

AND NH ROUTE 28 (ROCKINGHAM ROAD)

Phase	Year	Funding	Program
Preliminary Engineering	2022	87,185	None-Highway
Preliminary Engineering	2023	20,913	None-Highway
Preliminary Engineering	2024	30,712	None-Highway
Right of Way	2025	11,050	None-Highway
Construction	2026	1,390,893	None-Highway

\$1,540,752 **Previous Funding** \$0 **Current TYP Funding** \$1,540,752 **Future Funding Required** \$0 **Total Project Cost** \$1,540,752



8/12/2019

WINDHAM (41632)

Route/Road CASTLE HILL ROAD OVER BEAVER BROOK

Category RED LIST BRIDGES

Scope BRIDGE REPLACEMENT-CASTLE HILL RD OVER

BEAVER BROOK-BR. #057/051

Strategy TIER 4

Phase	Year	Funding	Program	
Construction	Construction 2021 308,400 S	SAB *		
	Total	\$308,400	Previous Funding	\$314,412
			Current TYP Funding	\$308,400
			Future Funding Required	\$0
			Total Project Cost	\$622,812

Comments None

WOLFEBORO (29615)

Route/Road NH 28 Category INDIVIDUAL PROJECTS

Scope IMPROVEMENTS FROM NH 109 TO ALTON TOWN

Strategy TIER 2

LINE

Phase	Year	Funding	Program	
Right of Way	2022	668,416	None-Highway	
Construction	2024	9,012,766	None-Highway	
	Total	\$9,681,182	Previous Funding	\$905,567

Current TYP Funding \$9,681,182
Future Funding Required \$0

Total Project Cost \$10,586,749

Comments None

WOODSTOCK (27713)

Route/Road NH ROUTE 175

Category RED LIST BRIDGES

Scope BRIDGE REHAB OF RED LIST BRIDGE CARRYING

NH 175 OVER PEMIGEWASSET RIVER (177/148)

Strategy TIER 3

Phase	Year	Funding	Program	
Construction	2024	3,685,415	Bridg-T3-4-Rehab-Rcn	
	Total	\$3.685.415	Previous Funding	\$950.000

Current TYP Funding \$3,685,415

Future Funding Required \$0

Total Project Cost \$4,635,415



8/12/2019

\$1,088,670

WOODSTOCK-LINCOLN (42534)

Route/Road NH 175 & I-93 SB AND NB & I-93 RAMP

Category RED LIST BRIDGES

Scope SCOUR REPAIRS AT WOODSTOCK 195/093 (NH175

OVER PEMI) AND SCOUR PROTECTION AT 3 I-93

BRS. IN LINCOLN

Strategy TIER 3

Phase	Year	Funding	Program	
Construction	2021	593,670	Bridg-T1-2-Main-Pres	
	Total	\$593,670	Previous Funding	\$495,000
			Current TYP Funding	\$593,670
			Future Funding Required	\$0

Comments None

PROGRAM (STATEWIDE PROGRAMMATIC) (NSTI)

Route/Road NATIONAL SUMMER TRANSPORTATION INSTITUTE Category INDIVIDUAL PROJECTS

Scope PROGRAMMATIC PROJECT AS A COOPERATIVE

PROJECT AGREEMENT (CPA) WITH THE

UNIVERSITY OF NEW HAMPSHIRE.

Strategy	ALL	HERS

Total Project Cost

Phase	Year	Funding	Program
Other	2021	20,000	NSTI
Other	2022	20,000	NSTI
Other	2023	50,000	NSTI
Other	2024	50,000	NSTI
Other	2025	50,000	NSTI
Other	2026	50,000	NSTI
Other	2027	50,000	NSTI
Other	2028	50,000	NSTI
Other	2029	50,000	NSTI
Other	2030	50,000	NSTI
	Total	\$440,000	

None Comments



8/12/2019

PROGRAM (STATEWIDE PROGRAMMATIC) (ADA)

Route/Road VARIOUS Category ROADSIDE

Scope UPGRADES TO SIDE WALKS, CURB RAMPS, AND SIGNALS TO BE COMPLIANT WITH ADA LAWS.

Strategy ALL TIERS

Phase	Year	Funding	Program
Preliminary Engineering	2021	70,000	ADA-Trans
Preliminary Engineering	2023	70,000	ADA-Trans
Preliminary Engineering	2025	70,000	ADA-Trans
Preliminary Engineering	2027	70,000	ADA-Trans
Preliminary Engineering	2029	70,000	ADA-Trans
Right of Way	2021	10,000	ADA-Trans
Right of Way	2023	10,000	ADA-Trans
Right of Way	2025	10,000	ADA-Trans
Right of Way	2027	10,000	ADA-Trans
Right of Way	2029	10,000	ADA-Trans
Construction	2022	340,000	ADA-Trans
Construction	2024	340,000	ADA-Trans
Construction	2026	340,000	ADA-Trans
Construction	2028	340,000	ADA-Trans
Construction	2030	340,000	ADA-Trans
	T-4-1	£0.400.000	

Total \$2,100,000



8/12/2019

PROGRAM (STATEWIDE PROGRAMMATIC) (AIR)

Route/Road VARIOUS AIRPORTS

Category AIRPORT

Scope AIRPORT IMPROVEMENT AND MAINTENANCE PROJECTS FUNDED BY THE AIRWAY

Strategy ALL TIERS

TOLL(AVIATION FUEL FEE)

Phase	Year	Funding	Program
Other	2021	225,000	AIR
Other	2022	225,000	AIR
Other	2023	225,000	AIR
Other	2024	225,000	AIR
Other	2025	225,000	AIR
Other	2026	225,000	AIR
Other	2027	225,000	AIR
Other	2028	225,000	AIR
Other	2029	225,000	AIR
Other	2030	225,000	AIR
	Total	\$2,250,000	

Comments None

PROGRAM (STATEWIDE PROGRAMMATIC) (BET-BMT-BD)

Route/Road VARIOUS Category BRIDGES

Scope PRESERVATION OF STATE OWNED BRIDGES

Strategy ALL TIERS

Construction	2021	1,088,800	BET-BMT-BD
Construction	2022	1,500,000	BET-BMT-BD
Construction	2023	1,500,000	BET-BMT-BD
Construction	2024	1,500,000	BET-BMT-BD
Construction	2025	1,500,000	BET-BMT-BD
Construction	2026	1,500,000	BET-BMT-BD
Construction	2027	1,500,000	BET-BMT-BD
Construction	2028	1,500,000	BET-BMT-BD
Construction	2029	1,500,000	BET-BMT-BD
Construction	2030	1,500,000	BET-BMT-BD

Total \$14,588,800



8/12/2019

PROGRAM (STATEWIDE PROGRAMMATIC) (BET-BMT-HQ)

Route/Road VARIOUS BRIDGE SITE STATEWIDE

Category BRIDGES

Strategy ALL TIERS

Scope STATEWIDE BETTERMENT PROGRAM FOR BRIDGE

PRESERVATION, REHABILITATION AND

RECONSTRUCTION

Phase	Year	Funding	Program
Construction	2021	750,000	BET-BMT-HQ
Construction	2022	750,000	BET-BMT-HQ
Construction	2023	750,000	BET-BMT-HQ
Construction	2024	750,000	BET-BMT-HQ
Construction	2025	750,000	BET-BMT-HQ
Construction	2026	750,000	BET-BMT-HQ
Construction	2027	750,000	BET-BMT-HQ
Construction	2028	750,000	BET-BMT-HQ
Construction	2029	750,000	BET-BMT-HQ
Construction	2030	750,000	BET-BMT-HQ
	Total	\$7,500,000	

Comments

None

PROGRAM (STATEWIDE PROGRAMMATIC) (BET-DRG-HQ)

Route/Road ALL STATE HIGHWAYS

Category ROADSIDE

Scope INCLUDES DRAINAGE STRUCTURE REPAIR OR REPLACEMENT ON ALL STATE HIGHWAYS.

Strategy ALL TIERS

Phase	Year	Funding	Program
Construction	2021	500,000	BET-DRG-HQ
Construction	2022	500,000	BET-DRG-HQ
Construction	2023	500,000	BET-DRG-HQ
Construction	2024	500,000	BET-DRG-HQ
Construction	2025	500,000	BET-DRG-HQ
Construction	2026	500,000	BET-DRG-HQ
Construction	2027	500,000	BET-DRG-HQ
Construction	2028	500,000	BET-DRG-HQ
Construction	2029	500,000	BET-DRG-HQ
Construction	2030	500,000	BET-DRG-HQ
		4	

Total

\$5,000,000



8/12/2019

PROGRAM (STATEWIDE PROGRAMMATIC) (BET-FA-HQ)

Route/Road BETTERMENT Category INDIVIDUAL PROJECTS

Scope WORK THAT IS TO BE COMPLETED BY MEANS OF

FORCE ACCOUNT INCLUDING SMALL

Strategy ALL TIERS

EMERGENCIES & UNPLANNED WORK

Phase	Year	Funding	Program
Construction	2021	1,200,000	BET-FA-HQ
Construction	2022	1,200,000	BET-FA-HQ
Construction	2023	1,200,000	BET-FA-HQ
Construction	2024	1,200,000	BET-FA-HQ
Construction	2025	1,200,000	BET-FA-HQ
Construction	2026	1,200,000	BET-FA-HQ
Construction	2027	1,200,000	BET-FA-HQ
Construction	2028	1,200,000	BET-FA-HQ
Construction	2029	1,200,000	BET-FA-HQ
Construction	2030	1,200,000	BET-FA-HQ
	Total	\$12,000,000	

None Comments

PROGRAM (STATEWIDE PROGRAMMATIC) (BET-RL-1)

Route/Road STATE HIGHWAYS IN D1 Category PRESERVATION & MAINTENANCE

Scope PAVEMENT LEVELING OF HIGHWAYS IN ADVANCE OF RESURFACING THE NEXT FISCAL YEAR AND

Strategy TIER 1

FROST HEAVE DAMAGE

Phase	Year	Funding	Program
Construction	2021	400,000	BET-RL-1
Construction	2022	400,000	BET-RL-1
Construction	2023	400,000	BET-RL-1
Construction	2024	400,000	BET-RL-1
Construction	2025	400,000	BET-RL-1
Construction	2026	400,000	BET-RL-1
Construction	2027	400,000	BET-RL-1
Construction	2028	400,000	BET-RL-1
Construction	2029	400,000	BET-RL-1
Construction	2030	400,000	BET-RL-1
	Total	\$4.000.000	

\$4,000,000

Comments None

Includes inflation and indirects using program



8/12/2019

PROGRAM (STATEWIDE PROGRAMMATIC) (BET-RL-2)

Route/Road STATE HIGHWAYS IN D2

Category PRESERVATION & MAINTENANCE

Strategy TIER 1

Strategy TIER 1

Scope PAVEMENT LEVELING OF HIGHWAYS IN ADVANCE

OF RESURFACING THE NEXT FY AND FROST

HEAVE DAMAGE IN D

Phase	Year	Funding	Program
Construction	2021	400,000	BET-RL-2
Construction	2022	400,000	BET-RL-2
Construction	2023	400,000	BET-RL-2
Construction	2024	400,000	BET-RL-2
Construction	2025	400,000	BET-RL-2
Construction	2026	400,000	BET-RL-2
Construction	2027	400,000	BET-RL-2
Construction	2028	400,000	BET-RL-2
Construction	2029	400,000	BET-RL-2
Construction	2030	400,000	BET-RL-2
	Total	\$4,000,000	

Comments

None

PROGRAM (STATEWIDE PROGRAMMATIC) (BET-RL-3)

Route/Road STATE HIGHWAYS IN D3

Category PRESERVATION & MAINTENANCE

Scope PAVEMENT LEVELING OF HIGHWAYS IN ADVANCE OF RESURFACING THE NEXT FY AND FROST

HEAVE DAMAGE IN D3

Phase **Funding Program** Year Construction 2021 BET-RL-3 400,000 2022 Construction 400,000 BET-RL-3 Construction 2023 400,000 BET-RL-3 Construction 2024 400,000 BET-RL-3 BET-RL-3 Construction 2025 400,000 Construction 2026 400,000 BET-RL-3 Construction 2027 400,000 BET-RL-3 Construction 2028 400,000 BET-RL-3 Construction 2029 400,000 BET-RL-3 Construction 2030 400,000 BET-RL-3

\$4,000,000 Total



8/12/2019

PROGRAM (STATEWIDE PROGRAMMATIC) (BET-RL-4)

Route/Road STATE HIGHWAYS IN D4

Category PRESERVATION & MAINTENANCE

Scope PAVEMENT LEVELING OF HIGHWAYS IN ADVANCE

OF RESURFACING THE NEXT FY AND FROST

HEAVE DAMAGE IN D4

Strategy TIER 1

Phase	Year	Funding	Program
Construction	2021	400,000	BET-RL-4
Construction	2022	400,000	BET-RL-4
Construction	2023	400,000	BET-RL-4
Construction	2024	400,000	BET-RL-4
Construction	2025	400,000	BET-RL-4
Construction	2026	400,000	BET-RL-4
Construction	2027	400,000	BET-RL-4
Construction	2028	400,000	BET-RL-4
Construction	2029	400,000	BET-RL-4
Construction	2030	400,000	BET-RL-4
	Total	\$4,000,000	

Comments None

PROGRAM (STATEWIDE PROGRAMMATIC) (BET-RL-5)

Route/Road STATE HIGHWAYS IN D5

Category PRESERVATION & MAINTENANCE

Scope PAVEMENT LEVELING OF HIGHWAYS IN ADVANCE OF RESURFACING THE NEXT FY AND FROST

HEAVE DAMAGE IN D 5

Strategy TIER 1

Phase	Year	Funding	Program
Construction	2021	400,000	BET-RL-5
Construction	2022	400,000	BET-RL-5
Construction	2023	400,000	BET-RL-5
Construction	2024	400,000	BET-RL-5
Construction	2025	400,000	BET-RL-5
Construction	2026	400,000	BET-RL-5
Construction	2027	400,000	BET-RL-5
Construction	2028	400,000	BET-RL-5
Construction	2029	400,000	BET-RL-5
Construction	2030	400,000	BET-RL-5
	Total	\$4,000,000	



8/12/2019

PROGRAM (STATEWIDE PROGRAMMATIC) (BET-RL-6)

Route/Road STATE HIGHWAYS IN D6

Category PRESERVATION & MAINTENANCE

Scope PAVEMENT LEVELING OF HIGHWAYS IN ADVANCE

OF RESURFACING THE NEXT FY AND FROST

HEAVE DAMAGE IN D6

Phase	Year	Funding	Program
Construction	2021	400,000	BET-RL-6
Construction	2022	400,000	BET-RL-6
Construction	2023	400,000	BET-RL-6
Construction	2024	400,000	BET-RL-6
Construction	2025	400,000	BET-RL-6
Construction	2026	400,000	BET-RL-6
Construction	2027	400,000	BET-RL-6
Construction	2028	400,000	BET-RL-6
Construction	2029	400,000	BET-RL-6
Construction	2030	400,000	BET-RL-6
	Total	\$4,000,000	

Comments

None

PROGRAM (STATEWIDE PROGRAMMATIC) (BET-SEU-HQ)

Route/Road INTERSECTIONS ON STATE HIGHWAYS

Category ROADSIDE

Strategy TIER 1

Strategy TIER 1

Scope UPGRADING CAPABILITY, MODERNIZING, & TOADDRESS ADDED PHASING OF TRAFFIC SIGNAL

EQUIP. STATEWIDE

Phase	Year	Funding	Program
Construction	2021	100,000	BET-SEU-HQ
Construction	2022	100,000	BET-SEU-HQ
Construction	2023	100,000	BET-SEU-HQ
Construction	2024	100,000	BET-SEU-HQ
Construction	2025	100,000	BET-SEU-HQ
Construction	2026	100,000	BET-SEU-HQ
Construction	2027	100,000	BET-SEU-HQ
Construction	2028	100,000	BET-SEU-HQ
Construction	2029	100,000	BET-SEU-HQ
Construction	2030	100,000	BET-SEU-HQ
	Total	\$1,000,000	

Total

\$1,000,000



8/12/2019

PROGRAM (STATEWIDE PROGRAMMATIC) (BET-STAL-HQ)

Route/Road STATEWIDE HWYS & BRIDGES IN ALL DISTRICTS

Category PRESERVATION & MAINTENANCE

Scope VARIOUS REPAIR PROJECTS THAT ARE APPROVED THAT DO NOT ORIGINATE IN ANY Strategy ALL TIERS

/ III I I I I I I I I I I I I I I I I I	DO NOT OTHER
OTHER PLANNED	BET PROGRAM.

Phase	Year	Funding	Program
Construction	2021	4,500,000	BET-STAL-HQ
Construction	2022	4,500,000	BET-STAL-HQ
Construction	2023	4,500,000	BET-STAL-HQ
Construction	2024	4,500,000	BET-STAL-HQ
Construction	2025	4,500,000	BET-STAL-HQ
Construction	2026	4,500,000	BET-STAL-HQ
Construction	2027	4,500,000	BET-STAL-HQ
Construction	2028	4,500,000	BET-STAL-HQ
Construction	2029	4,500,000	BET-STAL-HQ
Construction	2030	4,500,000	BET-STAL-HQ
	Total	\$45,000,000	

Total \$45,000,000

Comments

None



8/12/2019

PROGRAM (STATEWIDE PROGRAMMATIC) (BRDG-HIB-M&P)

Route/Road VARIOUS Category BRIDGES

Scope MAINTENANCE AND PRESERVATION EFFORTS FOR HIGH INVESTMENT BRIDGES

Strategy ALL TIERS

Phase	Year	Funding	Program
Preliminary Engineering	2021	100,000	Bridg-HIB-Main-Pres
Preliminary Engineering	2022	100,000	Bridg-HIB-Main-Pres
Preliminary Engineering	2023	100,000	Bridg-HIB-Main-Pres
Preliminary Engineering	2024	100,000	Bridg-HIB-Main-Pres
Preliminary Engineering	2025	100,000	Bridg-HIB-Main-Pres
Preliminary Engineering	2026	100,000	Bridg-HIB-Main-Pres
Preliminary Engineering	2027	100,000	Bridg-HIB-Main-Pres
Preliminary Engineering	2028	100,000	Bridg-HIB-Main-Pres
Preliminary Engineering	2029	100,000	Bridg-HIB-Main-Pres
Preliminary Engineering	2030	100,000	Bridg-HIB-Main-Pres
Right of Way	2021	20,000	Bridg-HIB-Main-Pres
Right of Way	2022	20,000	Bridg-HIB-Main-Pres
Right of Way	2023	20,000	Bridg-HIB-Main-Pres
Right of Way	2024	20,000	Bridg-HIB-Main-Pres
Right of Way	2025	20,000	Bridg-HIB-Main-Pres
Right of Way	2026	20,000	Bridg-HIB-Main-Pres
Right of Way	2027	20,000	Bridg-HIB-Main-Pres
Right of Way	2028	20,000	Bridg-HIB-Main-Pres
Right of Way	2029	20,000	Bridg-HIB-Main-Pres
Right of Way	2030	20,000	Bridg-HIB-Main-Pres
Construction	2021	86,080	Bridg-HIB-Main-Pres
Construction	2022	68,213	Bridg-HIB-Main-Pres
Construction	2023	1,233,340	Bridg-HIB-Main-Pres
Construction	2024	2,800,000	Bridg-HIB-Main-Pres
Construction	2025	2,800,000	Bridg-HIB-Main-Pres
Construction	2026	2,800,000	Bridg-HIB-Main-Pres
Construction	2027	2,800,000	Bridg-HIB-Main-Pres
Construction	2028	2,800,000	Bridg-HIB-Main-Pres
Construction	2029	3,500,000	Bridg-HIB-Main-Pres
Construction	2030	3,500,000	Bridg-HIB-Main-Pres
	Total	\$22 E07 E22	

Total \$23,587,633



8/12/2019

PROGRAM (STATEWIDE PROGRAMMATIC) (BRDG-T1/2-M&P)

Route/Road TIER 1-2 BRIDGES

Category BRIDGES

Scope MAINTENANCE & PRESERVATION OF TIER 1 & 2 BRIDGES.

Strategy TIER 1

Phase	Year	Funding	Program
Preliminary Engineering	2021	86,920	Bridg-T1-2-Main-Pres
Preliminary Engineering	2022	98,866	Bridg-T1-2-Main-Pres
Preliminary Engineering	2023	96,034	Bridg-T1-2-Main-Pres
Preliminary Engineering	2024	100,000	Bridg-T1-2-Main-Pres
Preliminary Engineering	2025	100,000	Bridg-T1-2-Main-Pres
Preliminary Engineering	2026	100,000	Bridg-T1-2-Main-Pres
Preliminary Engineering	2027	100,000	Bridg-T1-2-Main-Pres
Preliminary Engineering	2028	100,000	Bridg-T1-2-Main-Pres
Preliminary Engineering	2029	100,000	Bridg-T1-2-Main-Pres
Preliminary Engineering	2030	100,000	Bridg-T1-2-Main-Pres
Right of Way	2021	25,000	Bridg-T1-2-Main-Pres
Right of Way	2022	25,000	Bridg-T1-2-Main-Pres
Right of Way	2023	25,000	Bridg-T1-2-Main-Pres
Right of Way	2024	25,000	Bridg-T1-2-Main-Pres
Right of Way	2025	25,000	Bridg-T1-2-Main-Pres
Right of Way	2026	25,000	Bridg-T1-2-Main-Pres
Right of Way	2027	25,000	Bridg-T1-2-Main-Pres
Right of Way	2028	25,000	Bridg-T1-2-Main-Pres
Right of Way	2029	25,000	Bridg-T1-2-Main-Pres
Right of Way	2030	25,000	Bridg-T1-2-Main-Pres
Construction	2021	3,113,324	Bridg-T1-2-Main-Pres
Construction	2022	1,122,844	Bridg-T1-2-Main-Pres
Construction	2023	7,900,000	Bridg-T1-2-Main-Pres
Construction	2024	5,328,074	Bridg-T1-2-Main-Pres
Construction	2025	8,000,000	Bridg-T1-2-Main-Pres
Construction	2026	8,000,000	Bridg-T1-2-Main-Pres
Construction	2027	8,000,000	Bridg-T1-2-Main-Pres
Construction	2028	7,665,245	Bridg-T1-2-Main-Pres
Construction	2029	11,375,000	Bridg-T1-2-Main-Pres
Construction	2030	11,375,000	Bridg-T1-2-Main-Pres
	Total	\$72 444 207	

Total \$73,111,307



8/12/2019

PROGRAM (STATEWIDE PROGRAMMATIC) (BRDG-T3/4-M&P)

Route/Road TIER 3-4 BRIDGES Category BRIDGES

Scope MAINTENANCE AND PRESERVATION OF TIER 3 & 4 BRIDGES.

Strategy TIER 3

Phase	Year	Funding	Program
Preliminary Engineering	2021	93,460	Bridg-T3-4-Main-Pres
Preliminary Engineering	2022	91,877	Bridg-T3-4-Main-Pres
Preliminary Engineering	2023	30,499	Bridg-T3-4-Main-Pres
Preliminary Engineering	2024	50,000	Bridg-T3-4-Main-Pres
Preliminary Engineering	2025	50,000	Bridg-T3-4-Main-Pres
Preliminary Engineering	2026	50,000	Bridg-T3-4-Main-Pres
Preliminary Engineering	2027	50,000	Bridg-T3-4-Main-Pres
Preliminary Engineering	2028	50,000	Bridg-T3-4-Main-Pres
Preliminary Engineering	2029	50,000	Bridg-T3-4-Main-Pres
Preliminary Engineering	2030	50,000	Bridg-T3-4-Main-Pres
Right of Way	2021	10,000	Bridg-T3-4-Main-Pres
Right of Way	2022	10,000	Bridg-T3-4-Main-Pres
Right of Way	2023	10,000	Bridg-T3-4-Main-Pres
Right of Way	2024	10,000	Bridg-T3-4-Main-Pres
Right of Way	2025	10,000	Bridg-T3-4-Main-Pres
Right of Way	2026	10,000	Bridg-T3-4-Main-Pres
Right of Way	2027	10,000	Bridg-T3-4-Main-Pres
Right of Way	2028	10,000	Bridg-T3-4-Main-Pres
Right of Way	2029	10,000	Bridg-T3-4-Main-Pres
Right of Way	2030	10,000	Bridg-T3-4-Main-Pres
Construction	2021	3,400,000	Bridg-T3-4-Main-Pres
Construction	2022	1,842,300	Bridg-T3-4-Main-Pres
Construction	2023	3,400,000	Bridg-T3-4-Main-Pres
Construction	2024	2,271,528	Bridg-T3-4-Main-Pres
Construction	2025	3,500,000	Bridg-T3-4-Main-Pres
Construction	2026	3,500,000	Bridg-T3-4-Main-Pres
Construction	2027	3,500,000	Bridg-T3-4-Main-Pres
Construction	2028	3,500,000	Bridg-T3-4-Main-Pres
Construction	2029	5,940,000	Bridg-T3-4-Main-Pres
Construction	2030	5,909,553	Bridg-T3-4-Main-Pres
	Total	\$27.420.247	

Total \$37,429,217



8/12/2019

PROGRAM (STATEWIDE PROGRAMMATIC) (CART5307)

Route/Road COOPERATIVE ALLIANCE FOR REGIONAL

TRANSPORTATION (CART)

Category TRANSIT

Scope CART OPERATING, ADA, CAPITAL PREVENTIVE

MAINTENANCE, PLANNING, FTA 5307 FUNDS.

Strategy ALL TIERS

Phase	Year	Funding	Program
Other	2021	542,140	CART5307
Other	2022	633,710	CART5307
Other	2023	648,151	CART5307
Other	2024	657,936	CART5307
Other	2025	672,922	CART5307
Other	2026	687,660	CART5307
Other	2027	674,289	CART5307
Other	2028	686,511	CART5307
Other	2029	701,433	CART5307
Other	2030	716,681	CART5307
	Total	\$6,621,433	

Comments None

Db---

PROGRAM (STATEWIDE PROGRAMMATIC) (CART5310)

Route/Road COOPERATIVE ALLIANCE FOR REGIONAL

TRANSPORTATION (CART)

Scope CART FUNDING FOR SENIORS AND INDIVIDUALS WITH DISABILITIES. ANNUAL FTA SECTION 5310

APPORTIONMENT.

Category TRANSIT

Strategy ALL TIERS

Phase	Year	Funding	Program
Other	2021	150,714	CART5310
Other	2022	153,728	CART5310
Other	2023	156,803	CART5310
Other	2024	159,939	CART5310
Other	2025	163,138	CART5310
Other	2026	166,401	CART5310
Other	2027	169,729	CART5310
Other	2028	173,123	CART5310
Other	2029	176,586	CART5310
Other	2030	180,117	CART5310
	T-4-1	£4.050.070	

Total \$1,650,278



8/12/2019

PROGRAM (STATEWIDE PROGRAMMATIC) (CART5339)

Route/Road COOPERATIVE ALLIANCE FOR REGIONAL

TRANSPORTATION (CART)

Category TRANSIT

Strategy ALL TIERS

Scope CART FUNDING FOR CAPITAL VEHICLES AND

EQUIPMENT. ANNUAL FTA SECTION 5339

APPORTIONMENT.

Phase	Year	Funding	Program
Other	2021	48,371	CART5339
Other	2022	49,339	CART5339
Other	2023	50,325	CART5339
Other	2024	51,332	CART5339
Other	2025	52,359	CART5339
Other	2026	54,474	CART5339
Other	2027	55,563	CART5339
Other	2028	56,675	CART5339
Other	2029	57,808	CART5339
Other	2030	58,964	CART5339
	Total	\$535,210	

Comments None

PROGRAM (STATEWIDE PROGRAMMATIC) (CBI)

Route/Road VARIOUS Category BRIDGES

Scope COMPLEX BRIDGE INSPECTION (PARENT)

Strategy ALL TIERS

Year	Funding	Program
2021	250,000	CBI *
2022	250,000	CBI *
2023	250,000	CBI *
2024	250,000	CBI *
2025	250,000	CBI *
2026	250,000	CBI *
2027	250,000	CBI *
2028	250,000	CBI *
2029	250,000	CBI *
2030	250,000	CBI *
	2021 2022 2023 2024 2025 2026 2027 2028 2029	2021 250,000 2022 250,000 2023 250,000 2024 250,000 2025 250,000 2026 250,000 2027 250,000 2028 250,000 2029 250,000

Total \$2,500,000



8/12/2019

PROGRAM (STATEWIDE PROGRAMMATIC) (CMAQ)

Route/Road VARIOUS Category MANDATED FEDERAL

Scope CONGESTION MITIGATION AND AIR QUALITY(CMAQ) PROJECTS MUST BE IN

NON-ATTAIN AREAS (ANNUAL PROJECT)

Strategy ALL TIERS

Phase	Year	Funding	Program	
Preliminary Engineering	2021	250,000	CMAQ *	
Preliminary Engineering	2022	250,000	CMAQ *	
Preliminary Engineering	2023	250,000	CMAQ *	
Preliminary Engineering	2024	250,000	CMAQ *	
Preliminary Engineering	2025	250,000	CMAQ *	
Preliminary Engineering	2026	250,000	CMAQ *	
Preliminary Engineering	2027	250,000	CMAQ *	
Preliminary Engineering	2028	250,000	CMAQ *	
Preliminary Engineering	2029	250,000	CMAQ *	
Preliminary Engineering	2030	250,000	CMAQ *	
Right of Way	2021	100,000	CMAQ *	
Right of Way	2022	100,000	CMAQ *	
Right of Way	2023	100,000	CMAQ *	
Right of Way	2024	100,000	CMAQ *	
Right of Way	2025	100,000	CMAQ *	
Right of Way	2026	100,000	CMAQ *	
Right of Way	2027	100,000	CMAQ *	
Right of Way	2028	100,000	CMAQ *	
Right of Way	2029	100,000	CMAQ *	
Right of Way	2030	100,000	CMAQ *	
Construction	2021	1,685,773	CMAQ *	
Construction	2022	5,400,000	CMAQ *	
Construction	2023	5,400,000	CMAQ *	
Construction	2024	5,400,000	CMAQ *	
Construction	2025	5,400,000	CMAQ *	
Construction	2026	5,400,000	CMAQ *	
Construction	2027	5,400,000	CMAQ *	
Construction	2028	5,400,000	CMAQ *	
Construction	2029	5,400,000	CMAQ *	
Construction	2030	5,400,000	CMAQ *	
Other	2021	2,699	CMAQ *	
Other	2022	3,176,909	CMAQ *	
Other	2023	3,176,909	CMAQ *	
Other	2024	3,176,909	CMAQ *	



8/12/2019

Other	2025	3,176,909	CMAQ *
Other	2026	3,176,909	CMAQ *
Other	2027	3,176,909	CMAQ *
Other	2028	3,176,909	CMAQ *
Other	2029	3,176,909	CMAQ *
Other	2030	3,176,909	CMAQ *

Total \$82,380,653

Comments None

PROGRAM (STATEWIDE PROGRAMMATIC) (COAST5307)

Route/Road VARIOUS Category TRANSIT

Scope COAST OPERATING, ADA, CAPITAL PREVENTIVE MAINTENANCE, PLANNING, FTA 5307 FUNDS

Strategy ALL TIERS

Phase	Year	Funding	Program
Other	2021	2,696,691	COAST5307
Other	2022	2,750,625	COAST5307
Other	2023	2,805,638	COAST5307
Other	2024	2,861,750	COAST5307
Other	2025	2,918,985	COAST5307
Other	2026	2,977,365	COAST5307
Other	2027	3,036,912	COAST5307
Other	2028	3,097,651	COAST5307
Other	2029	3,159,604	COAST5307
Other	2030	3,222,796	COAST5307

Total \$29,528,017



8/12/2019

PROGRAM (STATEWIDE PROGRAMMATIC) (CORRST)

Route/Road VARIOUS Category INDIVIDUAL PROJECTS

Scope CORRIDOR STUDIES STATEWIDE

Strategy ALL TIERS

Phase	Year	Funding	Program	
Other	2021	304,220	CORRST	
Other	2022	700,000	CORRST	
Other	2023	700,000	CORRST	
Other	2024	700,000	CORRST	
Other	2025	700,000	CORRST	
Other	2026	700,000	CORRST	
Other	2027	700,000	CORRST	
Other	2028	700,000	CORRST	
Other	2029	700,000	CORRST	
Other	2030	700,000	CORRST	
	Total	\$6 604 220		

Total \$6,604,220

Comments

None



8/12/2019

PROGRAM (STATEWIDE PROGRAMMATIC) (CRDR)

Route/Road VARIOUS Category ROADSIDE

Scope CULVERT REPLACEMENT/REHABILITATION & DRAINAGE REPAIRS (ANNUAL PROJECT)

Strategy ALL TIERS

Phase	Year	Funding	Program
Preliminary Engineering	2021	9,536	CRDR *
Preliminary Engineering	2022	7,003	CRDR *
Preliminary Engineering	2023	100,000	CRDR *
Preliminary Engineering	2024	100,000	CRDR *
Preliminary Engineering	2025	100,000	CRDR *
Preliminary Engineering	2026	200,000	CRDR *
Preliminary Engineering	2027	200,000	CRDR *
Preliminary Engineering	2028	200,000	CRDR *
Preliminary Engineering	2029	200,000	CRDR *
Preliminary Engineering	2030	200,000	CRDR *
Right of Way	2021	25,000	CRDR *
Right of Way	2022	25,000	CRDR *
Right of Way	2023	7,075	CRDR *
Right of Way	2024	25,000	CRDR *
Right of Way	2025	30,000	CRDR *
Right of Way	2026	30,000	CRDR *
Right of Way	2027	30,000	CRDR *
Right of Way	2028	30,000	CRDR *
Right of Way	2029	30,000	CRDR *
Right of Way	2030	30,000	CRDR *
Construction	2021	1,293,334	CRDR *
Construction	2022	1,870,000	CRDR *
Construction	2023	925,941	CRDR *
Construction	2024	1,071,493	CRDR *
Construction	2025	1,870,000	CRDR *
Construction	2026	3,765,000	CRDR *
Construction	2027	3,765,000	CRDR *
Construction	2028	3,765,000	CRDR *
Construction	2029	3,765,000	CRDR *
Construction	2030	3,765,000	CRDR *
Other	2021	5,000	CRDR *
Other	2022	5,000	CRDR *
Other	2023	5,000	CRDR *
Other	2024	5,000	CRDR *



8/12/2019

Other	2025	5,000	CRDR *
Other	2026	5,000	CRDR *
Other	2027	5,000	CRDR *
Other	2028	5,000	CRDR *
Other	2029	5,000	CRDR *
Other	2030	5,000	CRDR *

Total \$27,484,382

Comments None

PROGRAM (STATEWIDE PROGRAMMATIC) (DBE)

Route/Road DISADVANTAGED BUSINESS ENTERPRISE

Category MANDATED FEDERAL

Strategy TIER 6

Scope IN HOUSE ADMINISTRATION OF THE FHWA SUPPORTIVE PROGRAM: "DBE COMPLIANCE

MONITORING (ANNUAL PROGRAM)

		•/	
Phase	Year	Funding	Program
Other	2021	65,000	DBE
Other	2022	65,000	DBE
Other	2023	65,000	DBE
Other	2024	65,000	DBE
Other	2025	65,000	DBE
Other	2026	65,000	DBE
Other	2027	65,000	DBE
Other	2028	65,000	DBE
Other	2029	65,000	DBE
Other	2030	65,000	DBE
	Total	\$650,000	



8/12/2019

PROGRAM (STATEWIDE PROGRAMMATIC) (ENV-POST-CON)

Route/Road STATEWIDE Category INDIVIDUAL PROJECTS

Scope ENVIRONMENTAL COMMITMENTS FOR POST-CONSTRUCTION OBLIGATIONS.

Strategy ALL TIERS

Phase	Year	Funding	Program
Other	2021	100,000	ENV-POST-CON
Other	2022	100,000	ENV-POST-CON
Other	2023	100,000	ENV-POST-CON
Other	2024	100,000	ENV-POST-CON
Other	2025	100,000	ENV-POST-CON
Other	2026	100,000	ENV-POST-CON
Other	2027	100,000	ENV-POST-CON
Other	2028	100,000	ENV-POST-CON
Other	2029	100,000	ENV-POST-CON
Other	2030	100,000	ENV-POST-CON
	Total	\$1,000,000	

Total \$1,000,000

Comments N

None



8/12/2019

PROGRAM (STATEWIDE PROGRAMMATIC) (FLAP)

Route/Road VARIOUS Category MANDATED FEDERAL

Scope IMPROVING TRANSPORTATION FACILITIES THAT ACCESS FEDERAL LANDS WITHIN NH {FLAP}

Strategy ALL TIERS

Phase	Year	Funding	Program
Preliminary Engineering	2021	50,000	FLAP
Preliminary Engineering	2022	50,000	FLAP
Preliminary Engineering	2023	50,000	FLAP
Preliminary Engineering	2024	50,000	FLAP
Preliminary Engineering	2025	50,000	FLAP
Preliminary Engineering	2026	50,000	FLAP
Preliminary Engineering	2027	50,000	FLAP
Preliminary Engineering	2028	50,000	FLAP
Preliminary Engineering	2029	50,000	FLAP
Preliminary Engineering	2030	50,000	FLAP
Right of Way	2021	25,000	FLAP
Right of Way	2022	25,000	FLAP
Right of Way	2023	25,000	FLAP
Right of Way	2024	25,000	FLAP
Right of Way	2025	25,000	FLAP
Right of Way	2026	25,000	FLAP
Right of Way	2027	25,000	FLAP
Right of Way	2028	25,000	FLAP
Right of Way	2029	25,000	FLAP
Right of Way	2030	25,000	FLAP
Construction	2021	275,000	FLAP
Construction	2022	275,000	FLAP
Construction	2023	275,000	FLAP
Construction	2024	275,000	FLAP
Construction	2025	275,000	FLAP
Construction	2026	275,000	FLAP
Construction	2027	275,000	FLAP
Construction	2028	275,000	FLAP
Construction	2029	275,000	FLAP
Construction	2030	275,000	FLAP
		40.700.000	

Total \$3,500,000



8/12/2019

PROGRAM (STATEWIDE PROGRAMMATIC) (FTA5307)

Route/Road BOSTON URBANIZED AREA (UZA)

Category TRANSIT

Scope BOSTON URBANIZED AREA (UZA) FTA SECTION 5307 APPORTIONED FUNDS FOR NHDOT TRANSIT

Strategy ALL TIERS

PROJECTS.

Phase	Year	Funding	Program
Other	2021	1,489,652	FTA5307_NHDOT
Other	2022	3,085,894	FTA5307_NHDOT
Other	2023	3,141,060	FTA5307_NHDOT
Other	2024	3,197,164	FTA5307_NHDOT
Other	2025	3,254,219	FTA5307_NHDOT
Other	2026	3,312,240	FTA5307_NHDOT
Other	2027	3,371,242	FTA5307_NHDOT
Other	2028	3,431,239	FTA5307_NHDOT
Other	2029	3,333,055	FTA5307_NHDOT
Other	2030	3,420,216	FTA5307_NHDOT
	Total	\$31,035,981	

Comments None

PROGRAM (STATEWIDE PROGRAMMATIC) (FTA5310)

Route/Road VARIOUS Category TRANSIT

Scope CAPITAL, MOBILITY MGMT, AND OPERATING FOR SENIORS & INDIVIDUALS W/ DISABILITIES - FTA 5310 PROGRAM

Strategy ALL TIERS

Phase	Year	Funding	Program
Other	2021	1,399,600	FTA5310
Other	2022	1,447,592	FTA5310
Other	2023	1,496,543	FTA5310
Other	2024	1,546,474	FTA5310
Other	2025	1,597,404	FTA5310
Other	2026	1,649,352	FTA5310
Other	2027	1,702,339	FTA5310
Other	2028	1,756,386	FTA5310
Other	2029	1,756,386	FTA5310
Other	2030	1,756,386	FTA5310
		444 444 444	

Total \$16,108,462



8/12/2019

PROGRAM (STATEWIDE PROGRAMMATIC) (FTA5311)

Route/Road VARIOUS Category TRANSIT

Scope NONURBANIZED AREA (RURAL) FORMULA PROGRAM - FTA SECTION 5311 PROGRAM Strategy ALL TIERS

Phase	Year	Funding	Program
Other	2021	8,937,099	FTA5311
Other	2022	9,115,841	FTA5311
Other	2023	9,298,158	FTA5311
Other	2024	9,484,121	FTA5311
Other	2025	9,673,803	FTA5311
Other	2026	9,867,279	FTA5311
Other	2027	10,064,625	FTA5311
Other	2028	10,265,918	FTA5311
Other	2029	10,471,236	FTA5311
Other	2030	10,680,661	FTA5311
	Total	\$97,858,741	

None Comments

PROGRAM (STATEWIDE PROGRAMMATIC) (FTA5339)

Route/Road VARIOUS Category TRANSIT

Scope CAPITAL BUS AND BUS FACILITIES - FTA 5339 PROGRAM FOR STATEWIDE PUBLIC

Strategy ALL TIERS

TRANSPORTATION Funding

	-	400 -000	
Other	2030	6,628,597	FTA5339
Other	2029	6,498,625	FTA5339
Other	2028	6,371,201	FTA5339
Other	2027	6,246,275	FTA5339
Other	2026	6,123,799	FTA5339
Other	2025	6,003,725	FTA5339
Other	2024	5,886,005	FTA5339
Other	2023	5,770,593	FTA5339
Other	2022	5,657,444	FTA5339
Other	2021	5,546,514	FTA5339
Phase	Year	Funding	Program

Total \$60,732,778



8/12/2019

Strategy ALL TIERS

PROGRAM (STATEWIDE PROGRAMMATIC) (GRR)

Route/Road VARIOUS Category ROADSIDE

Scope GUARDRAIL REPLACEMENT [FEDERAL AID GUARDRAIL IMPROVEMENT PROGRAM] (ANNUAL

PROJECT)

Year	Funding	Program
2021	150,000	GRR *
2022	150,000	GRR *
2023	150,000	GRR *
2024	150,000	GRR *
2025	150,000	GRR *
2026	150,000	GRR *
2027	150,000	GRR *
2028	150,000	GRR *
2029	150,000	GRR *
2030	150,000	GRR *
2021	5,000	GRR *
2022	5,000	GRR *
2023	5,000	GRR *
2024	5,000	GRR *
2025	5,000	GRR *
2026	5,000	GRR *
2027	5,000	GRR *
2028	5,000	GRR *
2029	5,000	GRR *
2030	5,000	GRR *
2021	1,880,000	GRR *
2022	1,880,000	GRR *
2023	1,880,000	GRR *
2024	1,880,000	GRR *
2025	1,880,000	GRR *
2026	1,880,000	GRR *
2027	1,880,000	GRR *
	2021 2022 2023 2024 2025 2026 2027 2028 2029 2030 2021 2022 2023 2024 2025 2026 2027 2028 2029 2030 2021 2022 2023 2024 2025 2020 2030 2021 2022 2023 2024 2025 2026	2021 150,000 2022 150,000 2023 150,000 2024 150,000 2025 150,000 2027 150,000 2028 150,000 2029 150,000 2021 5,000 2022 5,000 2023 5,000 2024 5,000 2025 5,000 2027 5,000 2028 5,000 2029 5,000 2029 5,000 2020 5,000 2021 1,880,000 2022 1,880,000 2023 1,880,000 2024 1,880,000 2025 1,880,000 2025 1,880,000 2025 1,880,000

1,880,000

1,880,000

1,880,000

GRR *

GRR*

Total \$20,350,000

2028

2029

2030

Comments None

Construction

Construction

Construction



8/12/2019

PROGRAM (STATEWIDE PROGRAMMATIC) (HSIP)

Route/Road VARIOUS Category MANDATED FEDERAL

Scope HIGHWAY SAFETY IMPROVEMENT PROGRAM

(HSIP)

Strategy ALL TIERS

Phase	Year	Funding	Program
Preliminary Engineering	2021	501,224	HSIP *
Preliminary Engineering	2022	476,751	HSIP *
Preliminary Engineering	2023	452,200	HSIP *
Preliminary Engineering	2024	500,000	HSIP *
Preliminary Engineering	2025	500,000	HSIP *
Preliminary Engineering	2026	500,000	HSIP *
Preliminary Engineering	2027	500,000	HSIP *
Preliminary Engineering	2028	500,000	HSIP *
Preliminary Engineering	2029	500,000	HSIP *
Preliminary Engineering	2030	500,000	HSIP *
Right of Way	2021	150,000	HSIP *
Right of Way	2022	150,000	HSIP *
Right of Way	2023	150,000	HSIP *
Right of Way	2024	150,000	HSIP *
Right of Way	2025	150,000	HSIP *
Right of Way	2026	150,000	HSIP *
Right of Way	2027	150,000	HSIP *
Right of Way	2028	150,000	HSIP *
Right of Way	2029	150,000	HSIP *
Right of Way	2030	150,000	HSIP *
Construction	2021	7,135,497	HSIP *
Construction	2022	8,501,099	HSIP *
Construction	2023	3,705,430	HSIP *
Construction	2024	8,469,415	HSIP *
Construction	2025	9,059,081	HSIP *
Construction	2026	9,059,081	HSIP *
Construction	2027	9,059,081	HSIP *
Construction	2028	9,059,081	HSIP *
Construction	2029	9,059,081	HSIP *
Construction	2030	9,059,081	HSIP *
Other	2021	200,000	HSIP *
Other	2022	200,000	HSIP *
Other	2023	200,000	HSIP *
Other	2024	200,000	HSIP *



8/12/2019

Other	2025	200,000	HSIP *
Other	2026	200,000	HSIP *
Other	2027	200,000	HSIP *
Other	2028	200,000	HSIP *
Other	2029	200,000	HSIP *
Other	2030	200,000	HSIP *

Total \$90,596,102

Comments None

PROGRAM (STATEWIDE PROGRAMMATIC) (LTAP)

Route/Road LOCAL TECHONOLGY ASSISTANCE PROGRAM

Category MANDATED FEDERAL

Scope LOCAL TECHONOLGY ASSISTANCE PROGRAM (LTAP) ADMINISTERED BY THE TECHNOLOGY

Strategy ALL TIERS

TRANSFER CENTER @ UNH

Phase	Year	Funding	Program
State Planning Research	2021	150,000	LTAP
State Planning Research	2022	150,000	LTAP
State Planning Research	2023	150,000	LTAP
State Planning Research	2024	150,000	LTAP
State Planning Research	2025	150,000	LTAP
State Planning Research	2026	150,000	LTAP
State Planning Research	2027	150,000	LTAP
State Planning Research	2028	150,000	LTAP
State Planning Research	2029	150,000	LTAP
State Planning Research	2030	150,000	LTAP
	Total	\$1,500,000	

None Comments



8/12/2019

PROGRAM (STATEWIDE PROGRAMMATIC) (MOBRR)

Route/Road VARIOUS Category BRIDGES

Scope MUNICIPAL OWNED BRIDGE REHABILITATION & REPLACEMENT PROJECTS (MOBRR PROGRAM)

Strategy ALL TIERS

Phase	Year	Funding	Program
Preliminary Engineering	2021	14,960	MOBRR *
Preliminary Engineering	2022	100,000	MOBRR *
Preliminary Engineering	2023	100,000	MOBRR *
Preliminary Engineering	2024	100,000	MOBRR *
Preliminary Engineering	2025	100,000	MOBRR *
Preliminary Engineering	2026	100,000	MOBRR *
Preliminary Engineering	2027	100,000	MOBRR *
Preliminary Engineering	2028	100,000	MOBRR *
Preliminary Engineering	2029	100,000	MOBRR *
Preliminary Engineering	2030	100,000	MOBRR *
Right of Way	2021	25,000	MOBRR *
Right of Way	2022	2,161	MOBRR *
Right of Way	2023	25,000	MOBRR *
Right of Way	2024	25,000	MOBRR *
Right of Way	2025	25,000	MOBRR *
Right of Way	2026	25,000	MOBRR *
Right of Way	2027	25,000	MOBRR *
Right of Way	2028	25,000	MOBRR *
Right of Way	2029	25,000	MOBRR *
Right of Way	2030	25,000	MOBRR *
Construction	2021	1,316,000	MOBRR *
Construction	2022	4,470,000	MOBRR *
Construction	2023	35,003	MOBRR *
Construction	2024	836,921	MOBRR *
Construction	2025	3,541,368	MOBRR *
Construction	2026	4,500,000	MOBRR *
Construction	2027	4,500,000	MOBRR *
Construction	2028	4,500,000	MOBRR *
Construction	2029	4,500,000	MOBRR *
Construction	2030	4,500,000	MOBRR *

Total \$33,841,413



8/12/2019

PROGRAM (STATEWIDE PROGRAMMATIC) (MTA5307)

Route/Road VARIOUS Category TRANSIT

Scope MTA OPERATING, ADA, CAPITAL PREVENTIVE MAINTENANCE, PLANNING UTILIZING FTA SECTION 5307 FUNDS.

Strategy ALL TIERS

Phase	Year	Funding	Program
Other	2021	3,706,090	MTA5307
Other	2022	3,780,212	MTA5307
Other	2023	3,855,817	MTA5307
Other	2024	3,932,933	MTA5307
Other	2025	4,011,592	MTA5307
Other	2026	4,091,823	MTA5307
Other	2027	4,173,660	MTA5307
Other	2028	4,257,133	MTA5307
Other	2029	4,342,276	MTA5307
Other	2030	4,429,121	MTA5307
	Total	\$40,580,657	

Comments None

PROGRAM (STATEWIDE PROGRAMMATIC) (NTS5307)

Route/Road NASHUA TRANSIT SYSTEM (NTS)

Category TRANSIT

Scope FTA 5307 FORMULA FUNDS FOR CAPITAL PLANNING, PREVENTATIVE MAINTENANCE, ADA & OPERATING ASSISTANCE

Strategy ALL TIERS

Phase	Year	Funding	Program
Other	2021	2,423,167	NTS5307
Other	2022	2,471,631	NTS5307
Other	2023	2,521,063	NTS5307
Other	2024	2,571,485	NTS5307
Other	2025	2,622,914	NTS5307
Other	2026	2,675,373	NTS5307
Other	2027	2,728,880	NTS5307
Other	2028	2,783,458	NTS5307
Other	2029	2,839,127	NTS5307

2030

Total \$26,533,007

2,895,909 NTS5307

Comments None

Other

Includes inflation and indirects using program



8/12/2019

PROGRAM (STATEWIDE PROGRAMMATIC) (NTS5310)

Route/Road NASHUA TRANSIT SYSTEM (NTS)

Category TRANSIT

Scope TRADITIONAL/NONTRADITIONAL 5310 PROJECTS IMPROVING MOBILITY OF SENIORS & INDIVIDUALS

Strategy ALL TIERS

W/DISABILITIES

Phase	Year	Funding	Program
Other	2021	88,583	NTS5310
Other	2022	90,355	NTS5310
Other	2023	92,162	NTS5310
Other	2024	94,005	NTS5310
Other	2025	95,886	NTS5310
Other	2026	97,803	NTS5310
Other	2027	99,759	NTS5310
Other	2028	101,754	NTS5310
Other	2029	103,790	NTS5310
Other	2030	105,865	NTS5310
	Total	\$969,962	

Comments None

PROGRAM (STATEWIDE PROGRAMMATIC) (NTS5339)

Route/Road NASHUA TRANSIT SYSTEM (NTS)

Category TRANSIT

Scope FTA 5339 FORMULA FUNDS FOR BUS AND BUS RELATED EQUIPMENT & FACILITIES CAPITAL PROJECTS

Strategy ALL TIERS

Phase	Year	Funding	Program
Other	2021	190,214	NTS5339
Other	2022	194,019	NTS5339
Other	2023	197,899	NTS5339
Other	2024	201,857	NTS5339
Other	2025	205,894	NTS5339
Other	2026	210,012	NTS5339
Other	2027	214,212	NTS5339
Other	2028	218,497	NTS5339
Other	2029	222,867	NTS5339
Other	2030	227,324	NTS5339
	Total	\$2 082 795	

Total \$2,082,795



8/12/2019

PROGRAM (STATEWIDE PROGRAMMATIC) (OJT/SS)

Route/Road OJT/SS Category MANDATED FEDERAL

Scope ON THE JOB TRAINING FOR MINORITY AND WOMEN TO REACH JOURNEYMAN STATUS IN THE CONSTRUCTION INDUSTRY.

Strategy TIER 6

CON	STRUCTION INDUSTRY.		
Phase	Year	Funding	Program
Other	2021	30,000	OJT/SS
Other	2022	30,000	OJT/SS
Other	2023	30,000	OJT/SS
Other	2024	30,000	OJT/SS
Other	2025	30,000	OJT/SS
Other	2026	30,000	OJT/SS
Other	2027	30,000	OJT/SS
Other	2028	30,000	OJT/SS
Other	2029	30,000	OJT/SS
Other	2030	30,000	OJT/SS
	Total	\$300,000	

\$300,000

Comments

None



8/12/2019

PROGRAM (STATEWIDE PROGRAMMATIC) (PAVE-T1-RESURF)

Route/Road TIER 1 HIGHWAYS

Category PRESERVATION & MAINTENANCE

Scope RESURFACE TIER 1 HIGHWAYS

Strategy TIER 1

Phase	Year	Funding	Program
Preliminary Engineering	2021	300,000	Pave-T1-Resurf
Preliminary Engineering	2022	300,000	Pave-T1-Resurf
Preliminary Engineering	2023	300,000	Pave-T1-Resurf
Preliminary Engineering	2024	300,000	Pave-T1-Resurf
Preliminary Engineering	2025	300,000	Pave-T1-Resurf
Preliminary Engineering	2026	300,000	Pave-T1-Resurf
Preliminary Engineering	2027	300,000	Pave-T1-Resurf
Preliminary Engineering	2028	300,000	Pave-T1-Resurf
Preliminary Engineering	2029	300,000	Pave-T1-Resurf
Preliminary Engineering	2030	300,000	Pave-T1-Resurf
Construction	2021	11,684,600	Pave-T1-Resurf
Construction	2022	12,250,000	Pave-T1-Resurf
Construction	2023	12,250,000	Pave-T1-Resurf
Construction	2024	12,250,000	Pave-T1-Resurf
Construction	2025	12,250,000	Pave-T1-Resurf
Construction	2026	12,250,000	Pave-T1-Resurf
Construction	2027	12,250,000	Pave-T1-Resurf
Construction	2028	12,250,000	Pave-T1-Resurf
Construction	2029	16,200,000	Pave-T1-Resurf
Construction	2030	16,200,000	Pave-T1-Resurf
	T-4-1	#400 004 000	

Total \$132,834,600

Comments

None



8/12/2019

PROGRAM (STATEWIDE PROGRAMMATIC) (PAVE-T2-REHAB)

Route/Road TIER 2 HIGHWAYS

Category PRESERVATION & MAINTENANCE

Scope REHAB OF TIER 2 ROADS.

Strategy TIER 2

Phase	Year	Funding	Program
Preliminary Engineering	2021	83,880	Pave-T2-Rehab
Preliminary Engineering	2022	125,000	Pave-T2-Rehab
Preliminary Engineering	2023	125,000	Pave-T2-Rehab
Preliminary Engineering	2024	125,000	Pave-T2-Rehab
Preliminary Engineering	2025	125,000	Pave-T2-Rehab
Preliminary Engineering	2026	125,000	Pave-T2-Rehab
Preliminary Engineering	2027	125,000	Pave-T2-Rehab
Preliminary Engineering	2028	125,000	Pave-T2-Rehab
Preliminary Engineering	2029	125,000	Pave-T2-Rehab
Preliminary Engineering	2030	125,000	Pave-T2-Rehab
Right of Way	2021	30,000	Pave-T2-Rehab
Right of Way	2022	30,000	Pave-T2-Rehab
Right of Way	2023	30,000	Pave-T2-Rehab
Right of Way	2024	30,000	Pave-T2-Rehab
Right of Way	2025	30,000	Pave-T2-Rehab
Right of Way	2026	30,000	Pave-T2-Rehab
Right of Way	2027	30,000	Pave-T2-Rehab
Right of Way	2028	30,000	Pave-T2-Rehab
Right of Way	2029	30,000	Pave-T2-Rehab
Right of Way	2030	30,000	Pave-T2-Rehab
Construction	2021	217,533	Pave-T2-Rehab
Construction	2022	1,386,129	Pave-T2-Rehab
Construction	2023	2,500,000	Pave-T2-Rehab
Construction	2024	2,500,000	Pave-T2-Rehab
Construction	2025	2,500,000	Pave-T2-Rehab
Construction	2026	2,500,000	Pave-T2-Rehab
Construction	2027	2,500,000	Pave-T2-Rehab
Construction	2028	2,500,000	Pave-T2-Rehab
Construction	2029	4,500,000	Pave-T2-Rehab
Construction	2030	4,500,000	Pave-T2-Rehab
	Total	\$27.442.542	

Total \$27,112,542



8/12/2019

PROGRAM (STATEWIDE PROGRAMMATIC) (PAVE-T2-RESURF)

Route/Road TIER 2 HIGHWAYS

Category PRESERVATION & MAINTENANCE

Scope RESURFACING TIER 2 ROADWAYS

Strategy TIER 2

Phase	Year	Funding	Program
Preliminary Engineering	2021	800,000	Pave-T2-Resurf
Preliminary Engineering	2022	800,000	Pave-T2-Resurf
Preliminary Engineering	2023	300,000	Pave-T2-Resurf
Preliminary Engineering	2024	300,000	Pave-T2-Resurf
Preliminary Engineering	2025	300,000	Pave-T2-Resurf
Preliminary Engineering	2026	300,000	Pave-T2-Resurf
Preliminary Engineering	2027	300,000	Pave-T2-Resurf
Preliminary Engineering	2028	300,000	Pave-T2-Resurf
Preliminary Engineering	2029	300,000	Pave-T2-Resurf
Preliminary Engineering	2030	300,000	Pave-T2-Resurf
Right of Way	2021	25,000	Pave-T2-Resurf
Right of Way	2022	25,000	Pave-T2-Resurf
Right of Way	2023	25,000	Pave-T2-Resurf
Right of Way	2024	25,000	Pave-T2-Resurf
Right of Way	2025	25,000	Pave-T2-Resurf
Right of Way	2026	25,000	Pave-T2-Resurf
Right of Way	2027	25,000	Pave-T2-Resurf
Right of Way	2028	25,000	Pave-T2-Resurf
Right of Way	2029	50,000	Pave-T2-Resurf
Right of Way	2030	50,000	Pave-T2-Resurf
Construction	2021	16,355,505	Pave-T2-Resurf
Construction	2022	19,550,000	Pave-T2-Resurf
Construction	2023	20,400,000	Pave-T2-Resurf
Construction	2024	20,400,000	Pave-T2-Resurf
Construction	2025	23,175,000	Pave-T2-Resurf
Construction	2026	23,175,000	Pave-T2-Resurf
Construction	2027	23,175,000	Pave-T2-Resurf
Construction	2028	23,175,000	Pave-T2-Resurf
Construction	2029	25,650,000	Pave-T2-Resurf
Construction	2030	25,650,000	Pave-T2-Resurf

Total \$225,005,505



8/12/2019

PROGRAM (STATEWIDE PROGRAMMATIC) (PAVE-T3/4-REHAB)

Route/Road TIER 3-4 ROADS

Category PRESERVATION & MAINTENANCE

Scope REHAB OF TIER 3 & 4 ROADS.

Strategy TIER 3

Phase	Year	Funding	Program
Construction	2021	2,750,000	Pave-T3-4-Rehab
Construction	2022	2,750,000	Pave-T3-4-Rehab
Construction	2023	2,750,000	Pave-T3-4-Rehab
Construction	2024	2,750,000	Pave-T3-4-Rehab
Construction	2025	2,750,000	Pave-T3-4-Rehab
Construction	2026	1,375,000	Pave-T3-4-Rehab
Construction	2027	1,375,000	Pave-T3-4-Rehab
Construction	2028	1,375,000	Pave-T3-4-Rehab
Construction	2029	1,375,000	Pave-T3-4-Rehab
Construction	2030	1,375,000	Pave-T3-4-Rehab
	Total	\$20,625,000	

Total \$20,625,000

Comments N



8/12/2019

PROGRAM (STATEWIDE PROGRAMMATIC) (PAVE-T3/4-RESUR)

Route/Road TIER 3/4 HIGHWAYS

Category PRESERVATION & MAINTENANCE

Scope RESURFACING TIER 3 AND 4 ROADWAYS.

Strategy TIER 3

Phase	Year	Funding	Program
Preliminary Engineering	2025	205,000	Pave-T3-4-Resurf
Preliminary Engineering	2026	205,000	Pave-T3-4-Resurf
Preliminary Engineering	2027	205,000	Pave-T3-4-Resurf
Preliminary Engineering	2028	205,000	Pave-T3-4-Resurf
Preliminary Engineering	2029	205,000	Pave-T3-4-Resurf
Preliminary Engineering	2030	205,000	Pave-T3-4-Resurf
Right of Way	2025	35,000	Pave-T3-4-Resurf
Right of Way	2026	35,000	Pave-T3-4-Resurf
Right of Way	2027	35,000	Pave-T3-4-Resurf
Right of Way	2028	35,000	Pave-T3-4-Resurf
Right of Way	2029	35,000	Pave-T3-4-Resurf
Right of Way	2030	35,000	Pave-T3-4-Resurf
Construction	2021	9,188,056	Pave-T3-4-Resurf
Construction	2022	18,350,000	Pave-T3-4-Resurf
Construction	2023	18,350,000	Pave-T3-4-Resurf
Construction	2024	18,350,000	Pave-T3-4-Resurf
Construction	2025	27,360,000	Pave-T3-4-Resurf
Construction	2026	16,235,000	Pave-T3-4-Resurf
Construction	2027	16,235,000	Pave-T3-4-Resurf
Construction	2028	16,235,000	Pave-T3-4-Resurf
Construction	2029	17,485,000	Pave-T3-4-Resurf
Construction	2030	17,485,000	Pave-T3-4-Resurf
	T-4-1	6470 740 050	

Total \$176,713,056

None Comments



8/12/2019

PROGRAM (STATEWIDE PROGRAMMATIC) (PVMRK)

Route/Road VARIOUS Category ROADSIDE

Scope STATEWIDE PAVEMENT MARKING ANNUAL PROJECT

Strategy ALL TIERS

Phase	Year	Funding	Program
Preliminary Engineering	2021	5,000	PVMRK
Preliminary Engineering	2022	5,000	PVMRK
Preliminary Engineering	2023	5,000	PVMRK
Preliminary Engineering	2024	5,000	PVMRK
Preliminary Engineering	2025	5,000	PVMRK
Preliminary Engineering	2026	5,000	PVMRK
Preliminary Engineering	2027	5,000	PVMRK
Preliminary Engineering	2028	5,000	PVMRK
Preliminary Engineering	2029	5,000	PVMRK
Preliminary Engineering	2030	5,000	PVMRK
Construction	2021	3,095,000	PVMRK
Construction	2022	3,095,000	PVMRK
Construction	2023	3,095,000	PVMRK
Construction	2024	3,095,000	PVMRK
Construction	2025	3,095,000	PVMRK
Construction	2026	3,095,000	PVMRK
Construction	2027	3,095,000	PVMRK
Construction	2028	3,095,000	PVMRK
Construction	2029	3,095,000	PVMRK
Construction	2030	3,095,000	PVMRK

\$31,000,000 Total

Comments



8/12/2019

PROGRAM (STATEWIDE PROGRAMMATIC) (RCTRL)

Route/Road VARIOUS Category MANDATED FEDERAL

Scope RECREATIONAL TRAILS FUND ACT- PROJECTS SELECTED ANNUALLY

Strategy TIER 6

Phase	Year	Funding	Program
Other	2021	1,562,500	RECTRAILS
Other	2022	1,562,500	RECTRAILS
Other	2023	1,562,500	RECTRAILS
Other	2024	1,562,500	RECTRAILS
Other	2025	1,562,500	RECTRAILS
Other	2026	1,562,500	RECTRAILS
Other	2027	1,562,500	RECTRAILS
Other	2028	1,562,500	RECTRAILS
Other	2029	1,562,500	RECTRAILS
Other	2030	1,562,500	RECTRAILS
	Total	\$15,625,000	

Total \$15,625,000

None Comments



8/12/2019

PROGRAM (STATEWIDE PROGRAMMATIC) (RRRCS)

Route/Road STATEWIDE RAILROAD CROSSINGS

Category MANDATED FEDERAL

Scope RECONSTRUCTION OF CROSSINGS, SIGNALS, & RELATED WORK (ANNUAL PROJECT)

Strategy ALL TIERS

Phase	Year	Funding	Program	
Preliminary Engineering	2021	250,000	RR-RCS *	
Preliminary Engineering	2022	250,000	RR-RCS *	
Preliminary Engineering	2023	250,000	RR-RCS *	
Preliminary Engineering	2024	250,000	RR-RCS *	
Preliminary Engineering	2025	250,000	RR-RCS *	
Preliminary Engineering	2026	250,000	RR-RCS *	
Preliminary Engineering	2027	125,000	RR-RCS *	
Preliminary Engineering	2028	125,000	RR-RCS *	
Preliminary Engineering	2029	125,000	RR-RCS *	
Preliminary Engineering	2030	125,000	RR-RCS *	
Right of Way	2021	5,000	RR-RCS *	
Right of Way	2022	5,000	RR-RCS *	
Right of Way	2023	5,000	RR-RCS *	
Right of Way	2024	5,000	RR-RCS *	
Right of Way	2025	5,000	RR-RCS *	
Right of Way	2026	5,000	RR-RCS *	
Right of Way	2027	5,000	RR-RCS *	
Right of Way	2028	5,000	RR-RCS *	
Right of Way	2029	5,000	RR-RCS *	
Right of Way	2030	5,000	RR-RCS *	
Construction	2021	925,000	RR-RCS *	
Construction	2022	925,000	RR-RCS *	
Construction	2023	925,000	RR-RCS *	
Construction	2024	925,000	RR-RCS *	
Construction	2025	925,000	RR-RCS *	
Construction	2026	925,000	RR-RCS *	
Construction	2027	925,000	RR-RCS *	
Construction	2028	925,000	RR-RCS *	
Construction	2029	925,000	RR-RCS *	
Construction	2030	925,000	RR-RCS *	
Other	2021	5,000	RR-RCS *	
Other	2022	5,000	RR-RCS *	
Other	2023	5,000	RR-RCS *	
Other	2024	5,000	RR-RCS *	



8/12/2019

Other	2025	5,000	RR-RCS *
Other	2026	5,000	RR-RCS *
Other	2027	5,000	RR-RCS *
Other	2028	5,000	RR-RCS *
Other	2029	5,000	RR-RCS *
Other	2030	5,000	RR-RCS *

Total \$11,350,000

Comments None

PROGRAM (STATEWIDE PROGRAMMATIC) (RR-REVOLV)

Route/Road STATEWIDE RAILROAD LINES

Category RAIL

Scope RAILROAD REVOLVING LOAN

Strategy ALL TIERS

Phase	Year	Funding	Program	
Construction	2022	1,500,000	RR-REVOLV	
Construction	2025	1,500,000	RR-REVOLV	
Construction	2028	1,500,000	RR-REVOLV	
	Total	\$4,500,000		



8/12/2019

PROGRAM (STATEWIDE PROGRAMMATIC) (RR-RSA)

Route/Road STATE-OWNED RAILROAD LINES

Category RAIL

Scope PERFORM CONSTRUCTION & MAINTENANCE ON THE STATE-OWNED RAILROAD LINES PER RSA

Strategy TIER 2

228.60	
220.00	

Phase	Year	Funding	Program
Preliminary Engineering	2021	50,000	RR-RSA-Funds
Preliminary Engineering	2022	50,000	RR-RSA-Funds
Preliminary Engineering	2023	50,000	RR-RSA-Funds
Preliminary Engineering	2024	50,000	RR-RSA-Funds
Preliminary Engineering	2025	50,000	RR-RSA-Funds
Preliminary Engineering	2026	50,000	RR-RSA-Funds
Preliminary Engineering	2027	50,000	RR-RSA-Funds
Preliminary Engineering	2028	50,000	RR-RSA-Funds
Preliminary Engineering	2029	50,000	RR-RSA-Funds
Preliminary Engineering	2030	50,000	RR-RSA-Funds
Construction	2021	450,000	RR-RSA-Funds
Construction	2022	450,000	RR-RSA-Funds
Construction	2023	450,000	RR-RSA-Funds
Construction	2024	450,000	RR-RSA-Funds
Construction	2025	450,000	RR-RSA-Funds
Construction	2026	450,000	RR-RSA-Funds
Construction	2027	450,000	RR-RSA-Funds
Construction	2028	450,000	RR-RSA-Funds
Construction	2029	450,000	RR-RSA-Funds
Construction	2030	450,000	RR-RSA-Funds
Other	2021	100,000	RR-RSA-Funds
Other	2022	100,000	RR-RSA-Funds
Other	2023	100,000	RR-RSA-Funds
Other	2024	100,000	RR-RSA-Funds
Other	2025	100,000	RR-RSA-Funds
Other	2026	100,000	RR-RSA-Funds
Other	2027	100,000	RR-RSA-Funds
Other	2028	100,000	RR-RSA-Funds
Other	2029	100,000	RR-RSA-Funds
Other	2030	100,000	RR-RSA-Funds
	Total	¢6 000 000	

Total \$6,000,000



8/12/2019

PROGRAM (STATEWIDE PROGRAMMATIC) (SAB)

Route/Road VARIOUS Category BRIDGES

Scope STATE AID BRIDGE PROGRAMMATIC PROJECT

Strategy TIER 5

Preliminary Engineering 2021 320 SAB * Preliminary Engineering 2022 10,133 SAB * Preliminary Engineering 2023 551 SAB * Preliminary Engineering 2024 -103,548 SAB *	
Preliminary Engineering 2023 551 SAB *	
, ,	
Preliminary Engineering 2024 -103,548 SAB *	
Preliminary Engineering 2025 780,702 SAB *	
Preliminary Engineering 2026 187,571 SAB *	
Preliminary Engineering 2027 565,635 SAB *	
Preliminary Engineering 2028 740,695 SAB *	
Preliminary Engineering 2029 1,275,000 SAB *	
Preliminary Engineering 2030 1,275,000 SAB *	
Right of Way 2021 51,400 SAB *	
Right of Way 2022 52,839 SAB *	
Right of Way 2023 1,182 SAB *	
Right of Way 2024 330,647 SAB *	
Right of Way 2025 414,137 SAB *	
Right of Way 2026 384,796 SAB *	
Right of Way 2027 394,433 SAB *	
Right of Way 2028 369,010 SAB *	
Right of Way 2029 425,000 SAB *	
Right of Way 2030 425,000 SAB *	
Construction 2021 80 SAB *	
Construction 2022 706 SAB *	
Construction 2023 -30 SAB *	
Construction 2024 -602,867 SAB *	
Construction 2025 -427,990 SAB *	
Construction 2026 1,222,836 SAB *	
Construction 2027 1,047,057 SAB *	
Construction 2028 3,467,868 SAB *	
Construction 2029 5,072,905 SAB *	
Construction 2030 6,800,000 SAB *	

Total \$24,161,068



8/12/2019

PROGRAM (STATEWIDE PROGRAMMATIC) (SPR1)

Route/Road STATE PLANNING & RESEARCH

Category MANDATED FEDERAL

Scope STATE PLANNING & RESEARCH - PLANNING ACTIVITIES COORDINATED BY NHDOT TO MEET

Strategy ALL TIERS

FEDERAL REGULATIONS

Phase	Year	Funding	Program
State Planning Research	2021	4,990,000	SPR1
State Planning Research	2022	4,990,000	SPR1
State Planning Research	2023	4,990,000	SPR1
State Planning Research	2024	4,990,000	SPR1
State Planning Research	2025	4,990,000	SPR1
State Planning Research	2026	4,990,000	SPR1
State Planning Research	2027	4,990,000	SPR1
State Planning Research	2028	4,990,000	SPR1
State Planning Research	2029	4,990,000	SPR1
State Planning Research	2030	4,990,000	SPR1
	Total	\$49,900,000	

Comments

None

PROGRAM (STATEWIDE PROGRAMMATIC) (SPR2)

Route/Road STATE PLANNING & RESEARCH

Category MANDATED FEDERAL

Scope STATE PLANNING & RESEARCH - PART #2 "RESEARCH"

Strategy ALL TIERS

Phase	Year	Funding	Program
State Planning Research	2021	840,282	SPR2
State Planning Research	2022	894,388	SPR2
State Planning Research	2023	900,200	SPR2
State Planning Research	2024	900,200	SPR2
State Planning Research	2025	900,200	SPR2
State Planning Research	2026	900,200	SPR2
State Planning Research	2027	900,200	SPR2
State Planning Research	2028	900,200	SPR2
State Planning Research	2029	900,200	SPR2
State Planning Research	2030	900,200	SPR2
	Total	¢0 026 270	

Total \$8,936,270



8/12/2019

PROGRAM (STATEWIDE PROGRAMMATIC) (STIC)

Route/Road VARIES Category INDIVIDUAL PROJECTS

Scope STIC INCENTIVES Strategy TIER 6

Phase	Year	Funding	Program
Other	2021	125,000	STIC
Other	2022	125,000	STIC
Other	2023	125,000	STIC
Other	2024	125,000	STIC
Other	2025	125,000	STIC
Other	2026	125,000	STIC
Other	2027	125,000	STIC
Other	2028	125,000	STIC
Other	2029	125,000	STIC
Other	2030	125,000	STIC
	Total	\$1 250 000	

Total \$1,250,000

Comments



8/12/2019

PROGRAM (STATEWIDE PROGRAMMATIC) (TA)

Route/Road VARIOUS Category MANDATED FEDERAL

Scope TRANSPORTATION ALTERNATIVES PROGRAM (TAP)

Strategy ALL TIERS

Phase	Year	Funding	Program
Preliminary Engineering	2021	19,360	TA *
Preliminary Engineering	2022	215,000	TA *
Preliminary Engineering	2023	315,950	TA *
Preliminary Engineering	2024	215,950	TA *
Preliminary Engineering	2025	315,950	TA *
Preliminary Engineering	2026	315,950	TA *
Preliminary Engineering	2027	315,950	TA *
Preliminary Engineering	2028	315,950	TA *
Preliminary Engineering	2029	315,950	TA *
Preliminary Engineering	2030	315,950	TA *
Right of Way	2021	2,725	TA *
Right of Way	2022	127,650	TA *
Right of Way	2023	127,650	TA *
Right of Way	2024	127,650	TA *
Right of Way	2025	127,650	TA *
Right of Way	2026	127,650	TA *
Right of Way	2027	127,650	TA *
Right of Way	2028	127,650	TA *
Right of Way	2029	127,650	TA *
Right of Way	2030	127,650	TA *
Construction	2021	457,902	TA *
Construction	2022	448,804	TA *
Construction	2023	107,066	TA *
Construction	2024	141,152	TA *
Construction	2025	214,108	TA *
Construction	2026	11,431	TA *
Construction	2027	1,775,309	TA *
Construction	2028	2,748,400	TA *
Construction	2029	2,748,400	TA *
Construction	2030	2,748,400	TA *
	Total	\$15 214 507	

Total \$15,214,507



8/12/2019

PROGRAM (STATEWIDE PROGRAMMATIC) (TPK-R&R)

Route/Road TURNPIKES Category PRESERVATION & MAINTENANCE

Scope TURNPIKE RENEWAL & REHABILITATION

PROGRAM ON THE FEET, BLUE STAR &

SPAULDING TURNPIKES.

Strategy ALL TIERS

Phase	Year	Funding	Program
Construction	2021	843,425	TRR *
Construction	2022	10,049,006	TRR *
Construction	2023	14,400,000	TRR *
Construction	2024	13,300,000	TRR *
Construction	2025	13,600,000	TRR *
Construction	2026	13,800,000	TRR *
Construction	2027	14,100,000	TRR *
Construction	2028	14,400,000	TRR *
Construction	2029	14,700,000	TRR *
Construction	2030	15,000,000	TRR *
	Total	\$124,192,431	

Comments None

PROGRAM (STATEWIDE PROGRAMMATIC) (TRAC)

Route/Road TRANSPORTATION AND CIVIL ENGINEERING

PROGRAM

Scope IMPLEMENT AND PARTICIPATE IN AASHTO TRAC

PROGRAM IN LOCAL HIGH SCHOOLS.

Category INDIVIDUAL PROJECTS

Strategy ALL TIERS

Phase	Year	Funding	Program
Other	2021	22,000	TRAC
Other	2022	22,000	TRAC
Other	2023	22,000	TRAC
Other	2024	22,000	TRAC
Other	2025	22,000	TRAC
Other	2026	22,000	TRAC
Other	2027	22,000	TRAC
Other	2028	22,000	TRAC
Other	2029	22,000	TRAC
Other	2030	22,000	TRAC
	Total	\$220,000	

Total \$220,000



8/12/2019

PROGRAM (STATEWIDE PROGRAMMATIC) (TRAIN)

Route/Road TRAINING Category INDIVIDUAL PROJECTS

Scope ANNUAL TRAINING PROGRAM (ANNUAL PROJECT)

Strategy ALL TIERS

Phase	Year	Funding	Program
Other	2021	250,000	TRAIN
Other	2022	250,000	TRAIN
Other	2023	250,000	TRAIN
Other	2024	250,000	TRAIN
Other	2025	250,000	TRAIN
Other	2026	250,000	TRAIN
Other	2027	250,000	TRAIN
Other	2028	250,000	TRAIN
Other	2029	250,000	TRAIN
Other	2030	250,000	TRAIN
	Total	\$2,500,000	

Comments None

PROGRAM (STATEWIDE PROGRAMMATIC) (TRCK-WGHT-SFTY)

Route/Road VARIOUS Category INDIVIDUAL PROJECTS

Scope TRUCK WEIGHT SAFETY INSPECTION & MAINTENANCE PROGRAM

Strategy ALL TIERS

Phase	Year	Funding	Program
Other	2021	100,000	TRCK-WGHT-SFTY
Other	2022	100,000	TRCK-WGHT-SFTY
Other	2023	100,000	TRCK-WGHT-SFTY
Other	2024	100,000	TRCK-WGHT-SFTY
Other	2025	100,000	TRCK-WGHT-SFTY
Other	2026	100,000	TRCK-WGHT-SFTY
Other	2027	100,000	TRCK-WGHT-SFTY
Other	2028	100,000	TRCK-WGHT-SFTY
Other	2029	100,000	TRCK-WGHT-SFTY
Other	2030	100,000	TRCK-WGHT-SFTY
	Total	¢4 000 000	

Total \$1,000,000



8/12/2019

PROGRAM (STATEWIDE PROGRAMMATIC) (TSMO)

Route/Road TRANSPORTATION SYSTEMS MANAGEMENT AND

OPERATIONS

Category INDIVIDUAL PROJECTS

Scope STATEWIDE TRANSPORTATION SYSTEMS

MANAGEMENT AND OPERATIONS, ITS TECHNOLOGIES, TRAVELER INFO

Strategy TIER 6

Phase	Year	Funding	Program
Other	2021	350,000	TSMO
Other	2022	350,000	TSMO
Other	2023	350,000	TSMO
Other	2024	350,000	TSMO
Other	2025	350,000	TSMO
Other	2026	350,000	TSMO
Other	2027	350,000	TSMO
Other	2028	350,000	TSMO
Other	2029	350,000	TSMO
Other	2030	350,000	TSMO
	Total	\$3,500,000	

Comments None

PROGRAM (STATEWIDE PROGRAMMATIC) (UBI)

Route/Road VARIOUS Category BRIDGES

Scope UNDERWATER BRIDGE INSPECTION (ANNUAL PROJECT)

Strategy ALL TIERS

Phase	Year	Funding	Program
Other	2021	50,000	UBI *
Other	2022	50,000	UBI *
Other	2023	60,000	UBI *
Other	2024	60,000	UBI *
Other	2025	60,000	UBI *
Other	2026	60,000	UBI *
Other	2027	60,000	UBI *
Other	2028	60,000	UBI *
Other	2029	60,000	UBI *
Other	2030	60,000	UBI *
	T-4-1	#500.000	

Total \$580,000



8/12/2019

PROGRAM (STATEWIDE PROGRAMMATIC) (USSS)

Route/Road VARIOUS Category ROADSIDE

Scope PROJECT TO UPDATE SIGNING ON STATE SYSTEM

Strategy ALL TIERS

Phase	Year	Funding	Program
Preliminary Engineering	2021	30,000	USSS *
Preliminary Engineering	2022	30,000	USSS *
Preliminary Engineering	2023	30,000	USSS *
Preliminary Engineering	2024	30,000	USSS *
Preliminary Engineering	2025	30,000	USSS *
Preliminary Engineering	2026	30,000	USSS *
Preliminary Engineering	2027	30,000	USSS *
Preliminary Engineering	2028	30,000	USSS *
Preliminary Engineering	2029	30,000	USSS *
Preliminary Engineering	2030	30,000	USSS *
Construction	2021	500,000	USSS *
Construction	2022	500,000	USSS *
Construction	2023	500,000	USSS *
Construction	2024	500,000	USSS *
Construction	2025	500,000	USSS *
Construction	2026	500,000	USSS *
Construction	2027	500,000	USSS *
Construction	2028	500,000	USSS *
Construction	2029	500,000	USSS *
Construction	2030	500,000	USSS *

\$5,300,000 Total

Comments