# THE NEW HAMPSHIRE DEPARTMENT OF TRANSPORTATION'S RECOMMENDATIONS FOR THE TEN YEAR TRANSPORTATION IMPROVEMENT PLAN 2023 - 2032

## **Projects Only**

SUBMITTED TO THE GOVERNOR AS A DRAFT FOR CONSIDERATION AND INPUT

PURSUANT TO RSA 228:99 OF THE LAWS OF NEW HAMPSHIRE

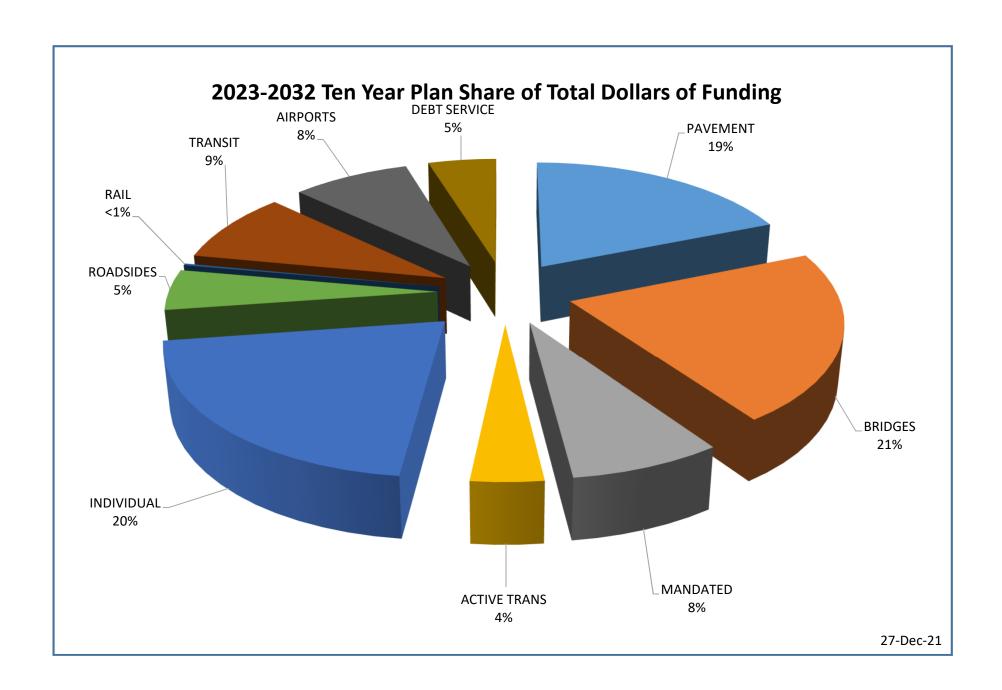


PROJECTS LISTED ALPHABETICALLY



PREPARED BY THE NEW HAMPSHIRE DEPARTMENT OF TRANSPORTATION

**December 27, 2021** 



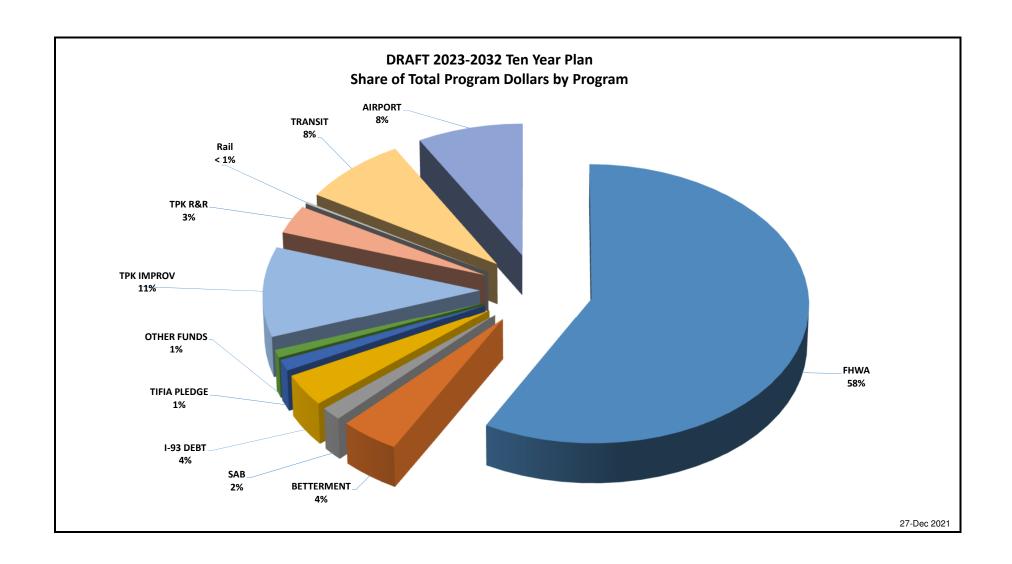
#### DRAFT 2023 - 2032 Ten Year Plan All Funding

	CAL AR	P	AVEMENT	BRIDGES	ANDATED EDERAL	ACTIVE TRANS	INDIVIDUAL PROJECTS	R	ROADSIDES	RAIL	TRANSIT	,	AIRPORTS		DEBT SERVICE	GRAND TOTAL
20	)23	\$	89.60	\$ 157.44	\$ 39.00	\$ 20.46	\$ 91.44	\$	28.59	\$ 0.60	\$ 42.18	\$	32.14	\$	19.57	\$ 521.03
20	)24	\$	66.04	\$ 118.36	\$ 40.32	\$ 45.77	\$ 100.63	\$	20.26	\$ 0.60	\$ 38.51	\$	35.70	\$	19.27	\$ 485.45
20	)25	\$	82.11	\$ 99.93	\$ 35.80	\$ 34.47	\$ 115.19	\$	21.33	\$ 2.10	\$ 39.23	\$	13.41	\$	18.92	\$ 462.49
20	)26	\$	71.36	\$ 72.79	\$ 36.26	\$ 20.02	\$ 136.18	\$	23.56	\$ 0.60	\$ 39.97	\$	33.02	\$	23.41	\$ 457.17
20	)27	\$	85.37	\$ 95.13	\$ 37.26	\$ 8.84	\$ 117.29	\$	24.56	\$ 0.60	\$ 40.82	\$	37.52	\$	23.41	\$ 470.79
20	)28	\$	85.32	\$ 90.16	\$ 33.48	\$ 9.36	\$ 92.62	\$	24.32	\$ 2.10	\$ 41.48	\$	25.60	\$	23.41	\$ 427.85
20	)29	\$	100.71	\$ 102.51	\$ 36.84	\$ 9.37	\$ 60.38	\$	20.93	\$ 0.60	\$ 42.26	\$	15.53	\$	23.41	\$ 412.54
20	030	\$	103.17	\$ 97.94	\$ 33.12	\$ 12.88	\$ 70.61	\$	22.80	\$ 0.60	\$ 43.07	\$	27.18	\$	23.41	\$ 434.77
20	)31	\$	101.80	\$ 104.98	\$ 33.81	\$ 5.23	\$ 69.76	\$	25.31	\$ 2.10	\$ 43.79	\$	25.94	\$	23.41	\$ 436.13
20	)32	\$	90.66	\$ 58.17	\$ 33.53	\$ 5.12	\$ 119.66	\$	25.87	\$ 0.60	\$ 45.03	\$	135.94	\$	23.41	\$ 537.97
TO	TAL	\$	876.14	\$ 997.41	\$ 359.42	\$ 171.52	\$ 973.77	\$	237.50	\$ 10.50	\$ 416.34	\$	381.99	\$	221.60	\$ 4,646.19
% <b>T</b> (	OTAL		19%	21%	8%	4%	21%		5%	0%	9%		8%	)	5%	100%

<sup>~</sup> Dollars include indirect costs and inflation (2.8%)

27-Dec-21

 $<sup>^\</sup>sim$  Totals adjusted in Individual years to account for estimated bridge work  $^\sim$  Grand Total include \$1.4M State Aid Highway



#### DRAFT 2023-2032 Ten Year Plan Total Program Dollars by FY

	Road and Bridge Mode										Other Modes				
	Highway Funded										Non-Highway Funded				
	SB367														
FY	FHWA <sup>1,2,3</sup>		Betterment <sup>4</sup>	SAB <sup>5,6,7</sup>	I-93 Debt Service	TIFIA Pledged Paving & Bridge	Other <sup>8</sup> Matching Funds	Sub Total	Turnpike Improvement	Turnpike R&R	Rail	Transit <sup>9, 10</sup>	Airport <sup>10</sup>	TYP FY Total	% of Total Program
2023	\$ 298	.68	\$ 20.95	\$ 17.59	\$ 2.20	\$ 24.74	\$ 24.12	\$ 388.28	\$ 43.09	\$ 18.50	\$ 0.60	\$ 38.43	\$ 32.14	\$ 521.03	11.2%
2024	\$ 297	.85	\$ 20.60	\$ 9.06	\$ 2.20	\$ 20.64	\$ 2.21	\$ 352.56	\$ 47.83	3 \$ 14.00	\$ 0.60	\$ 34.76	\$ 35.70	\$ 485.45	10.4%
2025	\$ 290	.94	\$ 20.40	\$ 8.50	\$ 2.19	\$ 14.34	\$ 5.84	\$ 342.22	\$ 54.29	9 \$ 15.00	\$ 2.10	\$ 35.48	\$ 13.41	\$ 462.49	10.0%
2026	\$ 285	.55	\$ 20.15	\$ 6.09	\$ 23.41	\$ -	\$ 2.71	\$ 337.91	\$ 33.62	2 \$ 15.80	\$ 0.60	\$ 36.22	\$ 33.02	\$ 457.17	9.8%
2027	\$ 29	.50	\$ 19.98	\$ 5.74	\$ 23.41	\$ -	\$ 0.18	\$ 340.81	\$ 39.40	\$ 15.50	\$ 0.60	\$ 36.97	\$ 37.52	\$ 470.79	10.1%
2028	\$ 244	.79	\$ 19.78	\$ 5.39	\$ 23.41	\$ -	\$ 2.13			3 \$ 15.00	\$ 2.10	\$ 37.73	\$ 25.60	\$ 427.85	9.2%
2029	\$ 246	.17	\$ 19.58	\$ 5.04	\$ 23.41	\$ -	\$ 4.83	\$ 299.02	\$ 44.1	7 \$ 14.70	\$ 0.60	\$ 38.51	\$ 15.53	\$ 412.54	8.9%
2030	\$ 246	.86	\$ 19.38	\$ 4.74	\$ 23.41	\$ -	\$ 0.05	\$ 294.43	\$ 58.2	5 \$ 15.00	\$ 0.60	\$ 39.31	\$ 27.18	\$ 434.77	9.4%
2031	\$ 244	.21	\$ 19.23	\$ 4.43	\$ 23.41	\$ -	\$ 0.05	\$ 291.33	\$ 61.43	3 \$ 15.30	\$ 2.10	\$ 40.04	\$ 25.94	\$ 436.13	9.4%
2032	\$ 243	.91	\$ 19.05	\$ 4.13	\$ 23.41	\$ -	\$ 0.05	\$ 290.55	\$ 54.5	\$ 15.60	\$ 0.60	\$ 40.78	\$ 135.94	\$ 537.97	11.6%
Program Total	\$ 2,690	.46	\$ 199.08	\$ 70.72	\$ 170.42	\$ 59.72	\$ 42.17	\$ 3,232.58	\$ 488.50	\$ 154.40	\$ 10.50	\$ 378.23	\$ 381.99	\$ 4,646.19	100.0%
% of Highway Funded	83.2%		6.2%	2.2%	5.3%	1.8%	1.3%	100.0%							
% of TYP Funds	57.9%		4.3%	1.5%	3.7%	1.3%	0.9%		10.5%	3.3%	0.2%	8.1%	8.2%	100.0%	
Revenue	\$2,71	.41	\$199.08		\$300.87		\$42.17	\$3,253.53	\$488.50	\$154.40	\$10.50	\$378.23	\$381.99	\$4,667.14	]
Surplus/(Deficit)	\$20	.95	\$0.00		\$0.00		\$0.00	\$20.95	\$0.00	\$0.00	\$0.00	\$0.00	\$0.00	\$20.95	

Notes: 1. FHWA: I-93 Expansion Payments for GARVEE Debt Service are included

FHWA: Figures include indirect costs

3. FHWA: Revenue based on anticipated Infrastructure bill 2023 - 2026 and level funded there after.

Betterment: Program adjusted to reflect forecasted revenues

5. State Aid Bride (SAB): Program adjusted to reflect forecasted revenues and includes carryover funds

6. State Aid Bride (SAB): Program includes 20% match component

7. State Aid Bride (SAB): 2023 funding includes other non-formula federal funds (FEMA)

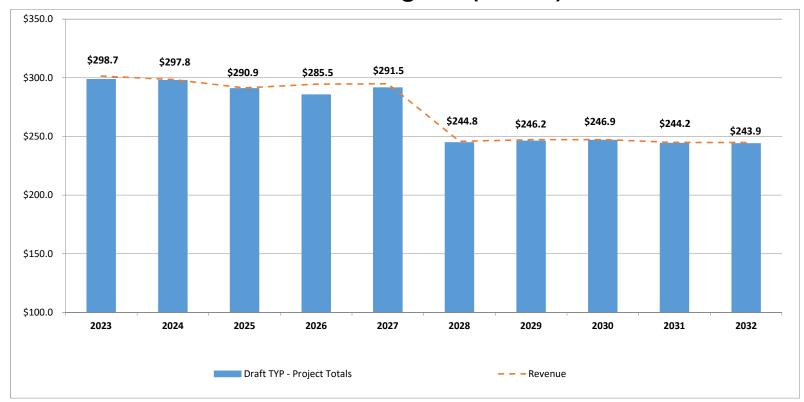
8. Other Matching Funds: Total comprised from project matching costs Maine, Vermont, and municipalities + \$1.4M remaining SAH funds

9. Transit: Self-funded FTA programs and projects are limited to available funds

10. Additional Transit and Airport funding from IIJA not included (to be determined)

~ Dollars include annual inflation (2.80%)

## DRAFT 2023-2032 Ten Year Plan Federal Aid Program (FHWA)



Estimated Federal Formula Revenue = \$2,399

Non-Federal Formula Revenue = \$312

Total Federal Revenue = \$2,711

- ~ Dollars in millions
- ~ CMAQ Allocation \$2.2M transfer to FTA, \$2.2M flexed to other Fed-Aid programs, \$6.7M available for grant rounds
- ~ FY2023 FY2027 include Additional Bridge funds (\$45M/Year) and EV Infrastructure funds (3.46M/Year) allocated under the Bipartisan Infrastructure Law



12/27/2021

**AAFS IMPLEMENTATION (43003)** 

Route/Road STATEWIDE

Category INDIVIDUAL PROJECTS

Scope IMPLEMENTATION OF SOFTWARE FOR BRIDGE

AND PAVEMENT MANAGEMENT SYSTEMS

Strategy ALL TIERS

Phase	Year	Funding	Program	
State Planning Research	2023	157,648	SPR1	
State Planning Research	2024	165,629	SPR1	
State Planning Research	2025	173,379	SPR1	
	Total	\$496,656	Previous Funding	\$603,481

**Previous Funding** \$603,481 **Current TYP Funding** \$496,656 **Future Funding Required** \$0 \$1,100,137

**Total Project Cost** 

**Comments** None

**ALBANY (29597)** 

Route/Road NH 16 Category INDIVIDUAL PROJECTS

Scope SHOULDER WIDENING AND PAVEMENT

RESURFACING TO ENABLE INSTALLATION OF

**CENTERLINE RUMBLE STRIPS** 

Strategy TIER 2

Phase	Year	Funding	Program
Construction	2025	892,700	None-Highway
Construction	2026	324,557	Bridg-T1-2-Main-Pres
Construction	2026	6,332,894	None-Highway
Construction	2027	3,409,746	None-Highway

**Total** \$10,959,897 **Previous Funding** \$2,077,900 **Current TYP Funding** \$10,959,897 **Future Funding Required** \$0 \$13,037,797

**Total Project Cost** 



12/27/2021

#### **ALLENSTOWN (43538)**

Route/Road MAIN ST.

Category INDIVIDUAL PROJECTS

Scope COMPLETE STREETS IMPROVEMENTS TO MAIN ST.

Strategy TIER 4

Phase	Year	Funding	Program
Preliminary Engineering	2027	505,148	None-Highway
Right of Way	2030	137,195	None-Highway
Construction	2032	3,044,690	None-Highway

\$3,687,033 **Previous Funding** \$0 \$3,687,033 **Current TYP Funding Future Funding Required Total Project Cost** \$3,687,033

Comments Central New Hampshire Regional Planning Commission priority project for the 2023-2032 Ten Year Plan

Total

**ALSTEAD (40649)** 

Route/Road HILL ROAD OVER DARBY BROOK

Category BRIDGES

Scope BRIDGE REHABILITATION-HILL ROAD OVER DARBY

Strategy TIER 5

BROOK-BR. #159-134

Phase	Year	Funding	Program	
Preliminary Engineering	2024	46,671	SAB *	
Construction	2027	303,097	SAB *	
	Total	\$349,769	Previous Funding	\$0

\$349,769 **Current TYP Funding Future Funding Required** \$0 **Total Project Cost** 

\$349,769



12/27/2021

**ALSTEAD (40661)** 

Route/Road COMSTOCK ROAD OVER DARBY BROOK

Category BRIDGES

Scope BRIDGE REPLACEMENT-COMSTOCK ROAD OVER

Strategy TIER 5

DARBY BROOK-BR. #046/141

Phase	Year	Funding	Program
Preliminary Engineering	2023	140,000	SAB *
Right of Way	2023	10,000	SAB *
Construction	2024	1,036,504	SAB *

\$1,186,504

**Previous Funding** \$0 **Current TYP Funding** \$1,186,504 **Future Funding Required Total Project Cost** \$1,186,504

**Comments** None

**ALTON (40624)** 

Route/Road NH 11

Category RED LIST BRIDGES

Strategy TIER 2

Scope ADDRESS RED LIST BRIDGE CARRYING NH 11

Year

OVER MERRYMEETING RIVER (BR NO 163/184)

**Total** 

**Total** 

**Program** 

2023 1,696,200 Bridg-T1-2-Rehab-Rcn

**Funding** 

\$1,696,200

**Previous Funding** \$605,000 **Current TYP Funding** \$1,696,200 **Future Funding Required** \$0

> **Total Project Cost** \$2,301,200

**Comments** None

Phase

Construction



12/27/2021

**ALTON (43439)** 

Route/Road NH 11 Category BRIDGES

Scope ADDRESS BRIDGE (157/193) CARRYING NH 11 OVER BK BAY LAKE WIINIPESAUKEE IN THE TOWN

OF ALTON.

Strategy TIER 2

Phase	Year	Funding	Program
Preliminary Engineering	2027	122,847	Bridg-T1-2-Rehab-Rcn
Preliminary Engineering	2028	63,143	Bridg-T1-2-Rehab-Rcn
Preliminary Engineering	2029	32,456	Bridg-T1-2-Rehab-Rcn
Preliminary Engineering	2030	33,364	Bridg-T1-2-Rehab-Rcn
Right of Way	2029	6,491	Bridg-T1-2-Rehab-Rcn
Construction	2030	734,019	Bridg-T1-2-Rehab-Rcn

**Total** \$992,321 **Previous Funding** \$0 **Current TYP Funding** \$992,321 **Future Funding Required** \$0 **Total Project Cost** \$992,321

Comments None

**AMHERST (40654)** 

Route/Road MONT VERNON ROAD OVER CEASARS BROOK Category BRIDGES

Scope BRIDGE REPLACEMENT-MONT VERNON ROAD

OVER CEASARS BROOK-BR. #112/071

Strategy TIER 5

Phase	Year	Funding	Program	
Preliminary Engineering	2023	183,550	SAB *	
Right of Way	2023	1,028	SAB *	
Construction	2023	315,339	SAB *	
Construction	2024	419,279	SAB *	
	Total	\$919,196	Previous Funding	<b>\$0</b>

\$0 **Current TYP Funding** \$919,196 **Future Funding Required** \$0 **Total Project Cost** \$919,196



12/27/2021

**AMHERST (40657)** 

Route/Road THORNTON FERRY ROAD OVER BEAVER BROOK

Category BRIDGES

Scope BRIDGE REPLACEMENT-THORNTON FERRY ROAD

**Total** 

Strategy TIER 5

OVER BEAVER BROOK-BR. #145/106

Phase	Year	Funding	Program
Preliminary Engineering	2023	229,656	SAB *
Right of Way	2024	5,140	SAB *
Construction	2024	1,448,948	MOBIL

\$1,683,744

Previous Funding \$0
Current TYP Funding \$1,683,744
Future Funding Required \$0
Total Project Cost \$1,683,744

**Comments** None

**AMHERST (42593)** 

Route/Road AMHERST RAIL TRAIL

Category INDIVIDUAL PROJECTS

Scope RAIL TRAIL BETWEEN BABOOSIC LAKE ROAD AND WALNUT HILL ROAD, LOCATED ON ABANDONED

Strategy TIER 6

RR ROW.

Phase	Year	Funding	Program
Preliminary Engineering	2026	88,516	None-Other
Right of Way	2028	187,084	None-Other
Construction	2029	576,966	None-Other

 Total
 \$852,566
 Previous Funding
 \$0

 Current TYP Funding
 \$852,566
 Future Funding Required
 \$0

 Total Project Cost
 \$852,566

Comments Nashua Regional Planning Commission priority project for the 2021-2030 Ten Year Plan



12/27/2021

**ANDOVER (20650)** 

Route/Road NH 11 Category BRIDGES

Scope REPLACE 2 BRIDGES - NH 11 OVER NHRR(ABD)

(208/137)

Strategy TIER 2 (206/137) AND NH 11 OVER SUCKER BROOK

Phase	Year	Funding	Program	
Construction	2023	2,261,600	Bridg-T1-2-Rehab-Rcn	
Construction	2024	4,649,850	Bridg-T1-2-Rehab-Rcn	
	Total	\$6,911,450	Previous Funding	\$1,012,000
			Current TYP Funding	\$6.911.450

C..... din ...

450 **Future Funding Required** \$0 **Total Project Cost** \$7,923,450

**Comments** None

**ANDOVER (41407)** 

Route/Road LAWRENCE ROAD OVER BLACKWATER RIVER Category BRIDGES

Scope BRIDGE REPLACEMENT-LAWRENCE ROAD OVER

**Total** 

Strategy TIER 5

BLACKWATER RIVER-BR. #098/093

Phase	Year	Funding	Program
Preliminary Engineering	2024	293,286	SAB *
Right of Way	2024	5,140	SAB *
Construction	2024	3,646,176	MOBIL

\$3,944,603

**Previous Funding** \$0 **Current TYP Funding** \$3,944,603 **Future Funding Required** \$0 **Total Project Cost** \$3,944,603



12/27/2021

**ANTRIM (14942)** 

Route/Road HIGH STREET OVER GREAT BROOK

Category RED LIST BRIDGES

Scope BRIDGE REPLACEMENT -HIGH STREET OVER

GREAT BROOK - 174/070 {RED LIST}

Strategy TIER 5

Phase	Year	Funding	Program	
Preliminary Engineering	2023	92,520	SAB *	
Right of Way	2023	10,280	SAB *	
Construction	2023	205,600	SAB *	
Construction	2024	211,357	SAB *	
	Total	\$519,757	Previous Funding	

**Previous Funding** \$0 **Current TYP Funding** \$519,757 **Future Funding Required** \$0 **Total Project Cost** \$519,757

**Comments** None

**ANTRIM (42579)** 

Route/Road NH ROUTE 31 Category RED LIST BRIDGES

Scope ADDRESS RED LIST BRIDGE (133/132) CARRYING

**ANTRIM** 

Strategy TIER 3 NH 31 OVER STEEL POND BROOK IN THE TOWN OF

Phase	Year	Funding	Program
Preliminary Engineering	2025	189,430	Bridg-T3-4-Rehab-Rcn
Preliminary Engineering	2027	133,458	Bridg-T3-4-Rehab-Rcn
Construction	2030	1,449,853	Bridg-T3-4-Rehab-Rcn

**Total** \$1,772,741 **Previous Funding** \$0 **Current TYP Funding** \$1,772,741 **Future Funding Required** \$0

> **Total Project Cost** \$1,772,741



12/27/2021

#### **ASHLAND - BRIDGEWATER (24904)**

Route/Road US ROUTE 3

Category BRIDGES

Scope ADDRESS BRIDGE CARRYING US 3 & NH25 OVER NHRR AND PEMIGEWASSET RIVER (BR NO 076/080)

Strategy TIER 2

Phase	Year	Funding	Program	
Construction	2023	6,784,800	Bridg-T1-2-Rehab-Rcn	
	Total	\$6,784,800	Previous Funding	\$796,000
			Current TYP Funding	\$6,784,800
			Future Funding Required	\$0
			Total Project Cost	\$7,580,800

**Comments** None

**AUBURN (29316)** 

Route/Road GRIFFIN MILL ROAD OVER MAPLE FALLS BROOK Category RED LIST BRIDGES

Scope BRIDGE REHABILITATION-GRIFFIN MILL RD OVER

Strategy TIER 5

MAPLE FALLS BROOK-BR. #095/127

Phase	Year	Funding	Program	
Preliminary Engineering	2023	144,488	SAB *	
Right of Way	2023	5,432	SAB *	
Construction	2023	275,939	SAB *	
Construction	2024	437,783	SAB *	
	Total	\$863,641	Previous Funding	 \$0

Current TYP Funding \$863,641

Future Funding Required \$0

Total Project Cost \$863,641



12/27/2021

\$382,361

#### **BARRINGTON (16402)**

Route/Road US ROUTE 4

Category ROADSIDE

Scope ROUTE 4 CULVERT REPLACEMENT JUST WEST OF

Strategy TIER 2

**TOPAZ DRIVE** 

Phase	Year	Funding	Program	
Right of Way	2023	17,925	CRDR *	
Construction	2023	944,059	CRDR *	
Construction	2024	798,507	CRDR *	

**Total** \$1,760,491 **Previous Funding** 

**Current TYP Funding** \$1,760,491 **Future Funding Required** \$0

> \$2,142,852 **Total Project Cost**

Comments None

**BARRINGTON (26722)** 

Route/Road GREEN HILL RD OVER ISINGLASS RIVER

Category BRIDGES

Scope BRIDGE REHABILITATION-GREENHILL RD OVER

ISINGLASS RIVER-BR. #109/162

Strategy TIER 5

Phase	Year	Funding	Program	
Construction	2023	926,232	SAB *	
	Total	\$926,232	Previous Funding	\$1,073,879

**Current TYP Funding** \$926,232 **Future Funding Required** \$0

**Total Project Cost** \$2,000,111



12/27/2021

**BARRINGTON (41410)** 

Route/Road OLD CANAAN ROAD OVER SPRUCE BROOK

Category BRIDGES

Scope BRIDGE REPLACEMENT-OLD CANAAN ROAD OVER

SPRUCE BROOK-BR. #052/059

Strategy TIER 5

Phase	Year	Funding	Program	
Preliminary Engineering	2023	134,791	SAB *	
Right of Way	2024	5,140	SAB *	
Construction	2025	975,461	SAB *	
	Total	\$1,115,392	Previous Funding	\$0

Previous Funding \$0
Current TYP Funding \$1,115,392
Future Funding Required \$0
Total Project Cost \$1,115,392

**Comments** None

**BARRINGTON (41415)** 

Route/Road US ROUTE 4

Category RED LIST BRIDGES

Strategy TIER 2

Scope REHAB OR REPLACEMENT OF RED LIST BRIDGE

CARRYING US 4 OVER OYSTER RIVER IN THE

TOWN OF BARRINGTON

Phase	Year	Funding P	rogram
Right of Way	2023	141,350 B	ridg-T1-2-Rehab-Rcn
Construction	2023	1,379,576 B	ridg-T1-2-Rehab-Rcn
Construction	2024	1,418,204 B	ridg-T1-2-Rehab-Rcn

Total \$2,939,130 Previous Funding \$577,500

Current TYP Funding \$2,939,130

Future Funding Required \$0

Total Project Cost \$3,516,630



12/27/2021

#### **BARRINGTON (43547)**

Route/Road NH 9 Category INDIVIDUAL PROJECTS

Scope PEDESTRIAN SAFETY IMPROVEMENTS ALONG NH

9 INCLUDING SIDEWALKS AND ADA CROSSINGS AT

NH 9/NH 125

Phase	Year	Funding	Program
Preliminary Engineering	2026	184,271	None-Highway
Right of Way	2029	26,692	None-Highway
Construction	2031	1,008,409	None-Highway

 Total
 \$1,219,371
 Previous Funding
 \$0

 Current TYP Funding
 \$1,219,371

 Future Funding Required
 \$0

 Total Project Cost
 \$1,219,371

Strategy TIER 3

Comments Strafford Regional Planning Commission priority project for the 2023-2032 Ten Year Plan

**BEDFORD - MERRIMACK (16100)** 

Route/Road F.E. EVERETT TPK Category INDIVIDUAL PROJECTS

Scope IMPROVEMENT TO BEDFORD MAINLINE TOLL

PLAZA TO INSTITUTE ALL ELECTRONIC TOLLING

Strategy TIER 1

Phase	Year	Funding	Program	
Construction	2023	2,056,000	TPK *	
Construction	2024	9,194,021	TPK *	
	Total	\$11,250,021	Previous Funding	\$2,205,000
			Current TYP Funding	\$11,250,021

Current TYP Funding \$11,250,021
Future Funding Required \$0

Total Project Cost \$13,455,021



12/27/2021

**BEDFORD (21684)** 

Route/Road CATESBY LANE

Category BRIDGES

Scope BRIDGE REPLACEMENT-CATESBY LANE OVER

Strategy TIER 5

MCQUADE BROOK-BR. #102/098 (NEW)

Total

**Total** 

Phase	Year	Funding	Program	
Preliminary Engineering	2023	139,599	SAB *	
Right of Way	2023	5,584	SAB *	
Construction	2023	449,000	SAB *	
Construction	2025	474,496	SAB *	

\$1,068,679

Previous Funding \$0
Current TYP Funding \$1,068,679
Future Funding Required \$0
Total Project Cost \$1,068,679

**Comments** None

**BEDFORD (24217)** 

Route/Road BEALS RD OVER BABOOSIC BROOK

Category BRIDGES

Scope BRIDGE REPLACEMENT-BEALS RD OVER

BABOOSIC BROOK-BR. #105-055

Strategy TIER 5

Phase	Year	Funding	Program
Preliminary Engineering	2023	151,136	SAB *
Right of Way	2023	5,000	SAB *
Construction	2023	963,322	SAB *

\$1,119,458 Previous Funding \$0

Current TYP Funding \$1,119,458

Future Funding Required \$0

Total Project Cost \$1,119,458



12/27/2021

**BEDFORD (40664)** 

Route/Road US 3 Category INDIVIDUAL PROJECTS

Scope US 3 WIDENING FROM HAWTHORNE DRIVE NORTH TO MANCHESTER AIRPORT ACCESS ROAD

Strategy TIER 2

3 1,583,120 3 280,188	<u> </u>
	None-Highway
0.445.754	
3,115,751	None-Highway
5,013,814	None-Highway
4,420,041	None-Highway
3 4,543,802	None-Highway
6,019,820	None-Highway
	5,013,814 7 4,420,041 8 4,543,802 9 6,019,820

\$24,976,537

**Previous Funding** \$275,000 **Current TYP Funding** \$24,976,537 **Future Funding Required Total Project Cost** \$25,251,537

Comments Southern New Hampshire Planning Commission priority project for the 2017-2026 Ten Year Plan

**Total** 

Total

**BELMONT (43352)** 

Route/Road NH 140 AND MAIN STREET

Category INDIVIDUAL PROJECTS

Scope IMPROVE INTERSECTION SAFETY AND

Strategy TIER 5

CONGESTION.

Phase	Year	Funding	Program
Preliminary Engineering	2023	84,810	None-Highway
Right of Way	2023	32,220	None-Highway
Construction	2025	550,406	None-Highway

\$667,436

**Previous Funding** \$110,000 **Current TYP Funding** \$667,436 **Future Funding Required** \$0 **Total Project Cost** \$777,436



12/27/2021

**BERLIN (43523)** 

Route/Road NH 16 Category INDIVIDUAL PROJECTS

Scope ROADWAY IMPROVEMENTS TO NH 16 FROM CLEVELAND BRIDGE/HUTCHINS STREET TO

EXCHANGE ST.

Strategy TIER 5

_,			
Phase	Year	Funding	Program
Preliminary Engineering	2027	459,225	None-Highway
Right of Way	2030	31,181	None-Highway
Construction	2032	5,272,191	None-Highway

\$5,762,597 **Previous Funding** \$0 **Current TYP Funding** \$5,762,597 **Future Funding Required Total Project Cost** \$5,762,597

Comments North Country Council priority project for the 2023-2032 Ten Year Plan

**BETHLEHEM (41575)** 

Route/Road NH 142 Category RED LIST BRIDGES

Scope ADDRESS RED LIST BRIDGE (099/152) CARRYING

Total

Strategy TIER 3

NH 142 OVER AMMONOOSUC RIVER IN TOWN OF **BETHLEHEM** 

**Total** 

Phase	Year	Funding	Program
Preliminary Engineering	2023	113,080	Bridg-T3-4-Rehab-Rcn
Preliminary Engineering	2025	298,753	Bridg-T3-4-Rehab-Rcn
Preliminary Engineering	2026	122,847	Bridg-T3-4-Rehab-Rcn
Construction	2026	3,378,297	Bridg-T3-4-Rehab-Rcn

\$3,912,977 **Previous Funding** \$275,000 **Current TYP Funding** \$3,912,977 **Future Funding Required** \$0 **Total Project Cost** \$4,187,977



12/27/2021

#### **BETHLEHEM-LITTLETON (42437)**

Route/Road I-93

Category PRESERVATION & MAINTENANCE

Scope REHABILITATION (4R) ON I-93 FROM MM 120.5 TO MM 125.0 INCLUDING RAMPS AT EXITS 40, 41, & 42.

Total

Strategy TIER 1

Phase	Year	Funding	Program	
Preliminary Engineering	2028	205,791	Pave-T1-Rehab	
Preliminary Engineering	2029	317,332	Pave-T1-Rehab	
Right of Way	2029	70,518	Pave-T1-Rehab	
Construction	2030	10,668,881	Pave-T1-Rehab	
Construction	2031	10,967,610	Pave-T1-Rehab	

\$22,230,132

Previous Funding \$0
Current TYP Funding \$22,230,132
Future Funding Required \$0
Total Project Cost \$22,230,132

**Comments** None

#### **BOSCAWEN (41578)**

Route/Road KING ST

Category INDIVIDUAL PROJECTS

Scope MULTIMODAL AND SAFETY IMPROVEMENTS TO KING STREET

Strategy TIER 2

Phase	Year	Funding	Program
Preliminary Engineering	2024	200,187	None-Highway
Right of Way	2024	26,691	None-Highway
Construction	2027	4,474,777	None-Highway

 Total
 \$4,701,654
 Previous Funding
 \$298,753

 Current TYP Funding
 \$4,701,654

 Future Funding Required
 \$0

 Total Project Cost
 \$5,000,407

**Comments** Central New Hampshire Regional Planning Commission priority project for the 2019-2028 Ten Year Plan



12/27/2021

#### **BOSTON - MANCHESTER (680930)**

Route/Road BOSTON EXPRESS

Category TRANSIT

Scope BOSTON EXPRESS - OPERATING EXPENSES FOR FE EVERETT TURNPIKE COMMUTER SERVICE.

Strategy TIER 1

ANNUAL PROJECT.

Phase	Year	Funding	Program
Other	2023	51,400	FTA5307_NHDOT
Other	2024	52,839	FTA5307_NHDOT
Other	2025	54,319	FTA5307_NHDOT
Other	2026	55,840	FTA5307_NHDOT
Other	2027	57,403	FTA5307_NHDOT
Other	2028	59,010	FTA5307_NHDOT

\$330,811

Previous Funding \$2,847,605
Current TYP Funding \$330,811
Future Funding Required \$0
Total Project Cost \$3,178,416

**Comments** None

#### **BOSTON-MANCHESTER (68093P)**

Route/Road BOSTON EXPRESS

Category TRANSIT

Scope BOSTON EXPRESS - OPERATING EXPENSES FOR 193 COMMUTER SERVICE. ANNUAL PROJECT.

Total

Strategy TIER 1

Phase	Year	Funding	Program	
Other	2023	668,200	FTA5307_NHDOT	
Other	2024	686,910	FTA5307_NHDOT	
Other	2025	706,143	FTA5307_NHDOT	
Other	2026	725,915	FTA5307_NHDOT	
Other	2027	746,241	FTA5307_NHDOT	
Other	2028	767,135	FTA5307_NHDOT	
Other	2029	788,615	FTA5307_NHDOT	
Other	2030	810,696	FTA5307_NHDOT	
	Total	\$5,899,856	Previous Funding	\$4,000,000

Previous Funding \$4,000,000
Current TYP Funding \$5,899,856
Future Funding Required \$0
Total Project Cost \$9,899,856



12/27/2021

**BOW - CONCORD (13742)** 

Route/Road I-93 Category INDIVIDUAL PROJECTS

Scope I-93 WIDENING FROM I-89 TO BETWEEN EXIT 15 AND 16

Strategy TIER 1

Phase	Year	Funding	Program
Preliminary Engineering	2023	232,492	None-Highway
Preliminary Engineering	2023	1,489,178	TPK *
Preliminary Engineering	2024	1,965,794	None-Highway
Preliminary Engineering	2025	1,480,308	None-Highway
Preliminary Engineering	2025	2,000,000	TPK *
Preliminary Engineering	2026	1,976,390	None-Highway
Preliminary Engineering	2026	2,103,919	TPK *
Preliminary Engineering	2030	5,006,786	None-Highway
Preliminary Engineering	2031	6,306,859	None-Highway
Right of Way	2023	610,822	TPK *
Right of Way	2025	294,833	None-Highway
Right of Way	2026	396,082	TPK *
Right of Way	2026	1,477,557	None-Highway
Construction	2026	24,969,093	None-Highway
Construction	2027	6,946,205	None-Highway
Construction	2028	1,134,473	Bridg-T1-2-Rehab-Rcn
Construction	2028	4,099,999	TPK *
Construction	2028	17,191,363	None-Highway
Construction	2029	11,400,000	None-Highway
Construction	2029	22,600,000	TPK *
Construction	2030	29,618	Bridg-T3-4-Main-Pres
Construction	2030	10,480,183	None-Highway
Construction	2030	26,000,000	TPK *
Construction	2031	90,616	Bridg-T1-2-Main-Pres
Construction	2031	3,548,080	Bridg-T3-4-Rehab-Rcn
Construction	2031	11,240,279	None-Highway
Construction	2031	29,100,001	TPK *
Construction	2032	935,854	Bridg-T1-2-Rehab-Rcn
Construction	2032	22,099,999	TPK *
Construction	2032	39,603,387	None-Highway



12/27/2021

**Total** 

\$256,810,171

**Previous Funding** 

\$9,992,320

**Current TYP Funding** 

\$256,810,171

**Future Funding Required** 

\$125,501,475

**Total Project Cost** 

\$392,303,966

**Comments** None

**BOW (24223)** 

Route/Road PAGE RD OVER BELA BROOK

Category BRIDGES

Scope BRIDGE REPLACEMENT-PAGE RD OVER BELA

Strategy TIER 5

BROOK-BR. #065/140

**Phase** Year **Funding Program** Construction 2024 861,464 SAB \*

> **Total** \$861,464

**Previous Funding** 

\$99,400

**Current TYP Funding** 

\$861,464

\$0

**Future Funding Required Total Project Cost** 

\$960,864

**Comments** None

**BOW (24224)** 

Route/Road RIVER RD OVER BOW BOG BROOK

Category BRIDGES

Scope BRIDGE REPLACEMENT-RIVER RD OVER BOW BOG

BROOK-BR. #184/127

Strategy TIER 5

Phase	Year	Funding	Program
Preliminary Engineering	2025	138,311	SAB *
Construction	2025	660,306	SAB *
Construction	2026	697,801	SAB *

**Total** \$1,496,418 **Previous Funding** 

\$0

**Current TYP Funding Future Funding Required**  \$1,496,418 \$0

**Total Project Cost** 

\$1,496,418



12/27/2021

**BOW (24225)** 

Route/Road BIRCHDALE RD OVER WHITE BROOK

Category BRIDGES

Scope BRIDGE REPLACEMENT-BIRCHDALE RD OVER

WHITE BROOK-BR. #092/136

Strategy TIER 5

Phase	Year	Funding	Program	
Construction	2023	698,001	SAB *	
	Total	\$698,001	Previous Funding	\$112,950
			Current TYP Funding	\$698,001
			Future Funding Required	\$0
			Total Project Cost	\$810,951

Comments None

**BRISTOL (40636)** 

Route/Road NH 104 Category INDIVIDUAL PROJECTS

Scope ROADWAY WIDENING AND SHOULDERS FOR

BIKE/PED TRAVEL FROM SCHOOL ST TO WEST OF

Total

DANFORTH BROOK RD

Strategy TIER 5

Phase	Year	Funding	Program
Preliminary Engineering	2023	113,080	None-Highway
Right of Way	2023	126,401	None-Highway
Construction	2026	2,394,291	None-Highway

\$2,633,772

Previous Funding \$192,500
Current TYP Funding \$2,633,772
Future Funding Required \$0
Total Project Cost \$2,826,272



12/27/2021

**BRISTOL (41579)** 

Route/Road ROUTE 3A (LAKE STREET)

Category INDIVIDUAL PROJECTS

Scope BIKE PED IMPROVEMENTS TO LAKE ST.

Strategy TIER 3

Phase	Year	Funding	Program
Preliminary Engineering	2023	116,472	None-Highway
Right of Way	2023	11,308	None-Highway
Construction	2026	2,232,133	None-Highway

\$2,359,913 Previous Funding \$110,000

Current TYP Funding \$2,359,913

Future Funding Required \$0

Total Project Cost \$2,469,913

Comments Lakes Region Planning Commission priority project for the 2019-2028 Ten Year Plan

Total

**BRISTOL (43429)** 

Route/Road NH 3A Category BRIDGES

Scope ADDRESS TWO BRIDGES CARRYING NH3A OVER NEWFOUND RIVER (BR. NOS. 100/082 AND 109/061)

**Total** 

Strategy TIER 3

Phase	Year	Funding	Program
Preliminary Engineering	2023	165,000	Bridg-T3-4-Rehab-Rcn
Preliminary Engineering	2024	282,700	Bridg-T3-4-Rehab-Rcn
Preliminary Engineering	2025	174,369	Bridg-T3-4-Rehab-Rcn
Preliminary Engineering	2026	179,252	Bridg-T3-4-Rehab-Rcn
Preliminary Engineering	2027	184,271	Bridg-T3-4-Rehab-Rcn
Preliminary Engineering	2028	157,859	Bridg-T3-4-Rehab-Rcn
Preliminary Engineering	2029	97,367	Bridg-T3-4-Rehab-Rcn
Right of Way	2027	18,427	Bridg-T3-4-Rehab-Rcn
Construction	2029	6,620,969	Bridg-T3-4-Rehab-Rcn

\$7,880,214

Previous Funding \$0
Current TYP Funding \$7,880,214
Future Funding Required \$0
Total Project Cost \$7,880,214



12/27/2021

**BROOKLINE (40662)** 

Route/Road NH 13 Category INDIVIDUAL PROJECTS

Scope CONSTRUCT SOUTHBOUND LEFT TURN LANE

ONTO OLD MILFORD RD

Strategy TIER 2

Phase	Year	Funding	Program	
Right of Way	2023	58,123	None-Highway	
Construction	2026	705,181	None-Highway	
	Total	\$763,304	Previous Funding	\$110,000

Previous Funding \$110,000
Current TYP Funding \$763,304
Future Funding Required \$0

Total Project Cost \$873,304

Comments None

**BROOKLINE (41408)** 

Route/Road BOND STREET OVER NISSITISSIT RIVER

Category BRIDGES

Scope BRIDGE REHABILITATION-BOND STREET OVER

NISSITISSIT RIVER-BR. #088/074

Strategy TIER 5

Phase	Year	Funding	Program
Preliminary Engineering	2023	191,379	SAB *
Right of Way	2024	1,028	SAB *
Construction	2025	939,410	SAB *

Total \$1,131,817

Previous Funding \$0
Current TYP Funding \$1,131,817
Future Funding Required \$0

Total Project Cost \$1,131,817



12/27/2021

**BROOKLINE (42592)** 

Route/Road NH13/MAIN ST

Category INDIVIDUAL PROJECTS

Scope PROJECT WILL ADDRESS INTERSECTION SAFETY CONCERNS

Strategy TIER 3

Phase	Year	Funding	Program
Preliminary Engineering	2027	100,093	None-Other
Right of Way	2028	34,299	None-Other
Construction	2029	564,145	None-Other

\$698,537

Previous Funding \$0
Current TYP Funding \$698,537
Future Funding Required \$0
Total Project Cost \$698,537

Comments Nashua Regional Planning Commission priority project for the 2021-2030 Ten Year Plan

**Total** 

**BROOKLINE (43539)** 

Route/Road NH 13 Category INDIVIDUAL PROJECTS

Scope INTERSECTION IMPROVEMENTS TO NH 13/RUONALA RD. INTERSECTION Strategy TIER 2

Phase	Year	Funding	Program
Preliminary Engineering	2027	150,000	None-Highway
Right of Way	2030	25,000	None-Highway
Construction	2032	352,000	None-Highway

 Total
 \$526,999
 Previous Funding
 \$0

 Current TYP Funding
 \$526,999

 Future Funding Required
 \$0

 Total Project Cost
 \$526,999

Comments Nashua Regional Planning Commission priority project for the 2023-2032 Ten Year Plan



12/27/2021

**CAMPTON (41472)** 

Route/Road NH 49 Category RED LIST BRIDGES

Scope ADDRESS BRIDGE CARRYING NH 49 OVER

PEMIGEWASSET RIVER IN THE TOWN OF

CAMPTON (124/129)

Strategy TIER 3

Phase	Year	Funding	Program
Preliminary Engineering	2023	226,160	Bridg-T3-4-Rehab-Rcn
Preliminary Engineering	2024	116,246	Bridg-T3-4-Rehab-Rcn
Preliminary Engineering	2025	239,002	Bridg-T3-4-Rehab-Rcn
Preliminary Engineering	2026	245,694	Bridg-T3-4-Rehab-Rcn
Right of Way	2026	61,424	Bridg-T3-4-Rehab-Rcn
Construction	2027	5,051,475	Bridg-T3-4-Rehab-Rcn
Construction	2028	1,298,229	Bridg-T3-4-Rehab-Rcn

\$7,238,231

Previous Funding \$0
Current TYP Funding \$7,238,231
Future Funding Required \$0
Total Project Cost \$7,238,231

Comments None

**CANAAN (26704)** 

Route/Road CLARK POND ROAD OVER CLARK POND BROOK

Total

**Total** 

Category BRIDGES

Scope BRIDGE REPLACEMENT-CLARK POND RD OVER CLARK POND BROOK-BR. #101/152

Strategy TIER 5

Phase	Year	Funding	Program
Preliminary Engineering	2023	80,392	SAB *
Right of Way	2023	5,432	SAB *
Construction	2023	199,350	SAB *
Construction	2024	287,574	SAB *

\$572,747

Previous Funding \$0
Current TYP Funding \$572,747
Future Funding Required \$0
Total Project Cost \$572,747



12/27/2021

**CANAAN (41399)** 

Route/Road POTATO ROAD OVER INDIAN RIVER

Category BRIDGES

Scope BRIDGE REHABILITATION-POTATO ROAD OVER

Strategy TIER 5

INDIAN RIVER-BR. #147/055

Phase	Year	Funding	Program
Preliminary Engineering	2023	144,094	SAB *
Right of Way	2023	5,000	SAB *
Construction	2023	490,237	SAB *
Construction	2025	602,617	SAB *

\$1,241,948

Previous Funding \$0
Current TYP Funding \$1,241,948
Future Funding Required \$0
Total Project Cost \$1,241,948

**Comments** None

**CANAAN (41406)** 

Route/Road GRIST MILL HILL ROAD OVER INDIAN RIVER

Category BRIDGES

Scope BRIDGE REHABILITATION-GRIST MILL HILL ROAD

Total

**Total** 

Strategy TIER 5

OVER INDIAN RIVER-BR. #172/070

Phase	Year	Funding	Program
Preliminary Engineering	2023	130,000	SAB *
Right of Way	2024	5,140	SAB *
Construction	2024	918,517	SAB *

\$1,053,657 Previous Funding \$0

Current TYP Funding \$1,053,657

Future Funding Required \$0

Total Project Cost \$1,053,657



12/27/2021

**CANDIA (41592)** 

Route/Road NH43/NH27/RAYMOND RD

Category INDIVIDUAL PROJECTS

Scope SAFETY & OPERATIONAL IMPROVEMENTS ON NH

Strategy TIER 3

27; NH 43 & RAYMOND ROAD

Phase	Year	Funding	Program
Preliminary Engineering	2025	189,431	None-Highway
Right of Way	2025	126,286	None-Highway
Construction	2028	5,378,036	None-Highway

\$5,693,754 Previous Funding \$174,369

Current TYP Funding \$5,693,754

Future Funding Required \$0

Total Project Cost \$5,868,122

Comments Southern New Hampshire Planning Commission priority project for the 2019-2028 Ten Year Plan

Total

**CENTRAL TURNPIKE RESURFACING (42263)** 

Route/Road I-93, FE EVERETT TURNPIKE

Category INTERSTATE MAINTENANCE

Scope CENTRAL TURNPIKE RESURFACING

Strategy TIER 1

Phase	Year	Funding	Program	
Construction	2023	3,906,400	TRR *	
	Total	\$3,906,400	Previous Funding	\$290,000
			Current TYP Funding	\$3,906,400
			Future Funding Required	\$0
			Total Project Cost	\$4,196,400



12/27/2021

#### **CHARLESTOWN, NH - SPRINGFIELD, VT (41478)**

Route/Road NH 11 Category BRIDGES

Scope ADDRESS BRIDGE CARRYING NH 11 OVER CONN

RIVER BETWEEN CHARLESTOWN, NH AND

Total

SPRINGFIELD, VT (135/052)

Strategy TIER 2

Phase	Year	Funding	Program
Preliminary Engineering	2023	113,080	Bridg-T3-4-Main-Pres
Construction	2024	1,162,462	Bridg-T3-4-Main-Pres

\$1,275,542 **Previous Funding** \$110,000 **Current TYP Funding** \$1,275,542 **Future Funding Required** \$0 **Total Project Cost** \$1,385,542

Strategy TIER 2

Comments None

#### **CHARLESTOWN (40667)**

Route/Road NH 12 Category INDIVIDUAL PROJECTS

Scope RECONSTRUCT OR REHABILITATE FROM NH 12A IN SOUTHERN CHARLESTOWN TO ALMAR STREET

Total

(APPROX 2.4 MILES)

Phase	Year	Funding	Program
Preliminary Engineering	2023	386,432	None-Highway
Right of Way	2023	390,585	None-Highway
Construction	2026	4,533,724	None-Highway
Construction	2027	2,594,141	None-Highway
Construction	2028	5,842,031	None-Highway

\$13,746,913 **Previous Funding** \$330,000 **Current TYP Funding** \$13,746,913 **Future Funding Required** \$0 **Total Project Cost** \$14,076,913

Comments Upper Valley Lake Sunapee Regional Planning Commission Priority project for the 2017-2026 Ten Year Plan



12/27/2021

**CHESTER (41848)** 

Route/Road NH 102 Category MANDATED FEDERAL

Scope NH 102 / NH 121 INTERSECTION SAFETY

**IMPROVEMENTS** 

Strategy TIER 3

Phase	Year	Funding	Program	
Construction	2023	1,130,800	HSIP *	
	Total	\$1,130,800	Previous Funding	\$440,000
			Current TYP Funding	\$1,130,800
			Future Funding Required	\$0
			Total Project Cost	\$1,570,800

**Comments** None

#### CHICHESTER (40631)

Route/Road NH 28 AND MAIN STREET

Category INDIVIDUAL PROJECTS

Scope INTERSECTION IMPROVEMENTS

Strategy TIER 2

Phase	Year	Funding	Program	
Construction	2025	1,320,966	None-Highway	
	Total	\$1,320,966	Previous Funding	\$350,350
			Current TYP Funding	\$1,320,966
			Future Funding Required	\$0
			Total Project Cost	\$1,671,316

Comments Central New Hampshire Regional Planning Commission priority project for the 2017-2026 Ten Year Plan

#### CHIP SEAL 2023 (43287)

Route/Road VARIOUS

Category PRESERVATION & MAINTENANCE

Scope CHIP SEALING VARIOUS TIER 3, AND 4 ROADWAYS.

Strategy TIER 3

Phase	Year	Funding	Program
Preliminary Engineering	2023	26	Pave-T3-4-Resurf
Construction	2023	308,400	Pave-T3-4-Resurf
Construction	2024	739,749	Pave-T3-4-Resurf

Total \$1,048,175 Previous Funding \$0

Current TYP Funding \$1,048,175

Future Funding Required \$0

Total Project Cost \$1,048,175



12/27/2021

**CLAREMONT, NH - WEATHERSFIELD, VT (41467)** 

Route/Road NH 12 & NH 103

Category BRIDGES

Scope BRIDGE PRESERVAT, BRIDGE CARRYING NH 12 & 103 OVER CT RIVER BETWEEN CLAREMONT NH &

**Total** 

Strategy TIER 2

WEATHERSFIELD VT

Phase	Year	Funding	Program
Preliminary Engineering	2023	14,123	NON-PAR (Vermont)
Preliminary Engineering	2023	103,966	Bridg-T1-2-Main-Pres
Construction	2024	362,958	NON-PAR (Vermont)
Construction	2024	2,671,926	Bridg-T1-2-Main-Pres

\$3,152,972

Previous Funding \$114,872
Current TYP Funding \$3,152,972
Future Funding Required \$0
Total Project Cost \$3,267,845

Comments None

**CLAREMONT (27691)** 

Route/Road NH 12A Category RED LIST BRIDGES

Scope NH 12A, BRIDGE REHABILITATION CARRYING NH 12A OVER SUGAR RIVER, BR NO 072/127 Strategy TIER 3

Phase	Year	Funding	Program	
Construction	2023	3,392,400	Bridg-T3-4-Rehab-Rcn	
	Total	\$3,392,400	Previous Funding	\$3,500,000
			Current TYP Funding	\$3,392,400
			Future Funding Required	\$0
			Total Project Cost	\$6,892,400



12/27/2021

**CLAREMONT (40577)** 

Route/Road CLAREMONT MUNICIPAL AIRPORT

Category AIRPORT

Strategy ALL TIERS

Scope PRESERVATION, MODERNIZATION, AND/OR

EXPANSION OF AIRPORT FACILITIES; PLANNING

STUDIES.

Phase	Year	Funding	Program	
Other	2023	399,778	Airport Improvement	
Other	2024	587,103	Airport Improvement	
Other	2025	347,640	Airport Improvement	
Other	2026	186,132	Airport Improvement	
Other	2027	765,375	Airport Improvement	
Other	2028	352,489	Airport Improvement	
Other	2029	363,976	Airport Improvement	
Other	2030	399,112	Airport Improvement	
Other	2031	213,692	Airport Improvement	
Other	2032	219,675	Airport Improvement	
	Total	\$3,834,973	Previous Funding	 \$0

**Previous Funding** \$0 **Current TYP Funding** \$3,834,973 **Future Funding Required** \$0 **Total Project Cost** \$3,834,973

Comments None

**CLAREMONT (41748)** 

Route/Road WASHINGTON STREET

Category MANDATED FEDERAL

Scope TO LINK TEN TRAFFIC SIGNALS ON A TWO MILE STRETCH OF WASHINGTON STREET.

Strategy TIER 5

**Total Project Cost** 

Phase	Year	Funding	Program	
Construction	2025	703,753	CMAQ *	
	Total	\$703,753	Previous Funding	\$94,800
			Current TYP Funding	\$703,753
			<b>Future Funding Required</b>	\$0

**Comments** None

\$798,553



12/27/2021

**CLAREMONT (43530)** 

Route/Road NH 103 Category INDIVIDUAL PROJECTS

Scope ROADWAY RECONSTRUCTION (PHASE 1) OF NH 103 FROM CITIZEN TO WEST ST. INTERSECTIONS. Strategy TIER 5

Phase	Year	Funding	Program
Preliminary Engineering	2027	454,633	None-Highway
Right of Way	2030	12,472	None-Highway
Construction	2032	3,616,723	None-Highway

\$4,083,828

**Previous Funding** \$0 **Current TYP Funding** \$4,083,828 **Future Funding Required Total Project Cost** \$4,083,828

Comments Upper Valley Lake Sunapee Regional Planning Commission priority project for the 2023-2032 Ten Year Plan

Total

**CLAREMONT (43726)** 

Route/Road BROAD STREET / MANADNOCK PARK

Category MANDATED FEDERAL

Scope CONST. 1.400 LF OF SW ALONG BROAD ST. CONST.

Strategy TIER 5

Phase			Year	Funding	ı
		RAIL TR			
		1,950 LF OF PED	. PATH AT MANADNO	CK PARK. &	
	•				

Phase	Year	Funding	Program	
Preliminary Engineering	2023	40,168	TA *	
Preliminary Engineering	2025	42,449	TA *	
Construction	2028	412,243	TA *	
Construction	2030	435,653	TA *	
	Total	\$930,514	Previous Funding	\$52,099

**Previous Funding** \$52,099 **Current TYP Funding** \$930,514 **Future Funding Required** \$0 **Total Project Cost** \$982,613



12/27/2021

#### **CLAREMONT-NEWPORT/CHESTERFIELD-KEENE (43057)**

Route/Road NH 11 / NH 9

Category PRESERVATION & MAINTENANCE

Scope PAVEMENT PRESERVATION

Strategy TIER 2

Phase	Year	Funding	Program		
Construction	2023	7,444,294	Pave-T2-Resurf		
	Total	\$7,444,294	Previous Funding	\$249,872	
				Current TYP Funding	\$7,444,294
			Future Funding Required	\$0	
			Total Project Cost	\$7,694,167	

Comments None

#### **COLEBROOK (40640)**

Route/Road US 3 / MAIN STREET

Category MANDATED FEDERAL

Strategy TIER 2

 $\textbf{Scope} \quad \text{RECONST. APPROX. 2700' OF US 3/MAIN ST \&}$ 

SIDEWALKS FROM SOUTH MAIN ST. TRAFFIC

Total

ISLAND TO BEAVER BRK

Phase	Year	Funding	Program
Construction	2023	1,645,262	None-Highway
Construction	2024	372,516	TA *
Construction	2025	382,947	TA *

\$2,400,725

Previous Funding \$325,921
Current TYP Funding \$2,400,725
Future Funding Required \$0

Total Project Cost \$2,726,646



12/27/2021

**COLEBROOK (40651)** 

Route/Road HARVEY SWELL ROAD OVER EAST BRANCH

Category BRIDGES

Scope BRIDGE REHABILITATION-HARVEY SWELL ROAD

Strategy TIER 5

OVER EAST BRANCH-BR. #190/109

Phase	Year	Funding	Program
Preliminary Engineering	2023	102,800	SAB *
Right of Way	2023	5,140	SAB *
Construction	2023	151,766	SAB *
Construction	2024	198,287	SAB *

\$457,992

Previous Funding \$0
Current TYP Funding \$457,992
Future Funding Required \$0
Total Project Cost \$457,992

**Comments** None

**COLEBROOK (40652)** 

Route/Road BEAR ROCK ROAD OVER WEST BRANCH (MOHAWK

Total

Category BRIDGES

RIVER)

Scope BRIDGE REPLACEMENT-BEAR ROCK ROAD OVER

WEST BRANCH (MOHAWK RIVER) BR. #167/120

Strategy TIER 5

Phase	Year	Funding	Program	
Construction	2023	226,546	SAB *	
	Total	\$226,546	Previous Funding	\$291,400
			Current TYP Funding	\$226,546
			<b>Future Funding Required</b>	\$0
			Total Project Cost	\$517,946



12/27/2021

**COLEBROOK (40655)** 

Route/Road PLEASANT STREET OVER MOHAWK RIVER

Category BRIDGES

Scope BRIDGE REHABILITATION-PLEASANT STREET

OVER MOHAWK RIVER-BR. #050/099

Strategy TIER 5

Phase	Year	Funding	Program	
Preliminary Engineering	2023	92,520	SAB *	
Right of Way	2023	5,140	SAB *	
Construction	2023	222,706	SAB *	
Construction	2024	271,213	SAB *	
	Total	\$591,579	Previous Funding	\$0

**Current TYP Funding** \$591,579 **Future Funding Required** \$0

**Total Project Cost** \$591,579

**Comments** None

**COLUMBIA (43441)** 

Route/Road US ROUTE 3

Category INDIVIDUAL PROJECTS

Strategy TIER 2

Scope REPLACEMENT OF AN EXISTING CONCRETE BOX

CULVERT LOCATED 1000' NORTH OF JORDAN HILL

RD.

Phase	Year	Funding	Program
Right of Way	2023	18,093	CRDR *
Construction	2024	738,164	CRDR *

**Total** \$756,256 **Previous Funding** \$151,800 **Current TYP Funding** \$756,256

> **Future Funding Required** \$0 **Total Project Cost** \$908,056



12/27/2021

**CONCORD (29601)** 

Route/Road NH 13 Category INDIVIDUAL PROJECTS

Scope INTERSECTION IMPROVEMENTS AT 189 EXIT 2 NB

AND SB RAMPS.

Strategy TIER 1

Strategy ALL TIERS

Phase	Year	Funding	Program	
Construction	2023	2,475,764	None-Highway	
	Total	\$2,475,764	Previous Funding	\$648,395
			Current TYP Funding	\$2,475,764
			Future Funding Required	\$0
			Total Project Cost	\$3,124,159

Comments None

**CONCORD (40565)** 

Route/Road CONCORD MUNICIPAL AIRPORT Category AIRPORT

Scope PRESERVATION, MODERNIZATION, AND/OR

EXPANSION OF AIRPORT FACILITIES; PLANNING

Total

STUDIES.

Phase	Year	Funding	Program	
Other	2024	70,453	Airport Improvement	
Other	2025	362,124	Airport Improvement	
Other	2026	3,350,377	Airport Improvement	
Other	2027	1,071,525	Airport Improvement	
Other	2028	1,173,651	Airport Improvement	
Other	2029	1,348,060	Airport Improvement	
Other	2030	8,619,713	Airport Improvement	
Other	2031	1,175,302	Airport Improvement	
Other	2032	16,664,826	Airport Improvement	

\$33,836,032

**Previous Funding** \$0 **Current TYP Funding** \$33,836,032 **Future Funding Required** \$0 **Total Project Cost** \$33,836,032



12/27/2021

**CONCORD (41212)** 

Route/Road NH ROUTE 9 (LOUDON RD) OVER MERRIMACK

**RIVER** 

Scope BRIDGE REHABILITATION-NH ROUTE 9 (LOUDON

RD) OVER MERRIMACK RIVER BR. #163/111

(SAB+MOBRR) RED LIST

Category BRIDGES

Strategy TIER 5

Year	Funding	Program	
2023	453,000	MOBRR *	
2023	100,000	MOBRR *	
2023	5,705,046	MOBRR *	
2024	10,201,317	MOBRR *	
2025	5,818,641	MOBRR *	
	2023 2023 2023 2024	2023 453,000 2023 100,000 2023 5,705,046 2024 10,201,317	2023

 Total
 \$22,278,004
 Previous Funding
 \$1,157,000

 Current TYP Funding
 \$22,278,004

 Future Funding Required
 \$0

 Total Project Cost
 \$23,435,004

**Comments** None

**CONCORD (41411)** 

Route/Road NH ARFF TRAINING FACILITY

Category AIRPORT

Strategy ALL TIERS

 $\textbf{Scope} \quad \mathsf{PRESERVATION}, \, \mathsf{MODERNIZATION}, \, \mathsf{AND}/\mathsf{OR}$ 

EXPANSION OF ARFF TRAINING FACILITIES;

**Total** 

PLANNING STUDIES.

Phase	Year	Funding	Program
Other	2023	1,484,888	Airport Improvement
Other	2024	352,261	Airport Improvement
Other	2028	131,134	Airport Improvement
——————————————————————————————————————		131,134	All port improvement

\$1,968,284

Previous Funding \$0
Current TYP Funding \$1,968,284
Future Funding Required \$0
Total Project Cost \$1,968,284



12/27/2021

**CONCORD (41468)** 

Route/Road I-93 NB & SB Category BRIDGES

Scope ADDRESS PRIORITY BRIDGES CARRYING I-93 NB & SB OVER MERRIMACK RIVER (136/117 & 136/116) IN

GES CARRYING I-93 NB & Strategy TIER 1

CONCORD

Phase	Year	Funding	Program
Preliminary Engineering	2024	193,788	Bridg-HIB-Rehab-Rcn
Preliminary Engineering	2024	193,788	Bridg-T1-2-Rehab-Rcn
Preliminary Engineering	2025	199,215	Bridg-HIB-Rehab-Rcn
Preliminary Engineering	2025	199,215	Bridg-T1-2-Rehab-Rcn
Preliminary Engineering	2026	955,698	Bridg-HIB-Rehab-Rcn
Preliminary Engineering	2026	955,698	Bridg-T1-2-Rehab-Rcn
Preliminary Engineering	2027	701,755	Bridg-HIB-Rehab-Rcn
Preliminary Engineering	2027	701,755	Bridg-T1-2-Rehab-Rcn
Construction	2027	16,500,000	None-Bridge
Construction	2028	16,500,000	None-Bridge

\$37,100,912 Previous Funding \$0

Current TYP Funding \$37,100,912

Future Funding Required \$0

Total Project Cost \$37,100,912

Comments None

**CONCORD (42574)** 

Route/Road US ROUTE 202 & NH ROUTE 9

Category RED LIST BRIDGES

Strategy TIER 2

Scope ADDRESS RED LIST BRIDGE (147/028) CARRYING

US 202 & NH 9 OVER ASH BROOK IN THE CITY OF

**Total** 

Total

CONCORD

Phase	Year	Funding	Program
Preliminary Engineering	2023	239,002	Bridg-T1-2-Rehab-Rcn
Preliminary Engineering	2025	252,574	Bridg-T1-2-Rehab-Rcn
Right of Way	2025	63,143	Bridg-T1-2-Rehab-Rcn
Construction	2029	1,410,362	Bridg-T1-2-Rehab-Rcn

\$1,965,082 Previous Funding \$0

Current TYP Funding \$1,965,082

Future Funding Required \$0

Total Project Cost \$1,965,082



12/27/2021

\$5,816,759

**CONCORD (42614)** 

Route/Road US 3 Category INDIVIDUAL PROJECTS

Scope US3 WIDENING BETWEEN GARVINS FALLS ROAD

AND AIRPORT ROAD.

Strategy TIER 2

Phase	Year	Funding	Program	
Right of Way	2027	574,031	None-Other	
Construction	2029	585,990	NON-PAR (other)	
Construction	2029	4,606,738	None-Other	
	Total	\$5,766,759	Previous Funding	\$50,000
			Current TYP Funding	\$5,766,759
			Future Funding Required	\$0

Comments Central New Hampshire Regional Planning Commission Priority project for the 2021-2030 Ten Year Plan

**CONCORD (43428)** 

Route/Road I-89 NB & SB Category RED LIST BRIDGES

**Scope** ADDRESS 2 RED LIST BRS. (PIER REPAIRS)

CARRYING I-89 OVER TURKEY POND (BR. NOS.

165/029 & 166/029)

Strategy TIER 1

**Total Project Cost** 

Phase	Year	Funding	Program
Preliminary Engineering	2026	119,501	Bridg-T1-2-Rehab-Rcn
Preliminary Engineering	2027	122,847	Bridg-T1-2-Rehab-Rcn
Preliminary Engineering	2028	126,287	Bridg-T1-2-Rehab-Rcn
Preliminary Engineering	2029	129,823	Bridg-T1-2-Rehab-Rcn
Right of Way	2028	6,314	Bridg-T1-2-Rehab-Rcn
Construction	2029	2,726,281	Bridg-T1-2-Rehab-Rcn

\$0	Previous Funding	\$3,231,054	Total
\$3,231,054	Current TYP Funding	, , , , , ,	
\$0	Future Funding Required		
\$3,231,054	Total Project Cost		



12/27/2021

**CONCORD (43732)** 

Route/Road N/A - RAIL TRAIL

Category MANDATED FEDERAL

Scope CONST. 1.79 MILES OF 10' WIDE PAVED MULTI-USE

PATH BETWEEN SEWALLS FALLS RD. AND

**BOSCAWEN TOWN LINE** 

Strategy TIER 6

Phase	Year	Funding	Program	
Preliminary Engineering	2024	67,211	TA *	
Preliminary Engineering	2025	69,093	TA *	
Right of Way	2026	11,168	TA *	
Construction	2029	106,766	NON-PAR (other)	
Construction	2029	676,996	TA *	
Construction	2030	695,952	TA *	
	Total	\$1,627,187	Previous Funding	\$84,800

**Current TYP Funding** \$1,627,187 **Future Funding Required** \$0

**Total Project Cost** \$1,711,987

**Comments** None

**CONWAY (40638)** 

Route/Road NH16, NH 113 AND NH 153

Category INDIVIDUAL PROJECTS

Strategy TIER 2

Scope INTERSECTION IMPROVEMENTS TO NH 16

INCLUDING INTERSECTIONS OF NH 16/NH 153 AND

**Total** 

NH 16/NH 113

Program Phase **Funding** Year Construction 2023 None-Highway 2,670,487

\$2,670,487

**Previous Funding** \$625,750 **Current TYP Funding** \$2,670,487 **Future Funding Required** 

**Total Project Cost** \$3,296,237

Department of Transportation

# 2023 - 2032 Ten Year Plan

**Pending Approval** 

12/27/2021

**CONWAY (42522)** 

Route/Road US 302 / EAST CONWAY RD

Category MANDATED FEDERAL

Scope IMPLEMENT INTERSECTION SAFETY

**IMPROVEMENTS** 

Strategy TIER 2

Phase	Year	Funding	Program	
Construction	2023	2,261,600	HSIP *	
	Total	\$2,261,600	Previous Funding	\$440,000
			Current TYP Funding	\$2,261,600
			Future Funding Required	\$0
			Total Project Cost	\$2,701,600

**Comments** None

**DANBURY (40395)** 

Route/Road US 4 Category BRIDGES

Scope US 4 OVER SMITH RIVER BRIDGE REHABILITATION

OR REPLACEMENT

Strategy TIER 2

Phase	Year	Funding	Program	
Construction	2023	3,519,999	Bridg-T1-2-Rehab-Rcn	
	Total	\$3,519,999	Previous Funding	\$385,000
			Current TYP Funding	\$3,519,999
			Future Funding Required	\$0
			Total Project Cost	\$3,904,999



12/27/2021

\$0

**DERRY (43736)** 

Route/Road N/A RAIL TRAIL Category MANDATED FEDERAL

Scope CONST. 1,900 LF OF RAIL TRAIL IMP. FROM THE

EXISTING DERRY RAIL TRAIL TO THE

LONDONDERRY TOWN LINE

Strategy TIER 6

Phase	Year	Funding	Program	
Preliminary Engineering	2024	48,612	TA *	
Preliminary Engineering	2025	37,480	TA *	
Preliminary Engineering	2026	38,529	TA *	
Construction	2027	407,562	TA *	
Construction	2028	418,974	TA *	

\$951,158

**Current TYP Funding** \$951.158 **Future Funding Required** \$0

**Previous Funding** 

\$951,158 **Total Project Cost** 

Comments None

#### **DERRY-LONDONDERRY (13065A)**

Route/Road I-93 Category INDIVIDUAL PROJECTS

Scope I-93 EXIT 4A, FINAL DESIGN AND CONSTRUCTION

OF A NEW INTERCHANGE AND CONNECTING

**Total** 

ROADWAY

Strategy TIER 1

NOADN	<i>i</i>			
Phase	Year	Funding	Program	
Construction	2023	18,269,450	Other Fed Aid	
Construction	2024	20,693,236	Other Fed Aid	
Construction	2025	26,124,658	Other Fed Aid	
	Total	\$65,087,345	Previous Funding	\$20,167,900
			Current TYP Funding	\$65,087,345

45 **Future Funding Required** \$0 **Total Project Cost** \$85,255,244

Comments Prior PE & ROW are under original project 13065 - not included in the Total Project Cost



12/27/2021

#### **DISTRICT 1 N (16161K)**

Route/Road VARIOUS

Category PRESERVATION & MAINTENANCE

Scope RESURFACING OF ROADWAYS IN DISTRICT 1

Strategy TIER 2

Phase	Year	Funding	Program	
Construction	2023	85,700	Pave-T3-4-Rehab	
Construction	2023	528,686	Pave-T2-Resurf	
Construction	2023	1,143,724	Pave-T3-4-Resurf	
	Total	\$1,758,110	Previous Funding	\$768,676
			Current TYP Funding	\$1,758,110
			<b>Future Funding Required</b>	\$0
			Total Project Cost	\$2,526,786

**Comments** None

### **DISTRICT 1 S (43524)**

Route/Road VARIOUS

Category PRESERVATION & MAINTENANCE

Scope RESURFACING VARIOUS TIER 2, 3, AND 4 ROADWAYS IN SOUTHERN DISTRICT 1.

Strategy TIER 3

Phase	Year	Funding	Program	
Construction	2023	85,700	Pave-T3-4-Rehab	
Construction	2023	528,686	Pave-T2-Resurf	
Construction	2023	1,143,724	Pave-T3-4-Resurf	
	Total	\$1,758,110	Previous Funding	\$768,676

Previous Funding \$768,676
Current TYP Funding \$1,758,110
Future Funding Required \$0

Total Project Cost \$2,526,786



12/27/2021

#### **DISTRICT 1 (16161L)**

Route/Road VARIOUS

Category PRESERVATION & MAINTENANCE

**Scope** RESURFACING VARIOUS TIER 2, 3, AND 4 ROADWAYS IN DISTRICT 1.

Strategy TIER 3

Phase	Year	Funding	Program
Preliminary Engineering	2023	26	Pave-T3-4-Resurf
Construction	2023	73,458	Pave-T3-4-Rehab
Construction	2023	453,159	Pave-T2-Resurf
Construction	2023	926,868	Pave-T3-4-Resurf
Construction	2024	176,200	Pave-T3-4-Rehab
Construction	2024	1,086,977	Pave-T2-Resurf
Construction	2024	2,223,325	Pave-T3-4-Resurf
	ZUZ-T	2,220,020	1 dvc-10-4-10-5ull

\$4,940,012 Previous Funding \$0

Current TYP Funding \$4,940,012

Future Funding Required \$0

Total Project Cost \$4,940,012

Comments None

### **DISTRICT 2 E (43525)**

Route/Road VARIOUS

Category PRESERVATION & MAINTENANCE

Scope RESURFACING VARIOUS TIER 2, 3, AND 4 ROADWAYS IN DISTRICT 2, 3, AND 5.

Total

Strategy TIER 3

Phase	Year	Funding	Program	
Construction	2023	93,491	Pave-T3-4-Rehab	
Construction	2023	364,205	Pave-T2-Resurf	
Construction	2023	1,247,697	Pave-T3-4-Resurf	
	Total	\$1 705 39 <i>4</i>	Previous Funding	\$749 948

Previous Funding \$749,948
Current TYP Funding \$1,705,394
Future Funding Required \$0
Total Project Cost \$2,455,342



12/27/2021

**DISTRICT 2 W (16162K)** 

Route/Road VARIOUS

Category PRESERVATION & MAINTENANCE

Scope RESURFACING OF VARIOUS ROUTES

Strategy TIER 3

THROUGHOUT DISTRICT 2

Phase	Year	Funding	Program	
Construction	2023	93,491	Pave-T3-4-Rehab	
Construction	2023	364,205	Pave-T2-Resurf	
Construction	2023	1,247,697	Pave-T3-4-Resurf	
	Total	\$1,705,394	Previous Funding	\$749,948
			Current TYP Funding	\$1,705,394
			Future Funding Required	\$0
			Total Project Cost	\$2,455,342

**Comments** None

**DISTRICT 2 (16162L)** 

Route/Road VARIOUS Category PRESERVATION & MAINTENANCE

Scope RESURFACING VARIOUS TIER 2, 3, AND 4

Strategy TIER 3

**ROADWAYS IN DISTRICT 2.** 

Phase	Year	Funding	Program	
Preliminary Engineering	2023	26	Pave-T3-4-Resurf	
Construction	2023	80,136	Pave-T3-4-Rehab	
Construction	2023	312,176	Pave-T2-Resurf	
Construction	2023	1,011,129	Pave-T3-4-Resurf	
Construction	2024	192,218	Pave-T3-4-Rehab	
Construction	2024	748,807	Pave-T2-Resurf	
Construction	2024	2,425,444	Pave-T3-4-Resurf	
	Total	\$4,769,936	Previous Funding	\$0

**Previous Funding** \$0 **Current TYP Funding** \$4,769,936 **Future Funding Required** \$0 **Total Project Cost** \$4,769,936



12/27/2021

**DISTRICT 3 (16163K)** 

Route/Road VARIOUS

Category PRESERVATION & MAINTENANCE

Scope RESURFACING VARIOUS TIER 2, 3, AND 4 ROADS IN

Strategy TIER 3

DISTRICT 3.

Phase	Year	Funding	Program	
Construction	2023	217,088	Pave-T3-4-Rehab	
Construction	2023	824,292	Pave-T2-Resurf	
Construction	2023	2,897,145	Pave-T3-4-Resurf	
	Total	\$3,938,524	Previous Funding	\$1,732,469
			Current TYP Funding	\$3,938,524
			<b>Future Funding Required</b>	\$0
			Total Project Cost	\$5,670,993

**Comments** None

**DISTRICT 3 (16163L)** 

Route/Road VARIOUS Category PRESERVATION & MAINTENANCE

**Scope** RESURFACING VARIOUS TIER 2, 3, AND 4

Strategy TIER 3

ROADWAYS IN DISTRICT 3.

Phase	Year	Funding	Program	
Preliminary Engineering	2023	26	Pave-T3-4-Resurf	
Construction	2023	90,504	Pave-T3-4-Rehab	
Construction	2023	343,646	Pave-T2-Resurf	
Construction	2023	1,141,956	Pave-T3-4-Resurf	
Construction	2024	217,089	Pave-T3-4-Rehab	
Construction	2024	824,292	Pave-T2-Resurf	
Construction	2024	2,739,262	Pave-T3-4-Resurf	
	Total	\$5,356,774	Previous Funding	\$0

Current TYP Funding \$5,356,774
Future Funding Required \$0

Total Project Cost \$5,356,774



12/27/2021

**DISTRICT 4 (16164K)** 

Route/Road VARIOUS

Category PRESERVATION & MAINTENANCE

Scope RESURFACING VARIOUS TIER 2, 3, AND 4

Strategy TIER 3

ROADWAYS IN DISTRICT 4.

Phase	Year	Funding	Program	
Construction	2023	174,092	Pave-T3-4-Rehab	
Construction	2023	585,761	Pave-T2-Resurf	
Construction	2023	2,323,341	Pave-T3-4-Resurf	
	Total	\$3,083,194	Previous Funding	\$1,357,957
			Current TYP Funding	\$3,083,194
			Future Funding Required	\$0
			Total Project Cost	\$4,441,151

**Comments** None

### **DISTRICT 4 (16164L)**

Route/Road VARIOUS

Category PRESERVATION & MAINTENANCE

Scope RESURFACING VARIOUS TIER 2, 3, AND 4

Strategy TIER 3

ROADWAYS IN DISTRICT 4.

Phase	Year	Funding	Program	
Preliminary Engineering	2023	26	Pave-T3-4-Resurf	
Construction	2023	72,579	Pave-T3-4-Rehab	
Construction	2023	244,202	Pave-T2-Resurf	
Construction	2023	915,781	Pave-T3-4-Resurf	
Construction	2024	174,092	Pave-T3-4-Rehab	
Construction	2024	585,761	Pave-T2-Resurf	
Construction	2024	2,196,728	Pave-T3-4-Resurf	
	Total	\$4,189,170	Previous Funding	

**Previous Funding** \$0 **Current TYP Funding** \$4,189,170 **Future Funding Required** \$0 **Total Project Cost** \$4,189,170



12/27/2021

\$3,480,612

**DISTRICT 5 (16165K)** 

Route/Road VARIOUS

Category PRESERVATION & MAINTENANCE

Scope RESURFACING VARIOUS TIER 2, 3, AND 4

**ROADWAYS IN DISTRICT 5.** 

Strategy TIER 4

Phase	Year	Funding	Program	
Construction	2023	120,980	Pave-T3-4-Rehab	
Construction	2023	685,401	Pave-T2-Resurf	
Construction	2023	1,614,525	Pave-T3-4-Resurf	
	Total	\$2,420,905	Previous Funding	\$1,059,707
			Current TYP Funding	\$2,420,905
			Future Funding Required	\$0

**Comments** None

**DISTRICT 5 (16165L)** 

Route/Road VARIOUS

Category PRESERVATION & MAINTENANCE

Scope RESURFACING VARIOUS TIER 2, 3, AND 4

**ROADWAYS IN DISTRICT 5.** 

Strategy TIER 4

**Total Project Cost** 

Phase	Year	Funding	Program	
Preliminary Engineering	2023	26	Pave-T3-4-Resurf	
Construction	2023	50,436	Pave-T3-4-Rehab	
Construction	2023	285,742	Pave-T2-Resurf	
Construction	2023	636,391	Pave-T3-4-Resurf	
Construction	2024	120,980	Pave-T3-4-Rehab	
Construction	2024	685,399	Pave-T2-Resurf	
Construction	2024	1,526,540	Pave-T3-4-Resurf	
	Total	\$3,305,513	Previous Funding	\$0

**Previous Funding** \$0 **Current TYP Funding** \$3,305,513 **Future Funding Required** \$0 \$3,305,513 **Total Project Cost** 



12/27/2021

**DISTRICT 6 (16166K)** 

Route/Road VARIOUS

Category PRESERVATION & MAINTENANCE

Scope RESURFACING VARIOUS TIER 2, 3, AND 4

ROADWAYS IN DISTRICT 3.

Strategy TIER 3

Phase	Year	Funding	Program	
Construction	2023	136,577	Pave-T3-4-Rehab	
Construction	2023	507,255	Pave-T2-Resurf	
Construction	2023	1,822,671	Pave-T3-4-Resurf	
	Total	\$2,466,503	Previous Funding	\$1,085,217
			Current TYP Funding	\$2,466,503
			Future Funding Required	\$0
			Total Project Cost	\$3,551,721

**Comments** None

### **DISTRICT 6 (16166L)**

Route/Road VARIOUS

Category PRESERVATION & MAINTENANCE

Scope RESURFACING VARIOUS TIER 2, 3, AND 4

Total

**ROADWAYS IN DISTRICT 5.** 

Strategy TIER 3

Phase	Year	Funding	Program
Preliminary Engineering	2023	26	Pave-T3-4-Resurf
Construction	2023	56,938	Pave-T3-4-Rehab
Construction	2023	211,475	Pave-T2-Resurf
Construction	2023	718,434	Pave-T3-4-Resurf
Construction	2024	136,576	Pave-T3-4-Rehab
Construction	2024	507,257	Pave-T2-Resurf
Construction	2024	1,723,342	Pave-T3-4-Resurf

\$3,354,048

Previous Funding \$0
Current TYP Funding \$3,354,048
Future Funding Required \$0
Total Project Cost \$3,354,048



12/27/2021

**DORCHESTER (42091)** 

Route/Road PROVINCE ROAD OVER BUCKS BROOK

Category BRIDGES

Scope BRIDGE REPLACEMENT-PROVINCE ROAD OVER

BUCKS BROOK-BR #151/055

Strategy TIER 5

Phase	Year	Funding	Program	
Construction	2023	77,100	SAB *	
Construction	2024	100,394	SAB *	
	Total	\$177,494	Previous Funding	\$0
			Current TYP Funding	\$177.494

Future Funding Required \$0

Total Project Cost \$177,494

**Comments** None

**DORCHESTER (42092)** 

Route/Road PROVINCE ROAD OVER SOUTH BRANCH OF BAKER

RIVER

Category BRIDGES

Scope BRIDGE REPLACEMENT-PROVINCE ROAD OVER

SOUTH BRANCH OF BAKER RIVER-BR. #156/053

Strategy TIER 5

Phase	Year	Funding	Program	
Construction	2025	275,743	SAB *	
	Total	\$275,743	Previous Funding	\$0
			Current TYP Funding	\$275,743
			<b>Future Funding Required</b>	\$0
			Total Project Cost	\$275,743

**Comments** None

**DOVER - ROCHESTER (29440)** 

Route/Road SPAULDING TURNPIKE

Category INDIVIDUAL PROJECTS

Scope CONSTRUCT ALL ELECTRONIC TOLLING AT DOVER

AND ROCHESTER TOLL PLAZAS.

Strategy TIER 1

Phase	Year	Funding	Program	
Construction	2023	8,104,750	TPK *	
	Total	\$8,104,750	Previous Funding	\$15,701,294
			<b>Current TYP Funding</b>	\$8,104,750
			<b>Future Funding Required</b>	\$0
			Total Project Cost	\$23,806,043



12/27/2021

### **DOVER - SOMERSWORTH - ROCHESTER (29604)**

Route/Road NH 108 Category INDIVIDUAL PROJECTS

Scope NH RTE 108 - COMPLETE STREETS CONSISTENT WITH IMPROVEMENTS UNDER U-3 ALTERNATIVE Strategy TIER 2

Phase	Year	Funding	Program	
Right of Way	2023	1,485,000	None-Highway	
Construction	2024	4,561,352	None-Highway	
Construction	2025	13,559,245	None-Highway	
Construction	2026	6,796,533	None-Highway	
	Total	\$26,402,130	Previous Funding	\$3,687,750

**Current TYP Funding** \$26,402,130 **Future Funding Required** \$0 \$30,089,880 **Total Project Cost** 

Comments None

### **DOVER - SOMERSWORTH - ROCHESTER (40599)**

Route/Road NH 16 (SPAULDING TURNPIKE)

Category INDIVIDUAL PROJECTS

Strategy TIER 1

Scope FEASIBILITY STUDY UPDATE&INVESTIGATE REG

CONNECTION IMPRVMNTS IN TRI-CITY

AREA(SPAUL				
Phase	Year	Funding	Program	
Preliminary Engineering	2024	914,105	TPK *	

Preliminary Engineering 2024 1,000,000 Other Fed Aid

> **Total** \$1,914,105 **Previous Funding** \$0 **Current TYP Funding** \$1,914,105 **Future Funding Required** \$0

> > **Total Project Cost** \$1,914,105



12/27/2021

#### **DOVER NH 16 (SPAULDING TURNPIKE) OVER NH 108 (42872)**

Route/Road NH 16 (SPAULDING TURNPIKE)

Category BRIDGES

Scope BRIDGE REHABILITATION SPAULDING TURNPIKE

Strategy TIER 1

(NH 16) OVER NH 108

Phase	Year	Funding	Program
Preliminary Engineering	2023	308,400	TRR *
Preliminary Engineering	2024	211,357	TRR *
Preliminary Engineering	2025	162,956	TRR *
Construction	2025	309,617	TRR *
Construction	2026	3,797,094	TRR *
Construction	2027	4,190,429	TRR *
Construction	2028	3,186,563	TRR *

\$12,166,415

Previous Funding \$454,000
Current TYP Funding \$12,166,415
Future Funding Required \$0

Total Project Cost \$12,620,415

Comments None

### **DOVER, NH - SOUTH BERWICK, MAINE (41433)**

Route/Road GULF ROAD

Category RED LIST BRIDGES

Scope ADDRESS RED LIST BRIDGE CARRYING GULF ROAD OVER SALMON FALLS RIVER BETWEEN

Total

Total

DOVER AND SOUTH BERWICK

Strategy TIER 4

Phase	Year	Funding	Program
Preliminary Engineering	2023	122,847	Bridg-T3-4-Rehab-Rcn
Preliminary Engineering	2024	51,400	NON-PAR (Maine)
Preliminary Engineering	2024	56,540	Bridg-T3-4-Rehab-Rcn
Preliminary Engineering	2025	105,678	NON-PAR (Maine)
Preliminary Engineering	2025	116,246	Bridg-T3-4-Rehab-Rcn
Construction	2026	1,357,967	NON-PAR (Maine)
Construction	2026	1,493,764	Bridg-T3-4-Rehab-Rcn

\$3,304,443

Previous Funding \$210,000
Current TYP Funding \$3,304,443
Future Funding Required \$0

Total Project Cost \$3,514,443



12/27/2021

**DOVER (27885)** 

Route/Road CENTRAL AVE/CHESTNUT ST/THIRD ST

Category RAIL

Scope PAN AM RAILWAYS, RECONSTRUCT

Strategy TIER 5

RAILWAY-HIGHWAY CROSSING, ROADWAY APPROACHES AND PROTECTIVE DEVICES.

PhaseYearFundingProgramConstruction2023581,231RR-RCS \*

Total \$581,231

Previous Funding \$598,423

Current TYP Funding \$581,231 Future Funding Required \$0

Total Project Cost \$1,179,654

Comments None

**DOVER (41373)** 

Route/Road RTE 155, RTE 108, BELLAMY RD. DALEY DR.

**DURHAM RD** 

Scope CONSTRUCT MULTI-USE PATH FROM KNOX

MARSH RD. TO BELLAMY RD.

Category MANDATED FEDERAL

Strategy TIER 3

Phase	Year	Funding	Program	
Construction	2025	121,819	NON-PAR (other)	
Construction	2025	306,901	TA *	
	Total	\$428,720	Previous Funding	\$155,314

Current TYP Funding \$428,720
Future Funding Required \$0

Total Project Cost \$584,034



12/27/2021

**DOVER (41824)** 

Route/Road NH 16 Category BRIDGES

Scope BRIDGE SUPERSTRUCTURE REPLACEMENT FOR

NH 16 NB (#106/133) AND SB (#105/133) OVER

COCHECO RIVER

Phase	Year	Funding	Program
Preliminary Engineering	2023	308,400	TRR *
Preliminary Engineering	2024	158,518	TRR *
Construction	2024	528,392	TRR *
Construction	2025	3,802,309	TRR *
Construction	2026	3,350,377	TRR *

**Total** \$8,147,996

\$455,044 **Previous Funding Current TYP Funding** \$8,147,996 **Future Funding Required** \$0

\$8,603,040 **Total Project Cost** 

Comments None

**DOVER (42626)** 

Route/Road CHESTNUT STREET

Category INDIVIDUAL PROJECTS

Scope PEDESTRIAN AND ACCESSIBILITY IMPROVEMENTS.

Strategy TIER 5

Strategy TIER 1

Phase	Year	Funding	Program	
Preliminary Engineering	2028	31,181	None-Other	
Construction	2030	230,658	None-Other	
	Total	\$261,839	Previous Funding	\$0
			Current TYP Funding	\$261.839

Current TYP Funding **Future Funding Required** \$0 **Total Project Cost** \$261,839

Comments Strafford Regional Planning Commission priority project for the 2021-2030 Ten Year Plan



12/27/2021

#### **DUMMER-CAMBRIDGE-ERROLL (16304C)**

Route/Road ROUTE 16

Category INDIVIDUAL PROJECTS

Scope WIDENING & REHAB OF RTE 16

Strategy TIER 2

Phase	Year	Funding	Program
Preliminary Engineering	2026	700,001	Other Fed Aid
Right of Way	2028	300,000	Other Fed Aid
Construction	2030	4,500,000	Other Fed Aid
Construction	2031	4,500,000	Other Fed Aid

\$10,000,000

Previous Funding \$0
Current TYP Funding \$10,000,000
Future Funding Required \$0
Total Project Cost \$10,000,000

**Comments** None

### **DUNBARTON (43535)**

Route/Road NH 77

Category INDIVIDUAL PROJECTS

 $\textbf{Scope} \quad \text{IMPROVEMENTS TO THE NH 13/NH 77/JEWETT RD}.$ 

Total

INTERSECTION

Strategy TIER 3

Phase	Year	Funding	Program
Preliminary Engineering	2027	378,861	None-Highway
Right of Way	2030	41,158	None-Highway
Construction	2032	1,304,867	None-Highway

Right of Way	2030	41,130	None-i ligitway	
Construction	2032	1,304,867	None-Highway	
	Total	\$1,724,886	Previous Funding	\$0
			Current TYP Funding	\$1,724,886
			Future Funding Required	\$0
			Total Project Cost	\$1,724,886

Comments Central New Hampshire Regional Planning Commission priority project for the 2023-2032 TYP



12/27/2021

**DURHAM (41432)** 

Route/Road BENNETT ROAD

Category RED LIST BRIDGES

**Scope** ADDRESS THE RED LIST BRIDGE CARRYING

BENNETT ROAD OVER PAR IN THE TOWN OF

DURHAM (093/080)

Strategy TIER 4

Phase	Year	Funding	Program
Preliminary Engineering	2023	113,080	Bridg-T3-4-Rehab-Rcn
Preliminary Engineering	2024	116,246	Bridg-T3-4-Rehab-Rcn
Preliminary Engineering	2026	122,847	Bridg-T3-4-Rehab-Rcn
Right of Way	2026	61,424	Bridg-T3-4-Rehab-Rcn
Construction	2026	921,354	Bridg-T3-4-Rehab-Rcn

 Total
 \$1,334,951
 Previous Funding
 \$110,000

 Current TYP Funding
 \$1,334,951

 Future Funding Required
 \$0

Total Project Cost \$1,444,951

**Comments** None

**DURHAM (42523)** 

Route/Road US 4 / MADBURY RD

Category MANDATED FEDERAL

Scope IMPLEMENT INTERSECTION SAFETY

**IMPROVEMENTS** 

Strategy TIER 2

Phase	Year	Funding	Program	
Construction	2023	2,261,600	HSIP *	
	Total	\$2,261,600	Previous Funding	\$440,000
			Current TYP Funding	\$2,261,600
			<b>Future Funding Required</b>	\$0
			Total Project Cost	\$2,701,600



12/27/2021

#### **EASTERN TURNPIKE RESURFACING (42264)**

Route/Road I-95, SPAULDING TURNPIKE

Category INTERSTATE MAINTENANCE

**Scope** EASTERN TURNPIKE RESURFACING OF I-95 AND

SPAULDING TURNPIKE

Strategy TIER 1

Phase	Year	Funding	Program	
Construction	2023	5,859,600	TRR *	
	Total	\$5,859,600	Previous Funding	\$290,000
			Current TYP Funding	\$5,859,600
			Future Funding Required	\$0
			Total Project Cost	\$6,149,600

Comments None

**ENFIELD (13592)** 

Route/Road SHAKER BOULEVARD Category BRIDGES

Scope SHAKER BLVD OVER KNOX RIVER

Strategy TIER 5

Phase	Year	Funding	Program	
Preliminary Engineering	2023	106,219	SAB *	
Right of Way	2024	18,199	SAB *	
Construction	2025	531,518	SAB *	
	Total	\$655,936	Previous Funding	\$0

Current TYP Funding \$655,936
Future Funding Required \$0

Total Project Cost \$655,936



12/27/2021

**ENFIELD (40526)** 

Route/Road US 4 Category INDIVIDUAL PROJECTS

Scope ADD SHOULDERS, IMPROVE ALIGNMENT, AND REMOVE CLEAR ZONE OBSTRUCTIONS ON US 4

**Total** 

Total

Strategy TIER 2

Phase	Year	Funding	Program
Right of Way	2023	188,511	None-Highway
Right of Way	2024	96,894	None-Highway
Construction	2025	543,660	None-Highway
Construction	2026	5,810,709	None-Highway

\$6,639,773

**Previous Funding** \$853,396 **Current TYP Funding** \$6,639,773 **Future Funding Required** \$0 \$7,493,170 **Total Project Cost** 

Comments None

**EPPING (29608)** 

Route/Road NH 125 Category INDIVIDUAL PROJECTS

Scope NH RTE 125 CAPACITY AND TRAFFIC

PLAZA TO NH 87

Strategy TIER 2 MANAGEMENT IMPROVEMENTS FROM BRICKYARD

Phase	Year	Funding	Program
Right of Way	2023	265,838	None-Highway
Construction	2025	6,321,731	None-Highway
Construction	2026	4,626,000	None-Highway

\$11,213,569

**Previous Funding** \$3,658,050 **Current TYP Funding** \$11,213,569 **Future Funding Required** 

**Total Project Cost** \$14,871,619



12/27/2021

**EPPING (43430)** 

Route/Road NH125 Category RED LIST BRIDGES

Scope ADDRESS RED-LISTED BRIDGE CARRYING NH 125 OVER PISCASSIC RIVER (BR. NO. 108/030)

Strategy TIER 2

Preliminary Engineering 2026 179,252 Bridg-T1-2-Rehab-Rcn Preliminary Engineering 2027 61,424 Bridg-T1-2-Rehab-Rcn Preliminary Engineering 2028 94,715 Bridg-T1-2-Rehab-Rcn Preliminary Engineering 2029 64,911 Bridg-T1-2-Rehab-Rcn	
Preliminary Engineering 2028 94,715 Bridg-T1-2-Rehab-Rcn	nary Engineering
	nary Engineering
Preliminary Engineering 2029 64,911 Bridg-T1-2-Rehab-Rcn	nary Engineering
	nary Engineering
Right of Way 2027 12,285 Bridg-T1-2-Rehab-Rcn	f Way
Construction 2029 2,077,167 Bridg-T1-2-Rehab-Rcn	uction

 Total
 \$2,489,753
 Previous Funding
 \$0

 Current TYP Funding
 \$2,489,753

 Future Funding Required
 \$0

 Total Project Cost
 \$2,489,753

Comments None

**EXETER (40436)** 

Route/Road NH ROUTE 111 (KINGSTON ROAD)

Category MANDATED FEDERAL

Strategy TIER 2

Scope WIDEN SHOULDERS TO 5' ON KINGSTON ROAD (NH

ROUTE 111) FOR APPROXIMATELY 1.1 MILES.

**Total** 

(14-26TAP)

Phase	Year	Funding	Program
Construction	2023	159,340	NON-PAR (other)
Construction	2023	810,681	TA *

\$970,021

Previous Funding \$158,449
Current TYP Funding \$970,021
Future Funding Required \$0
Total Project Cost \$1,128,470



12/27/2021

**EXETER (40623)** 

Route/Road NH 111A Category RED LIST BRIDGES

**Scope** BRIDGE REPLACEMENT TO ADDRESS PRIORITY

BRIDGE CARRYING NH 111A OVER LITTLE RIVER

**Total** 

(BR NO 075/078)

Strategy TIER 3

(5.11.10 0.0/0	. 0)		
Phase	Year	Funding	Program
Preliminary Engineering	2024	348,739	Bridg-T3-4-Rehab-Rcn
Right of Way	2024	232,492	Bridg-T3-4-Rehab-Rcn
Construction	2026	2,456,943	Bridg-T3-4-Rehab-Rcn

\$3,038,175

Previous Funding \$275,000
Current TYP Funding \$3,038,175
Future Funding Required \$0
Total Project Cost \$3,313,175

**Comments** None

**FARMINGTON (43550)** 

Route/Road VARIOUS Category INDIVIDUAL PROJECTS

**Scope** SIDEWALK IMPROVEMENTS ALONG MAIN STREET

AND ELM STREET TO EXPAND CONNECTED

**NETWORK** 

Phase	Year	Funding	Program		
Preliminary Engineering	2026	155,903	None-Other		
Right of Way	2029	36,398	None-Other		

Construction 2032 474,497 None-Other

Total \$666,798 Previous Funding \$0
Current TYP Funding \$666,798

Strategy TIER 3

Future Funding Required \$0

Total Project Cost \$666,798

Comments Strafford Regional Planning Commission priority project for the 2023-2032 Ten Year Plan



12/27/2021

**FRANCESTOWN (42709)** 

Route/Road OLD COUNTY ROAD NORTH

Category BRIDGES

Scope REHABILITATION/REPLACEMENT OF BRIDGE OLD COUNTY RD N OVER COLLINS BROOK BR NO -

Strategy TIER 5

091/142

Phase	Year	Funding	Program
Preliminary Engineering	2024	128,928	SAB *
Right of Way	2025	5,432	SAB *
Construction	2026	550,264	SAB *
Construction	2027	391,124	SAB *

 Total
 \$1,075,748
 Previous Funding
 \$0

 Current TYP Funding
 \$1,075,748

 Future Funding Required
 \$0

 Total Project Cost
 \$1,075,748

**Comments** None

**FRANCONIA (40514)** 

Route/Road I-93 Category INTERSTATE MAINTENANCE

**Scope** REHAB (4R) OF I-93 FROM MM 111.6 (SOUTH OF EXIT 35) TO MM 116.1. INCLUDES RAMPS AT 35, 36, & 37.

Total

Strategy TIER 1

Phase	Year	Funding	Program
Preliminary Engineering	2025	126,286	Pave-T1-Rehab
Preliminary Engineering	2026	129,822	Pave-T1-Rehab
Preliminary Engineering	2027	233,551	Pave-T1-Rehab
Right of Way	2026	129,822	Pave-T1-Rehab
Construction	2027	9,958,123	Pave-T1-Rehab
Construction	2028	9,954,272	Pave-T1-Rehab

\$20,531,877

Previous Funding \$0
Current TYP Funding \$20,531,877
Future Funding Required \$0
Total Project Cost \$20,531,877



12/27/2021

### FRANCONIA-SUGAR HILL-BETHLEHEM (42436)

Route/Road I-93

Category PRESERVATION & MAINTENANCE

Scope I-93 4R FROM MM 116.1 TO MM 120.5 INCLUDING

RAMPS AT EXITS 38 & 39

Strategy TIER 1

Phase	Year	Funding	Program
Preliminary Engineering	2027	200,187	Pave-T1-Rehab
Preliminary Engineering	2028	308,688	Pave-T1-Rehab
Right of Way	2028	68,597	Pave-T1-Rehab
Construction	2029	14,044,361	Pave-T1-Rehab
Construction	2030	6,425,986	Pave-T1-Rehab

Total \$21,047,818 **Previous Funding** \$0 **Current TYP Funding** \$21,047,818 **Future Funding Required** \$0 **Total Project Cost** \$21,047,818

**Comments** None

**FRANKLIN (42513)** 

Route/Road TRESTLE BRIDGE MILL CITY PARK TRAIL

Category MANDATED FEDERAL

Strategy TIER 6

Scope CONSTRUCT A PEDESTRIAN WALKWAY ON THE EXISTING TRESTLE BRIDGE TO CONNECT TO MILL

CITY PARK TRAIL Phase Year **Program Funding** 

2026 Construction 630,988 TA\* **Total** \$630,988 **Previous Funding** \$114,000

> **Current TYP Funding** \$630,988 **Future Funding Required** \$0 **Total Project Cost** \$744,988



12/27/2021

**FREMONT (23793)** 

Route/Road MARTIN RD Category BRIDGES

Scope BRIDGE REPLACEMENT-MARTIN RD. OVER

PISCASSIC RIVER-BR. #155/133

Strategy TIER 5

Phase	Year	Funding	Program	
Preliminary Engineering	2023	147,814	SAB *	
Right of Way	2023	10,000	SAB *	
Construction	2023	250,000	SAB *	
Construction	2025	317,035	SAB *	

\$724,849 **Previous Funding** \$0 **Current TYP Funding** \$724,849 **Future Funding Required** \$0 **Total Project Cost** \$724,849

Strategy ALL TIERS

**Comments** None

**GILFORD (40574)** 

Route/Road LACONIA MUNICIPAL AIRPORT Category AIRPORT

Scope PRESERVATION, MODERNIZATION, AND/OR

EXPANSION OF AIRPORT FACILITIES; PLANNING

Total

Total

STUDIES.

Phase	Year	Funding	Program
Other	2023	1,655,080	Airport Improvement
Other	2024	910,008	Airport Improvement
Other	2025	603,542	Airport Improvement
Other	2026	434,308	Airport Improvement
Other	2027	6,378,126	Airport Improvement
Other	2028	655,672	Airport Improvement
Other	2029	1,685,075	Airport Improvement
Other	2030	208,910	Airport Improvement
Other	2031	51,286	Airport Improvement
Other	2032	219,675	Airport Improvement

\$12,801,683 **Previous Funding Current TYP Funding** \$12,801,683 **Future Funding Required** \$0

**Total Project Cost** \$12,801,683

Comments None

\$0



12/27/2021

**GILFORD (41502)** 

Route/Road US 3 AND NH 11

Category RED LIST BRIDGES

Scope ADDRESS RED LIST BRIDGE CARRYING US 3 AND NH 11 OVER US 3 AND NH 11 IN THE TOWN OF

**Total** 

Strategy TIER 2

GILFORD(114/066)

Phase	Year	Funding	Program
Preliminary Engineering	2024	116,246	Bridg-T1-2-Rehab-Rcn
Construction	2028	1,947,344	Bridg-T1-2-Main-Pres

\$2,063,590 **Previous Funding** \$220,000 **Current TYP Funding** \$2,063,590 **Future Funding Required** \$0 **Total Project Cost** \$2,283,590

Comments None

**GILFORD (42577)** 

Route/Road NH ROUTE 11 Category RED LIST BRIDGES

Scope ADDRESS RED LIST BRIDGE (115/147) CARRYING

Strategy TIER 2

NH ROUTE 11 OVER POOR FARM BROOK IN THE

TOWN OF GILFORD

Phase	Year	Funding	Program
Preliminary Engineering	2024	307,118	Bridg-T1-2-Rehab-Rcn
Preliminary Engineering	2026	194,734	Bridg-T1-2-Rehab-Rcn
Right of Way	2026	64,911	Bridg-T1-2-Rehab-Rcn
Construction	2030	2,899,705	Bridg-T1-2-Rehab-Rcn

**Total** \$3,466,469 **Previous Funding** \$0 **Current TYP Funding** \$3,466,469 **Future Funding Required** \$0 **Total Project Cost** \$3,466,469



12/27/2021

**GILMANTON (42603)** 

Route/Road NH140/NH107

Category INDIVIDUAL PROJECTS

Scope CONSTRUCT PEDESTRIAN ISLANDS AND SIDEWALKS AND IMPROVE CURB

Strategy TIER 6

Phase	Year	Funding	Program
Preliminary Engineering	2025	252,574	None-Other
Right of Way	2028	205,792	None-Other
Construction	2030	1,449,853	None-Other

Total	\$1,908,218	Previous Funding	\$0
		Current TYP Funding	\$1,908,218
		Future Funding Required	\$0
		Total Project Cost	\$1,908,218

Comments Lakes Region Planning Commission priority project first added into 2021-2030 Ten Year Plan

**GILMANTON (43536)** 

Route/Road NH ROUTE 107

Category INDIVIDUAL PROJECTS

Scope INCREASE CAPACITY TO 54" CMP CULVERT UNDER NH ROUTE 107 IN GILMANTON.

Strategy TIER 3

Phase	Year	Funding	Program
Preliminary Engineering	2023	412,742	Other Fed Aid
Preliminary Engineering	2025	280,828	Other Fed Aid
Right of Way	2026	22,112	Other Fed Aid
Construction	2027	5,493,480	Other Fed Aid

Total	\$6,209,162	Previous Funding	\$0
		Current TYP Funding	\$6,209,162
		Future Funding Required	\$0
		Total Project Cost	\$6,209,162



12/27/2021

**GOFFSTOWN (41597)** 

Route/Road CENTER STREET OVER HARRY BROOK

Category BRIDGES

Scope BRIDGE REPLACEMENT-CENTER STREET OVER

Total

Strategy TIER 5

HARRY BROOK- BR. #129/116

Phase	Year	Funding	Program
Preliminary Engineering	2025	179,252	SAB *
Right of Way	2025	5,432	SAB *
Construction	2025	523,632	SAB *
Construction	2026	646,623	SAB *

\$1,354,939

Previous Funding \$0
Current TYP Funding \$1,354,939
Future Funding Required \$0
Total Project Cost \$1,354,939

**Comments** None

**GORHAM (42598)** 

Route/Road RTE 16 Category INDIVIDUAL PROJECTS

Scope ROADWAY IMPROVEMENT.

Strategy TIER 2

Phase	Year	Funding	Program
Preliminary Engineering	2025	274,853	None-Highway
Right of Way	2027	63,143	None-Highway
Construction	2029	3,002,804	None-Highway

\$3,340,800

Previous Funding \$0

Current TYP Funding \$3,340,800

Future Funding Required \$0

Total Project Cost \$3,340,800

Comments North Country Council Commission priority project for the 2021-2030 Ten Year Plan

**Total** 



12/27/2021

**GORHAM (43520)** 

Route/Road NH 16 Category INDIVIDUAL PROJECTS

**Scope** BIKE/PED IMPROVEMENTS ALONG NH 16 FROM

THE INTERSECTION OF US 2 (GLEN RD.) AND US

2(LANCASTER RD.)

Strategy TIER 2

Phase	Year	Funding	Program
Preliminary Engineering	2027	189,430	None-Highway
Right of Way	2030	13,719	None-Highway
Construction	2032	1,739,823	None-Highway

 Total
 \$1,942,973
 Previous Funding
 \$0

 Current TYP Funding
 \$1,942,973

 Future Funding Required
 \$0

 Total Project Cost
 \$1,942,973

Comments North Country Council priority project for the 2023-2032 Ten Year Plan

**GORHAM (43842)** 

Route/Road US 2 Category MANDATED FEDERAL

**Scope** 3200LF SIDEWALK, PEDESTRIAN CROSSING &

BICYCLE FACILITIES ALONG US 2.

Strategy TIER 2

**Total Project Cost** 

Phase	Year	Funding	Program	
Preliminary Engineering	2023	150,000	TA *	
Construction	2026	1,086,374	TA *	
	Total	\$1,236,374	Previous Funding	\$0
			Current TYP Funding	\$1,236,374
			Future Funding Required	\$0

**Comments** None

\$1,236,374



12/27/2021

**GREENLAND (43849)** 

Route/Road NH 33 Category INDIVIDUAL PROJECTS

Scope ENGINEERING ASSESSMENT TO IMPROVE

RESILIENCY AND CAPACITY.

Strategy TIER 2

Phase	Year	Funding	Program	
Preliminary Engineering	2024	125,000	Other Fed Aid	
	Total	\$125,000	Previous Funding	\$0
			Current TYP Funding	\$125,000
			Future Funding Required	\$0
			Total Project Cost	\$125,000

**Comments** None

**HAMPSTEAD (41717)** 

Route/Road NH121/DERRY RD/DEPOT RD Category INDIVIDUAL PROJECTS

Scope IMPROVE THE INTERSECTION OF NH121/DERRY

RD/DEPOT RD

Strategy TIER 3

Phase	Year	Funding	Program
Preliminary Engineering	2023	174,369	None-Highway
Preliminary Engineering	2026	189,430	None-Highway
Right of Way	2026	112,648	None-Highway
Construction	2028	2,023,490	None-Other

 \$2,499,938
 Previous Funding
 \$0

 Current TYP Funding
 \$2,499,938

 Future Funding Required
 \$0

 Total Project Cost
 \$2,499,938

Comments Rockingham Planning Commission priority project for the 2019-2028 Ten Year Plan

**Total** 



12/27/2021

**HAMPTON - PORTSMOUTH (26485)** 

Route/Road HAMPTON BRANCH RAIL CORRIDOR

Category MANDATED FEDERAL

Scope ACQUIRE 9.7 MILES RR CORRIDOR

HAMPTON-PORTSMOUTH & IMPROVE EXISTING

CORRIDOR SURFACE FOR BIKE/PED

Strategy TIER 6

Phase	Year	Funding	Program	
Construction	2023	1,800,000	CMAQ *	
Construction	2024	5,000,000	CMAQ *	
	Total	\$6,800,000	Previous Funding	\$6,199,104

Previous Funding \$6,199,104
Current TYP Funding \$6,800,000
Future Funding Required \$0
Total Project Cost \$12,999,104

**Comments** None

**HAMPTON (40797)** 

Route/Road OCEAN BOULEVARD

Category INDIVIDUAL PROJECTS

Scope IMPROVEMENTS TO OCEAN BOULEVARD.

Strategy TIER 2

Phase	Year	Funding	Program	
Right of Way	2023	116,246	Other Fed Aid	
Construction	2024	6,624,331	Other Fed Aid	
	Total	\$6,740,578	Previous Funding	\$3,198,632
			Current TYP Funding	\$6,740,578
			Future Funding Required	\$0
			Total Project Cost	\$9,939,209

Comments Rockingham Planning Commission priority project for the 2017-2026 Ten Year Plan



12/27/2021

**HAMPTON (41584)** 

Route/Road NH101/US1

Category INDIVIDUAL PROJECTS

Scope NH 101/ US 1 INTERCHANGE RECONFIGURATION

Strategy TIER 2

Phase	Year	Funding	Program	
Preliminary Engineering	2028	740,852	None-Highway	
Right of Way	2028	205,792	None-Highway	
Construction	2028	6,461,874	None-Highway	
	Total	\$7,408,518	Previous Funding	

\$0	Previous Funding
\$7,408,518	<b>Current TYP Funding</b>
\$0	<b>Future Funding Required</b>
\$7,408,518	Total Project Cost

**Comments** None

**HAMPTON (42573)** 

Route/Road US ROUTE 1

Category RED LIST BRIDGES

Scope ADDRESS RED LIST BRIDGE (163/184) CARRYING US 1 OVER PAR (ABD) IN THE TOWN OF HAMPTON

Total

Strategy TIER 2

Phase	Year	Funding	Program
Preliminary Engineering	2025	298,753	Bridg-T1-2-Rehab-Rcn
Preliminary Engineering	2026	307,118	Bridg-T1-2-Rehab-Rcn
Right of Way	2026	307,118	Bridg-T1-2-Rehab-Rcn
Construction	2028	5,842,031	Bridg-T1-2-Rehab-Rcn

\$6,755,020

\$550,000	Previous Funding
\$6,755,020	Current TYP Funding
\$0	Future Funding Required
\$7,305,020	Total Project Cost



12/27/2021

**HAMPTON (42606)** 

Route/Road WINNACUNNET RD

Category INDIVIDUAL PROJECTS

Scope COMPLETE STREET IMPROVEMENTS

Strategy TIER 5

Phase	Year	Funding	Program	
Preliminary Engineering	2025	172,209	None-Other	
Right of Way	2027	60,663	None-Other	
Construction	2029	948,789	None-Other	

\$1,181,661 Previous Funding \$0

Current TYP Funding \$1,181,661

Future Funding Required \$0

Total Project Cost \$1,181,661

Comments Rockingham Planning Commission priority project for the 2021-2030 Ten Year Plan

Total

**HAMPTON-HAMPTON FALLS (43537)** 

Route/Road HAMPTON BRANCH RR

Category INDIVIDUAL PROJECTS

Scope CONSTRUCT RAIL TRAIL ON 2.3 MILES OF THE ABANDONED HAMPTON BRANCH RAIL CORRIDOR

(PHASE III OF ECG)

Strategy TIER 6

Phase	Year	Funding	Program	
Preliminary Engineering	2027	533,080	None-Other	_
Construction	2032	4,896,085	None-Other	

Total \$5,429,165 Previous Funding \$0

Current TYP Funding \$5,429,165

Future Funding Required \$0

Total Project Cost \$5,429,165

Comments Rockingham Regional Planning Commission priority project for the 2023-2032 Ten Year Plan



12/27/2021

HARRISVILLE (16114)

Route/Road SOUTH ROAD

Category BRIDGES

Scope BRIDGE REPLACEMENT-SOUTH RD OVER

MINNEWAWA BROOK-BR. #061/060

Strategy TIER 5

Phase	Year	Funding	Program
Preliminary Engineering	2024	92,830	SAB *
Right of Way	2025	5,432	SAB *
Construction	2027	1,039,226	SAB *

\$1,137,488

Previous Funding \$112,158
Current TYP Funding \$1,137,488
Future Funding Required \$0
Total Project Cost \$1,249,646

**Comments** None

HARRISVILLE (42575)

Route/Road CHESHAM ROAD

Category RED LIST BRIDGES

Scope ADDRESS RED LIST BRIDGE (056/058) CARRYING

CHESHAM ROAD OVER MINNEWAWA BROOK IN TOWN OF HARRISVILLE

Total

Strategy TIER 4

Phase	Year	Funding	Program
Preliminary Engineering	2025	358,503	Bridg-T3-4-Rehab-Rcn
Construction	2026	3,685,415	Bridg-T3-4-Rehab-Rcn

 Total
 \$4,043,918
 Previous Funding
 \$330,000

 Current TYP Funding
 \$4,043,918

 Future Funding Required
 \$0

 Total Project Cost
 \$4,373,918



12/27/2021

**HAVERHILL (41409)** 

Route/Road DEAN MEMORIAL AIRPORT

Category AIRPORT

Strategy ALL TIERS

Scope PRESERVATION, MODERNIZATION, AND/OR

EXPANSION OF AIRPORT FACILITIES; PLANNING

STUDIES.

Phase	Year	Funding	Program	
Other	2023	451,178	Airport Improvement	
Other	2024	205,485	Airport Improvement	
Other	2025	362,124	Airport Improvement	
Other	2026	2,084,680	Airport Improvement	
Other	2027	95,672	Airport Improvement	
Other	2028	327,836	Airport Improvement	
Other	2029	202,209	Airport Improvement	
Other	2031	1,567,069	Airport Improvement	
Other	2032	366,125	Airport Improvement	
	Total	\$5,662,378	Previous Funding	

**Previous Funding** \$0 **Current TYP Funding** \$5,662,378 **Future Funding Required** \$0 **Total Project Cost** \$5,662,378

**Comments** None

**HENNIKER - HOPKINTON (40633)** 

Route/Road US 202, NH 9, NH 127

Category INDIVIDUAL PROJECTS

Strategy TIER 2

Scope INTERSECTION IMPROVEMENTS AT US 202, NH 9

Total

**AND NH 127** 

Year	Funding	Program
2023	119,501	None-Highway
2023	119,501	None-Highway
2025	631,434	None-Highway
2026	1,298,229	None-Highway
2027	1,768,016	None-Highway
	2023 2023 2025 2026	2023 119,501 2023 119,501 2025 631,434 2026 1,298,229

\$3,936,682

**Previous Funding** \$550,000 **Current TYP Funding** \$3,936,682 **Future Funding Required** \$0 **Total Project Cost** \$4,486,682



12/27/2021

#### HILLSBOROUGH (41368)

Route/Road WEST MAIN STREET / NH RTE 149

Category MANDATED FEDERAL

Scope CONSTRUCT APPROXIMATLY 4,600 FEET OF

SIDEWALK ALONG ROUTE 149 FROM EDGEBROOK

ROAD TO 77 W. MAIN.

Strategy TIER 3

Phase	Year	Funding	Program	
Construction	2025	38,023	HSIP *	
Construction	2025	628,623	TA *	
	Total	\$666,646	Previous Funding	\$117,848

Previous Funding \$117,848
Current TYP Funding \$666,646
Future Funding Required \$0
Total Project Cost \$784,494

**Comments** None

#### HILLSBOROUGH (43436)

Route/Road NH 149 Category BRIDGES

Scope ADDRESS BRIDGE (144/033) CARRYING NH 149 OVER CONTOOCOOK RIVER IN THE TOWN OF HILLSBOROUGH

2030

Strategy TIER 3

Phase	Year	Funding	Program	
Preliminary Engineering	2025	174,369	Bridg-T3-4-Rehab-Rcn	
Preliminary Engineering	2026	59,751	Bridg-T3-4-Rehab-Rcn	
Preliminary Engineering	2027	61,424	Bridg-T3-4-Rehab-Rcn	
Preliminary Engineering	2028	63,143	Bridg-T3-4-Rehab-Rcn	
Preliminary Engineering	2029	64,911	Bridg-T3-4-Rehab-Rcn	
Preliminary Engineering	2030	66,729	Bridg-T3-4-Rehab-Rcn	
Right of Way	2028	6,314	Bridg-T3-4-Rehab-Rcn	

3,870,281

 Total
 \$4,366,923
 Previous Funding
 \$0

 Current TYP Funding
 \$4,366,923

 Future Funding Required
 \$0

 Total Project Cost
 \$4,366,923

Bridg-T3-4-Rehab-Rcn

**Comments** None

Construction



12/27/2021

#### HINSDALE, NH - BRATTLEBORO, VT (12210C)

Route/Road NH 119

Category BRIDGES

Scope RECONSTRUCTION OF THE NEW BRIDGE OVER

THE CONNECTICUT RIVER

Strategy TIER 3

Phase	Year	Funding	Program	
Construction	2024	1,525,230	None-Bridge	
	Total	\$1,525,230	Previous Funding	\$80,042,491
			Current TYP Funding	\$1,525,230
			<b>Future Funding Required</b>	\$0
			Total Project Cost	\$81,567,721

Comments None

#### HINSDALE, NH - BRATTLEBORO, VT (12210D)

Route/Road NH ROUTE 119

Category RED LIST BRIDGES

Strategy TIER 3

Scope BRIDGE REHAB OF BRIDGES CARRYING NH ROUTE

119 OVER CONN RIVER BETWEEN HINSDALE AND

**BRATTLEBORO** 

Phase	Year	Funding	Program
Construction	2024	845,427	NON-PAR (Vermont)
Construction	2024	3,719,880	Bridg-T3-4-Rehab-Rcn
Construction	2025	869,099	NON-PAR (Vermont)
Construction	2025	3,824,036	Bridg-T3-4-Rehab-Rcn

Total \$9,258,442 Previous Funding \$216,000

Current TYP Funding \$9,258,442

Future Funding Required \$0

Total Project Cost \$9,474,442



12/27/2021

#### **HOLDERNESS-TAMWORTH (43528)**

Route/Road NH 113

Category PRESERVATION & MAINTENANCE

**Scope** RESURFACING NH 113 FROM US 3 IN HOLDERNESS

Strategy TIER 3

TO NH 25 IN TAMWORTH.

Phase	Year	Funding	Program	
Construction	2023	869,488	Pave-T3-4-Resurf	
	Total	\$869,488	Previous Funding	\$362,513
			Current TYP Funding	\$869,488
			Future Funding Required	\$0
			Total Project Cost	\$1,232,002

Comments None

**HOOKSETT (29611)** 

Route/Road US 3 / NH 28 Category INDIVIDUAL PROJECTS

Scope RECONSTRUCTION AND WIDENING FROM NH 27 /

WHITEHALL RD / MARTIN'S FERRY RD TO W ALICE

AVE / ALICE AVE

Phase	Year	Funding	Program
Preliminary Engineering	2023	520,014	None-Highway
Preliminary Engineering	2024	61,126	None-Highway
Construction	2024	9,057,999	None-Highway
Construction	2025	6,536,621	None-Highway

 Total
 \$16,175,760
 Previous Funding
 \$3,741,680

 Current TYP Funding
 \$16,175,760

 Future Funding Required
 \$0

 Total Project Cost
 \$19,917,440

Strategy TIER 2



12/27/2021

**HOOKSETT (43851)** 

Route/Road HACKETT HILL RD./NH 3A

Category INDIVIDUAL PROJECTS

Scope RECONSTRUCTION OF HACKETT HILL RD/NH 3A

Strategy TIER 2

INTERSECTION

Phase	Year	Funding	Program
Preliminary Engineering	2026	1,250,000	SAH *
Right of Way	2026	50,000	SAH *
Construction	2026	2,700,000	Other Fed Aid

\$4,000,000 **Previous Funding** \$0 **Current TYP Funding** \$4,000,000 **Future Funding Required Total Project Cost** \$4,000,000

**Comments** None

**JACKSON (40808)** 

Route/Road VALLEY CROSS ROAD OVER WILDCAT BROOK

Category BRIDGES

Scope BRIDGE REHABILITATION-VALLEY CROSS RD OVER

Total

Strategy TIER 5

WILDCAT BROOK-BR. #153/066

Phase	Year	Funding	Program	
Construction	2023	612,174	SAB *	
	Total	\$612,174	Previous Funding	\$698,718
			Current TYP Funding	\$612,174
			Future Funding Required	\$0
			Total Project Cost	\$1,310,892



12/27/2021

\$15,070,222

**JAFFREY (16307)** 

Route/Road US 202 Category INDIVIDUAL PROJECTS

Scope RECONFIGURE "DOG-LEG" INTERSECTION OF US

202, NH 124, AND NH 137

Strategy TIER 2

Phase	Year	Funding	Program	
Construction	2023	3,513,622	Bridg-T1-2-Rehab-Rcn	
Construction	2023	5,088,600	None-Highway	
	Total	\$8,602,222	Previous Funding	\$6,468,000
			Current TYP Funding	\$8,602,222
			Future Funding Required	\$0

Comments Southwest Region Planning Commission priority project for the 2015-2024 Ten Year Plan

**JAFFREY (41401)** 

Route/Road NUTTING ROAD OVER CONTOOCOOK RIVER Category BRIDGES

Scope BRIDGE REHABILITATION-NUTTING ROAD OVER

CONTOOCOOK RIVER-BR. #159/094

Strategy TIER 5

**Total Project Cost** 

Phase	Year	Funding	Program	
Construction	2023	482,286	SAB *	
	Total	\$482,286	Previous Funding	\$546,650
			Current TYP Funding	\$482,286
			Future Funding Required	\$0
			Total Project Cost	\$1,028,936

**Comments** None

**JAFFREY (42512)** 

Route/Road STRATTON RD PETERBOROUGH ST Category MANDATED FEDERAL

Scope CONSTRUCT AND RECONSTRUCT SIDEWALKS,

CROSSWALKS AND BIKE LANES ON STRATTON RD.

AND PETERBOROUGH ST.

Phase	Year	Funding	Program	
Construction	2024	697,448	TA *	
	Total	\$697.448	Previous Funding	\$132.850

otal \$697,448 Previous Funding \$132,850

Current TYP Funding \$697,448

Future Funding Required \$0

Strategy TIER 2

Total Project Cost \$830,298



12/27/2021

#### **JEFFERSON - RANDOLPH (13602C)**

Route/Road US 2

Category INDIVIDUAL PROJECTS

Scope IMPROVEMENTS FROM NH 115 TO JEFFERSON/RANDOLPH TOWNLINE. Strategy TIER 2

Phase	Year	Funding	Program	
Construction	2024	14,941,335	Other Fed Aid	
	Total	\$14,941,335	Previous Funding	\$1,804,401
			Current TYP Funding	\$14,941,335
			Future Funding Required	\$0
			Total Project Cost	\$16,745,736

Comments None

#### **JEFFERSON (42558)**

Route/Road US ROUTE 2

Category RED LIST BRIDGES

**Previous Funding** 

Strategy TIER 2

Scope REPLCMT OF 13' JACK ARCH BRIDGE AT PRICILLA

BK. 140/097 AND 48" CMP/4X4 CONC BOX JUST TO

Total

THE SOUTH

Construction 2023 2,300,047	CRDR *

\$2,300,047

**Current TYP Funding** \$2,300,047 **Future Funding Required Total Project Cost** \$2,936,397

**Comments** None

\$636,350



12/27/2021

#### **JEFFERSON-RANDOLPH (13602D)**

Route/Road US 2

Category INDIVIDUAL PROJECTS

Scope IMPROVEMENTS ON US 2 FROM NH115 TO

JEFFERSON/RANDOLPH TOWNLINE

Strategy TIER 2

Phase	Year	Funding	Program	
Preliminary Engineering	2023	500,000	None-Other	
Preliminary Engineering	2024	500,000	None-Other	
Right of Way	2025	1,000,000	None-Other	
Construction	2027	8,000,000	None-Other	

\$10,000,000 **Previous Funding** \$0 **Current TYP Funding** \$10,000,000 **Future Funding Required** \$0 **Total Project Cost** \$10,000,000

Comments Phase II of Jefferson Randolph (13602C)

**KEENE (40568)** 

Route/Road DILLANT-HOPKINS AIRPORT

Category AIRPORT

Strategy ALL TIERS

Scope PRESERVATION, MODERNIZATION, AND/OR

EXPANSION OF AIRPORT FACILITIES; PLANNING

Total

STUDIES.

Phase	Year	Funding	Program	
Other	2023	1,130,800	Airport Improvement	
Other	2024	921,750	Airport Improvement	
Other	2025	442,516	Airport Improvement	
Other	2026	432,571	Airport Improvement	
Other	2027	3,319,942	Airport Improvement	
Other	2028	1,122,771	Airport Improvement	
Other	2029	202,209	Airport Improvement	
Other	2030	207,871	Airport Improvement	
Other	2031	1,795,007	Airport Improvement	
Other	2032	11,371,823	Airport Improvement	
	Total	\$20,947,261	Previous Funding	\$0

**Previous Funding** \$0 **Current TYP Funding** \$20,947,261 **Future Funding Required** \$0 **Total Project Cost** \$20,947,261



12/27/2021

**KEENE (40653)** 

Route/Road GEORGE STREET OVER BEAVER BROOK

Category BRIDGES

Scope BRIDGE REPLACEMENT-GEORGE STREET OVER

Strategy TIER 5

BEAVER BROOK-BR. #142/072

Phase	Year	Funding	Program
Preliminary Engineering	2023	92,342	SAB *
Right of Way	2023	5,432	SAB *
Construction	2023	308,747	SAB *
Construction	2025	381,051	SAB *

Total \$787,572

**Previous Funding** \$0 **Current TYP Funding** \$787,572 **Future Funding Required** \$0

**Total Project Cost** \$787,572

**Comments** None

**KEENE (40666)** 

Route/Road NH 10 (WINCHESTER STREET)

Category INDIVIDUAL PROJECTS

Strategy TIER 5

Scope RECONSTRUCT WINCHESTER ST FROM NH 101 TO SWANZEY TOWN LINE INCLUDE ASH SWAMP BRK

**BRIDGE REPLACEMENT** 

Phase	Year	Funding	Program
Preliminary Engineering	2023	185,040	MOBRR *
Preliminary Engineering	2023	349,051	None-Highway
Right of Way	2024	52,839	MOBRR *
Right of Way	2024	563,517	None-Highway
Construction	2025	907,122	MOBRR *
Construction	2025	3,018,801	None-Highway
Construction	2026	2,107,705	None-Highway

**Total** \$7,184,075

**Previous Funding** \$424,948 **Current TYP Funding** \$7,184,075 **Future Funding Required** \$0

> **Total Project Cost** \$7,609,023

Comments Southwest Region Planning Commission priority project for the 2017-2026 TYP



12/27/2021

**KEENE (41590)** 

Route/Road SWANZEY FACTORY RD/NH 101

Category INDIVIDUAL PROJECTS

Scope RECONSTRUCTION OF NH 101 FROM 0.4 MI EAST OF OPTICAL AVE TO MARLBOROUGH TOWNLINE. Strategy TIER 2

Phase	Year	Funding	Program
Preliminary Engineering	2024	179,252	None-Highway
Right of Way	2024	160,908	None-Highway
Construction	2027	2,995,015	Other Fed Aid
Construction	2029	2,186,622	Other Fed Aid

\$5,521,797

**Previous Funding** \$226,160 **Current TYP Funding** \$5,521,797 **Future Funding Required** \$0 **Total Project Cost** \$5,747,957

**Comments** None

**KEENE (42515)** 

Route/Road MARLBORO ST CHESHIRE RAIL TRAIL

Category MANDATED FEDERAL

Scope IMPROVE. MARLBORO ST. AND CONSTRUCT TRAIL

Total

TO CHESHIRE RAIL TRAIL

Strategy TIER 6

Phase	Year	Funding	Program	
Construction	2024	631,957	TA *	
	Total	\$631,957	Previous Funding	\$0
			Current TYP Funding	\$631,957
			Future Funding Required	\$0
			Total Project Cost	\$631,957



12/27/2021

**KEENE (43543)** 

Route/Road WEST ST.

Category INDIVIDUAL PROJECTS

Scope CORRIDOR IMPROVEMENTS TO WEST ST. FROM INTERSECTION OF NH 9/10/12 TO SCHOOL STREET

Strategy TIER 5

Phase	Year	Funding	Program
Preliminary Engineering	2027	785,275	None-Highway
Right of Way	2030	318,042	None-Highway
Construction	2032	6,007,662	None-Highway

 \$7,110,979
 Previous Funding
 \$0

 Current TYP Funding
 \$7,110,979

 Future Funding Required
 \$0

 Total Project Cost
 \$7,110,979

Comments Southwest Region Planning Commission priority project for the 2023-2032 Ten Year Plan

**Total** 

Total

**KEENE (43737)** 

Route/Road N/A RAIL TRAIL

Category MANDATED FEDERAL

Scope CONST. 4,100 LF OF RAIL TRAIL FROM EASTMAN

Strategy TIER 2

**AVENUE TO THE** 

NORTHERN SIDE OF NH ROUTE 101.

Year	Funding	Program	
2023	39,146	TA *	
2024	30,182	TA *	
2025	31,027	TA *	
2027	315,086	TA *	
2028	323,908	TA *	
	2023 2024 2025 2027	2023     39,146       2024     30,182       2025     31,027       2027     315,086	2023 39,146 TA * 2024 30,182 TA * 2025 31,027 TA * 2027 315,086 TA *

\$739,349

Previous Funding \$0
Current TYP Funding \$739,349
Future Funding Required \$0
Total Project Cost \$739,349



12/27/2021

**KENSINGTON (42610)** 

Route/Road NH107/NH150 Category INDIVIDUAL PROJECTS

Scope INTERSECTION RE-ALIGNMENT AND UPGRADES

Strategy TIER 3

Phase	Year	Funding	Program	
Preliminary Engineering	2025	378,861	None-Other	
Right of Way	2028	205,792	None-Other	
Construction	2030	1,884,808	None-Other	
				_

Total \$2,469,461 **Previous Funding** \$0 **Current TYP Funding** \$2,469,461 **Future Funding Required Total Project Cost** \$2,469,461

Comments Rockingham Planning Commission priority project for the 2021-2030 Ten Year Plan

**LACONIA (24181)** 

Route/Road CENTENARY AVENUE

Category RED LIST BRIDGES

Strategy TIER 4

Scope BRIDGE REHABILITATION, CENTENARY AV OVER

NH RR, BR.NO.126/163, RED LIST. OWNERSHIP

TRANSFER TO CITY

Phase	Year	Funding	Program	
Preliminary Engineering	2023	82,500	Bridg-T3-4-Rehab-Rcn	
Construction	2025	348,739	Bridg-T3-4-Rehab-Rcn	
Construction	2026	1,000,000	Bridg-T3-4-Rehab-Rcn	

**Total** \$1,431,239 **Previous Funding** \$0

**Current TYP Funding** \$1,431,239 **Future Funding Required** \$0 **Total Project Cost** \$1,431,239



12/27/2021

**LACONIA (26706)** 

Route/Road ACADEMY STREET OVER DURKEE BROOK

Category BRIDGES

Scope BRIDGE REPLACEMENT-ACADEMY ST OVER

Strategy TIER 5

DURKEE BROOK-BR. #121/037

Phase	Year	Funding	Program
Preliminary Engineering	2023	209,162	SAB *
Right of Way	2023	10,000	SAB *
Construction	2023	571,640	SAB *

\$790,802

 Previous Funding
 \$0

 Current TYP Funding
 \$790,802

 Future Funding Required
 \$0

 Total Project Cost
 \$790,802

**Comments** None

**LACONIA (41469)** 

Route/Road US 3 AND NH 11

Category BRIDGES

Scope ADDRESS BRIDGE CARRYING US 3 AND NH 11

OVER MILE HILL ROAD IN THE CITY OF LACONIA

Total

Strategy TIER 2

(121/028)

Phase	Year	Funding	Program
Preliminary Engineering	2023	339,240	Bridg-T1-2-Rehab-Rcn
Preliminary Engineering	2026	245,694	Bridg-T1-2-Rehab-Rcn
Right of Way	2026	61,424	Bridg-T1-2-Rehab-Rcn
Construction	2027	3,157,172	Bridg-T1-2-Rehab-Rcn

 Total
 \$3,803,530
 Previous Funding
 \$0

 Current TYP Funding
 \$3,803,530

 Future Funding Required
 \$0

 Total Project Cost
 \$3,803,530



12/27/2021

**LACONIA (43731)** 

Route/Road ELM STREET

Category MANDATED FEDERAL

Scope CONST. 4,300LF OF SIDEWALK ON ELM ST. AND 8'

Strategy TIER 5

Opc	CONST. 4,300EL OF SIDEWALK ON ELWIST. AND 0
	WIDE MULIT-USE PATH ON THE OTHER SIDE OF
	ELM ST.

Year	Funding	Program
2023	89,950	TA *
2025	40,739	TA *
2029	682,455	TA *
2029	3,246,668	NON-PAR (other)
2031	721,208	TA *
	2025 2029 2029	2023 89,950 2025 40,739 2029 682,455 2029 3,246,668

Total \$4,781,021 Previous Funding \$0

Current TYP Funding \$4,781,021

Future Funding Required \$0

Total Project Cost \$4,781,021

Comments None

**LACONIA (43845)** 

Route/Road US3/WEIRS BLVD

Category BRIDGES

Scope THE PURPOSE OF THIS PROJECT IS TO REPLACE,

AND IMPROVE, A MUNI RED-LISTED BRIDGE

**Total** 

(LACONIA 135/128)

Strategy TIER 5

	Funding	Program	
2023	325,000	MOBRR *	
2024	51,400	MOBRR *	
2026	2,463,896	MOBRR *	
	2024	2024 51,400	2024 51,400 MOBRR *

\$2,840,296

Previous Funding \$0
Current TYP Funding \$2,840,296
Future Funding Required \$0
Total Project Cost \$2,840,296



12/27/2021

**LANCASTER (22192)** 

Route/Road MOUNT ORNE ROAD

Category BRIDGES

Scope MOUNT ORNE ROAD OVER CONNECTICUT RIVER;

Strategy TIER 5

MOUNT ORNE COVERED BRIDGE #039/105

Phase	Year	Funding	Program	
Preliminary Engineering	2023	23,604	SAB *	
Construction	2025	354,112	SAB *	
	Total	\$377,716	Previous Funding	\$0

**Previous Funding** \$0 **Current TYP Funding** \$377,716 **Future Funding Required** \$0 **Total Project Cost** \$377,716

Comments None

**LEBANON, NH - HARTFORD, VT (16148)** 

Route/Road I-89 NB & SB

Category BRIDGES

Strategy TIER 1

Scope SUPERSTRUCTURE REPLACE & WIDENING, I-89 NB

& SB OVER CONNECTICUT RIVER (BR NO 044/103 &

**Total** 

044/104)

Phase	Year	Funding	Program
Construction	2023	369,105	NON-PAR (dot)
Construction	2023	1,866,547	Bridg-HIB-Rehab-Rcn
Construction	2023	3,726,391	NON-PAR (Vermont)

\$5,962,043

**Previous Funding** \$46,203,351 **Current TYP Funding** \$5,962,043 **Future Funding Required** \$0 \$52,165,394 **Total Project Cost** 



12/27/2021

**LEBANON (13558A)** 

Route/Road NH 12A Category RED LIST BRIDGES

**Scope** NH 12A BRIDGE REPLACEMENT OVER B&M RR

BRIDGE# 062/117 (MOBRR-221)

Strategy TIER 5

Phase	Year	Funding	Program	
Construction	2023	3,084,000	MOBRR *	
Construction	2025	4,345,496	MOBRR *	
	Total	\$7,429,496	Previous Funding	\$860,000

Current TYP Funding \$7,429,496
Future Funding Required \$0

Total Project Cost \$8,289,496

**Comments** None

**LEBANON (24221)** 

Route/Road TRUES BROOK RD OVER BLOODS BROOK

Category RED LIST BRIDGES

Scope BRIDGE REPLACEMENT-TRUES BROOK RD OVER

BLOODS BROOK-BR. #066/059

Strategy TIER 5

Phase	Year	Funding	Program	
Construction	2023	1,766,789	SAB *	
	Total	\$1,766,789	Previous Funding	\$1,123,277
			Current TYP Funding	\$1,766,789
			Future Funding Required	\$0
			Total Project Cost	\$2,890,066



12/27/2021

**LEBANON (24222)** 

Route/Road NH 120 OVER NHRR (ABD)

Category BRIDGES

Scope BRIDGE REPLACEMENT NH 120 OVER NHRR (ABD)

**Total** 

Strategy TIER 5

-BR. #121/117

Phase	Year	Funding	Program
Preliminary Engineering	2023	208,812	SAB *
Right of Way	2023	5,000	SAB *
Construction	2023	1,283,832	MOBIL

\$1,497,644	Previous Funding	\$0
	<b>Current TYP Funding</b>	\$1,497,644
	Future Funding Required	\$0
	Total Project Cost	\$1,497,644

**Comments** None

**LEBANON (29612)** 

Route/Road 189 Category INDIVIDUAL PROJECTS

Scope EXIT 18 / NH 120 IMPROVEMENTS

Strategy TIER 2

Phase	Year	Funding	Program	
Preliminary Engineering	2023	282,700	None-Highway	
Right of Way	2023	791,560	None-Highway	
Construction	2024	1,792,517	Bridg-T1-2-Main-Pres	
Construction	2024	7,090,795	None-Highway	
Construction	2025	3,585,034	None-Highway	
Construction	2026	2,456,943	None-Highway	
	Total	\$15,999,550	Previous Funding	\$2,134,032

**Current TYP Funding** \$15,999,550 **Future Funding Required** \$0 **Total Project Cost** \$18,133,581

Comments Upper Valley Lake Sunapee Regional Planning Commission priority project for the 2015-2024 Ten Year Plan



12/27/2021

**LEBANON (40564)** 

Route/Road LEBANON MUNICIPAL AIRPORT

Category AIRPORT

**Scope** PRESERVATION, MODERNIZATION, AND/OR EXPANSION OF AIRPORT FACILITIES; PLANNING

Strategy ALL TIERS

STUDIES.

Phase	Year	Funding	Program	
Other	2023	1,133,656	Airport Improvement	
Other	2024	7,162,647	Airport Improvement	
Other	2025	1,207,082	Airport Improvement	
Other	2026	1,240,880	Airport Improvement	
Other	2027	1,275,625	Airport Improvement	
Other	2028	1,311,343	Airport Improvement	
Other	2029	1,348,060	Airport Improvement	
Other	2030	1,385,806	Airport Improvement	
Other	2031	1,424,608	Airport Improvement	
Other	2032	1,464,497	Airport Improvement	
	Total	\$18,954,205	Previous Funding	

\$0	Previous Funding
\$18,954,205	<b>Current TYP Funding</b>
\$0	Future Funding Required
\$18.954.205	Total Project Cost

Comments None

**LEBANON (40794)** 

Route/Road US 4 (MECHANIC ST)

Category INDIVIDUAL PROJECTS

Scope RECONSTRUCT MECHANIC ST / HIGH ST / MASCOMA ST INTERSECTION

Strategy TIER 2

Phase	Year	Funding	Program	
Construction	2023	2,563,230	Other Fed Aid	
	Total	\$2,563,230	Previous Funding	\$413,580
			Current TYP Funding	\$2,563,230
			Future Funding Required	\$0
			Total Project Cost	\$2,976,810



12/27/2021

**LEBANON (41366)** 

Route/Road LAHAYE DRIVE

Category MANDATED FEDERAL

Scope CONSTRUCT BICYCLE AND PEDESTRIAN

IMPROVEMENTS ALONG LAHAYE DR FROM NH RTE

120 TO MOUNT SUPPORT RD

Strategy TIER 5

Phase	Year	Funding	Program	
Construction	2026	759,419	TA *	
	Total	\$759,419	Previous Funding	\$97,818
			Current TYP Funding	\$759,419
			<b>Future Funding Required</b>	\$0
			Total Project Cost	\$857,237

Comments None

**LEBANON (42604)** 

Route/Road US4/MECHANIC ST/SLAYTON HILL RD Category INDIVIDUAL PROJECTS

Scope INTERSECTION IMPROVEMENT

Strategy TIER 5

Phase	Year	Funding	Program	
Preliminary Engineering	2025	344,419	None-Other	
Right of Way	2027	242,651	None-Other	
Construction	2029	4,125,661	None-Other	
	Total	\$4,712,731	Previous Funding	\$0

Previous Funding \$0
Current TYP Funding \$4,712,731
Future Funding Required \$0
Total Project Cost \$4,712,731

Comments Upper Valley Lake Sunapee Regional Planning Commission priority project for the 2021-2030 Ten Year Plan



12/27/2021

**LEBANON (43437)** 

Route/Road I-89, NH 10 SB

Category BRIDGES

Scope ADDRESS BRIDGE (099/111) CARRYING I-89, NH 10 SB RAMP OVER MASCOMA RIVER IN THE TOWN OF

Strategy TIER 1

<b>LEBANO</b>	Ν
---------------	---

Phase	Year	Funding	Program	
Preliminary Engineering	2025	116,246	Bridg-T1-2-Rehab-Rcn	
Preliminary Engineering	2026	59,751	Bridg-T1-2-Rehab-Rcn	
Preliminary Engineering	2028	63,143	Bridg-T1-2-Rehab-Rcn	
Preliminary Engineering	2029	129,823	Bridg-T1-2-Rehab-Rcn	
Preliminary Engineering	2030	66,729	Bridg-T1-2-Rehab-Rcn	
Right of Way	2029	6,491	Bridg-T1-2-Rehab-Rcn	
Construction	2030	2,135,327	Bridg-T1-2-Rehab-Rcn	

\$2,577,511	Previous Funding	\$0
	<b>Current TYP Funding</b>	\$2,577,511
	Future Funding Required	\$0
	Total Project Cost	\$2.577.511

**Comments** None

LEE (41322)

Route/Road NH ROUTE 125

Category RED LIST BRIDGES

Scope BRIDGE REPLACEMENT OF CULVERT CARRYING

Total

Strategy TIER 4

2.112.02.112.12.102.112.11.01
NH 125 OVER LITTLE RIVER BR NO 073/084

Phase	Year	Funding	Program	
Construction	2023	1,696,200	Bridg-T1-2-Rehab-Rcn	
	Total	\$1,696,200	Previous Funding	\$566,500
			Current TYP Funding	\$1,696,200
			Future Funding Required	\$0
			Total Project Cost	\$2,262,700

12/27/2021

LEE (42876)

Route/Road RTE 125

Category MANDATED FEDERAL

Scope CONSTRUCT UP TO AN 80 SPACE PARK AND RIDE LOT NEAR THE JUNCTION OF US4 AND NH125.

Strategy TIER 4

Phase	Year	Funding	Program	
Construction 2024	2024	819,008	CMAQ *	
	Total	\$819,008	Previous Funding	\$220,000
			Current TYP Funding	\$819,008
			Future Funding Required	\$0
			Total Project Cost	\$1,039,008

Comments None

#### LEE-BARRINGTON/PLAISTOW (43056)

Route/Road NH 125

Category PRESERVATION & MAINTENANCE

Scope PAVEMENT PRESERVATION

Strategy TIER 2

Phase	Year	Funding	Program	
Construction	2023	2,600,840	Pave-T2-Resurf	
	Total	\$2,600,840	Previous Funding	\$77,000
			Current TYP Funding	\$2,600,840
			<b>Future Funding Required</b>	\$0
			Total Project Cost	\$2.677.840



12/27/2021

#### **LITTLETON, NH - WATERFORD, VT (27711)**

Route/Road NH ROUTE 18

Category RED LIST BRIDGES

Scope DECK REPLACEMENT AND PAINTING OF RED LIST

BRIDGE CARRYING NH 18 OVER CONNECTICUT

RIVER (109/134)

Strategy TIER 3

Phase	Year	Funding	Program
Preliminary Engineering	2023	101,772	NON-PAR (Vermont)
Preliminary Engineering	2023	129,364	Bridg-T3-4-Rehab-Rcn
Construction	2025	1,448,499	NON-PAR (Vermont)
Construction	2025	3,186,697	Bridg-T3-4-Rehab-Rcn

 Total
 \$4,866,331
 Previous Funding
 \$704,314

 Current TYP Funding
 \$4,866,331

 Future Funding Required
 \$0

 Total Project Cost
 \$5,570,645

**Comments** None

**LITTLETON (41362)** 

Route/Road COTTAGE STREET, MILL STREET, SOUTH STREET,

**MEADOW STREET** 

Scope CONST SIDEWALKS ALONG COTTAGE ST, MILL ST,

SOUTH ST, MEADOW ST, MT. EUSTIS RD,

**BRONSON ST** 

Category MANDATED FEDERAL

Strategy TIER 2

**Total Project Cost** 

Phase	Year	Funding	Program	
Construction	2023	863,520	TA *	
	Total	\$863,520	Previous Funding	\$205,786
			Current TYP Funding	\$863,520
			Future Funding Required	\$0

**Comments** None

\$1,069,306



12/27/2021

**LITTLETON (43844)** 

Route/Road US 302 Category INDIVIDUAL PROJECTS

Scope PEDESTRIAN IMPROVEMENTS ALONG ROUTE 302 IN LITTLETON.

Total

Strategy TIER 2

Phase	Year	Funding	Program
Preliminary Engineering	2025	369,874	Other Fed Aid
Right of Way	2028	22,961	Other Fed Aid
Construction	2030	4,246,390	Other Fed Aid

\$4,639,225

Previous Funding \$0
Current TYP Funding \$4,639,225
Future Funding Required \$0
Total Project Cost \$4,639,225

**Comments** None

**LONDONDERRY (41593)** 

Route/Road NH28/NH128 Category INDIVIDUAL PROJECTS

Scope SAFETY & OPERATIONAL IMPROVEMENTS AT THE INTERSECTION OF NH 28/NH 128

Strategy TIER 2

Phase	Year	Funding	Program
Preliminary Engineering	2023	611,866	None-Highway
Preliminary Engineering	2026	194,734	None-Highway
Right of Way	2026	249,189	None-Highway
Construction	2027	6,021,762	None-Highway

 Total
 \$7,077,551
 Previous Funding
 \$0

 Current TYP Funding
 \$7,077,551

 Future Funding Required
 \$0

 Total Project Cost
 \$7,077,551

Comments Southern New Hampshire Planning Commission priority project project for the 2019-2028 Ten year Plan



12/27/2021

**LONDONDERRY (41715)** 

Route/Road NH 28/STONEHENGE ROAD

Category INDIVIDUAL PROJECTS

Scope OPERATIONAL AND CAPACITY IMPROVEMENTS AT

THE INTERSECTION OF NH 28 & STONEHENGE

**ROAD** 

Strategy TIER 2

				110710
	Program	Funding	Year	Phase
	None-Highway	1,442,709	2023	Construction
\$315,600	Previous Funding	\$1,442,709	Total	
\$1,442,709	Current TYP Funding			
\$0	Future Funding Required			
\$1,758,309	Total Project Cost			

Comments Southern New Hampshire Planning Commission priority project for the 2019-2028 Ten Year Plan

**LONDONDERRY (42508)** 

Route/Road HARVEY RD. WEBSTER RD. GRENIER FIELD RD. Category MANDATED FEDERAL

Scope CONS

THE SIDE OF HARVEY RD. WEBSTER RD, AND

GRENIER FIELD RD.

ISTRUCT A 1 MILE MULTI-USE PATH ALONG	Strategy	TIER 5
SIDE OF HADVEY DO WERSTED DO AND		

Phase	Year	Funding	Program	
Construction	2024	211,357	NON-PAR (other)	
Construction	2024	460,235	TA *	
Construction	2025	434,550	TA *	
	Total	\$1,106,141	Previous Funding	\$179,995

**Current TYP Funding** \$1,106,141 **Future Funding Required** \$0 **Total Project Cost** \$1,286,136



12/27/2021

#### **LOUDON - CANTERBURY (29613C)**

Route/Road NH RTE 106

Category INDIVIDUAL PROJECTS

Scope NH 106 ROADWAY WIDENING (PHASE 3)

Strategy TIER 2

Phase	Year	Funding	Program	
Right of Way	2024	486,381	None-Highway	
Construction	2026	10,700,389	None-Highway	
Construction	2027	10,700,389	None-Highway	
	Total	\$21,887,159	Previous Funding	\$1,089,999
			Current TYP Funding	\$21,887,159
			<b>Future Funding Required</b>	\$0
			Total Project Cost	\$22,977,158

Comments None

#### **LOUDON (40632)**

Route/Road NH 106 AND SOUTH VILLAGE ROAD

Category INDIVIDUAL PROJECTS

Scope INTERSECTION IMPROVEMENTS

Strategy TIER 2

Phase	Year	Funding	Program	
Construction	2025	1,842,708	None-Highway	
	Total	\$1,842,708	Previous Funding	\$339,807
			Current TYP Funding	\$1,842,708
			Future Funding Required	\$0
			Total Project Cost	\$2.182.514

Comments Central New Hampshire Regional Planning Commission priority project for the 2017-2026 Ten Year Plan



12/27/2021

LYNDEBOROUGH (41435)

Route/Road NHRR Category RED LIST BRIDGES

Scope ADDRESS RED LIST BRIDGE CARRYING NHRR

OVER GLASS FACTORY ROAD IN THE TOWN OF

**Total** 

**Total** 

LYNDEBOROUGH (108/070)

Strategy TIER 6

Phase	Year	Funding	Program
Preliminary Engineering	2026	122,847	Bridg-T3-4-Rehab-Rcn
Preliminary Engineering	2027	126,287	Bridg-T3-4-Rehab-Rcn
Construction	2028	1,298,229	Bridg-T3-4-Rehab-Rcn

 \$1,547,363
 Previous Funding
 \$0

 Current TYP Funding
 \$1,547,363

 Future Funding Required
 \$0

 Total Project Cost
 \$1,547,363

Comments None

**MADBURY (41462)** 

Route/Road FRESHET ROAD OVER JOHNSON CREEK

Category BRIDGES

Scope BRIDGE REPLACEMENT-FRESHET ROAD OVER

JOHNSON CREEK-BR. #160/086

Strategy TIER 5

Phase	Year	Funding	Program
Preliminary Engineering	2025	165,229	SAB *
Right of Way	2025	5,901	SAB *
Construction	2026	587,223	SAB *
Construction	2027	786,109	SAB *

\$1,544,463

Previous Funding \$0
Current TYP Funding \$1,544,463
Future Funding Required \$0

Total Project Cost \$1,544,463



12/27/2021

**MADBURY (41596)** 

Route/Road MADBURY RD Category INDIVIDUAL PROJECTS

Scope PLANNING STUDY TO IDENTIFY POTENTIAL

INTERSECTION SAFETY IMPROVEMENTS TO THE

NH 155/MADBURY ROAD/TO

Strategy TIER 3

Phase	Year	Funding	Program	
Preliminary Engineering	2028	685,974	None-Highway	
	Total	\$685,974	Previous Funding	\$0
			Current TYP Funding	\$685,974
			<b>Future Funding Required</b>	\$0
			Total Project Cost	\$685.974

Comments Strafford Regional Planning Commission priority project for the 2019-2028 Ten Year Plan

**MANCHESTER (15837)** 

Route/Road US 3 (ELM STREET) Category BRIDGES

Scope BRIDGE REHABILITATION-US 3 (ELM ST) OVER

B&MRR-BR. #144/075

Strategy TIER 5

Phase	Year	Funding	Program	
Preliminary Engineering	2023	493,667	SAB *	
Right of Way	2024	29,506	SAB *	
Construction	2025	5,185,243	MOBIL	
	Total	\$5,708,415	Previous Funding	

Previous Funding \$0
Current TYP Funding \$5,708,415
Future Funding Required \$0
Total Project Cost \$5,708,415



12/27/2021

**MANCHESTER (16099)** 

Route/Road I-293 / FEE TPK

Category INDIVIDUAL PROJECTS

**Scope** PRELIMINARY ENGINEERING & ROW FOR

RECONSTRUCTION OF THE F.E. EVERETT

TURNPIKE AT EXITS 6 AND 7

Strategy TIER 1

Phase	Year	Funding	Program
Preliminary Engineering	2023	1,375,196	TPK *
Right of Way	2023	3,929,133	TPK *
Right of Way	2024	3,146,007	TPK *
Right of Way	2025	3,041,847	TPK *

\$11,492,183

Previous Funding \$8,859,789
Current TYP Funding \$11,492,183
Future Funding Required \$0

Total Project Cost \$20,351,972

Comments None

**MANCHESTER (16099A)** 

Route/Road RECONSTRUCT AND WIDENING OF EXIT 6

(AMOSKEAG)

Scope RECONSTRUCT AND WIDEN EXIT 6 (AMOSKEAG) IN

Total

Total

MANCHESTER.

Category INDIVIDUAL PROJECTS

Strategy TIER 1

Year	Funding	Program
2029	9,329,323	TPK *
2030	32,248,507	TPK *
2031	32,327,125	TPK *
2032	32,405,932	TPK *
	2029 2030 2031	2029 9,329,323 2030 32,248,507 2031 32,327,125

\$106,310,888 Previous Funding \$0

Current TYP Funding \$106,310,888

Future Funding Required \$0

Total Project Cost \$106,310,888



12/27/2021

**MANCHESTER (16099B)** 

Route/Road EXIT 7 FEE TURNPIKE

Category INDIVIDUAL PROJECTS

Scope RECONSTRUCT EXIT 7

Strategy TIER 1

Phase	Year	Funding	Program	
Construction	2027	16,438,406	TPK *	
Construction	2028	24,412,563	TPK *	
Construction	2029	12,236,039	TPK *	
	Total	\$53,087,007	Previous Funding	 \$0

Previous Funding \$0
Current TYP Funding \$53,087,007
Future Funding Required \$0
Total Project Cost \$53,087,007

**Comments** None

**MANCHESTER (24206)** 

Route/Road SALMON STREET WB OVER RD, BMRR,

MARRIMACK RIVER AND RAMP

Category BRIDGES

Scope BRIDGE REHAB-SALMON ST WB OVER RD, BMRR,

**Total** 

MERRIMACK RIVER, RAMP-BR. #106/072

Strategy TIER 5

Phase	Year	Funding	Program	
Preliminary Engineering	2023	205,600	MOBRR *	
Right of Way	2023	5,140	MOBRR *	
Construction	2028	4,425,781	MOBRR *	
Construction	2029	1,995,803	MOBRR *	

\$6,632,325

Previous Funding \$400,000
Current TYP Funding \$6,632,325
Future Funding Required \$0
Total Project Cost \$7,032,325



12/27/2021

**MANCHESTER (24212)** 

Route/Road SAMON ST EB OVER RD, BMRR, MERRIMACK RIVER

AND RAMP

Scope AMOSKEG EAST BND - SALMON ST OVER RD,RR,&

RIVER (BRG#107/072) AND ADJACENT RAMP "E"

**Total** 

(BRG#107/071)

Category BRIDGES

Strategy TIER 5

Phase	Year	Funding	Program
Preliminary Engineering	2024	219,684	SAB *
Construction	2024	6,273,559	MOBRR *
Construction	2025	5,360,597	MOBRR *

\$11,853,839

Previous Funding \$747,300
Current TYP Funding \$11,853,839
Future Funding Required \$0
Total Project Cost \$12,601,139

Comments None

**MANCHESTER (29811)** 

Route/Road SOUTH MANCHESTER RAIL TRAIL

Category MANDATED FEDERAL

Strategy TIER 6

**Previous Funding** 

Scope CONSTRUCT MULTI-USE PATH ALONG THE

ABANDONED RAIL CORRIDOR FROM GOLD ST. TO

**Total** 

PERIMETER ROAD

PhaseYearFundingProgramConstruction20241,643,782CMAQ \*

\$1,643,782

Current TYP Funding \$1,643,782 Future Funding Required \$0

Total Project Cost \$2,017,118

**Comments** None

\$373,336



12/27/2021

**MANCHESTER (40428)** 

Route/Road RAIL TRAIL Category MANDATED FEDERAL

Scope CONSTRUCT MULTI-USE PATH ALONG BAKER ST,

BROWN AVE, DUBISZ ST, AND SUNDIAL AVE.

(14-25TAP)

Strategy TIER 5

Phase	Year	Funding	Program	
Construction	2024	359,428	TA *	
Construction	2025	369,492	TA *	
	Total	\$728,920	Previous Funding	\$132,270

**Comments** None

**MANCHESTER (40563)** 

Route/Road MANCHESTER-BOSTON REGIONAL AIRPORT

Total

Category AIRPORT

**Scope** PRESERVATION, MODERNIZATION, AND/OR EXPANSION OF AIRPORT FACILITIES; PLANNING STUDIES.

Strategy ALL TIERS

Phase	Year	Funding	Program
Other	2023	17,190,444	Airport Improvement
Other	2024	16,908,544	Airport Improvement
Other	2025	814,780	Airport Improvement
Other	2026	16,472,688	Airport Improvement
Other	2027	8,036,438	Airport Improvement
Other	2028	5,638,774	Airport Improvement
Other	2029	5,796,659	Airport Improvement
Other	2030	5,958,966	Airport Improvement
Other	2031	6,125,817	Airport Improvement
Other	2032	6,297,340	Airport Improvement

\$89,240,450

Previous Funding \$0
Current TYP Funding \$89,240,450
Future Funding Required \$0
Total Project Cost \$89,240,450



12/27/2021

**MANCHESTER (41594)** 

Route/Road I-293 Category INDIVIDUAL PROJECTS

Scope OPERATIONAL IMPROVEMENTS AT THE I-293 EXIT 1 INTERCHANGE (SOUTH WILLOW ST.)

Strategy TIER 1

Phase	Year	Funding	Program
Preliminary Engineering	2024	179,252	None-Highway
Preliminary Engineering	2026	189,430	None-Highway
Right of Way	2026	64,753	None-Highway
Construction	2028	1,779,195	None-Highway

\$2,212,629 **Previous Funding** \$0 **Current TYP Funding** \$2,212,629 **Future Funding Required** \$0 **Total Project Cost** \$2,212,629

Comments Southern New Hampshire Planning Commission priority project for the 2019-2028 Ten Year Plan

Total

**MANCHESTER (41747)** 

Route/Road GRANITE ST & SOUTH WILLOW ST

Category MANDATED FEDERAL

Scope IMPLEMENT AN ADAPTIVE SIGNAL CONTROL

**Total** 

ST.SIGNAL PERFORMANCE

Strategy TIER 5 SYSTEM ON GRANITE ST &UPGRADE SO. WILLOW

Phase	Year	Funding	Program
Construction	2024	132,098	HSIP *
Construction	2025	923,418	CMAQ *
Construction	2026	446,717	CMAQ *

\$1,502,233

**Previous Funding** \$295,885 **Current TYP Funding** \$1,502,233 **Future Funding Required Total Project Cost** \$1,798,118



12/27/2021

**MANCHESTER (42509)** 

Route/Road PERIMETER RD. SOUTH WILLOW ST. HARVEY RD.

Category MANDATED FEDERAL

Scope CONST. ADA COMPLIANT PEDESTRIAN BICYCLE TRAIL ALONG PERIMETER RD., SOUTH WILLOW ST.

Strategy TIER 5

AND HARVEY RD.

Phase	Year	Funding	Program
Preliminary Engineering	2023	51,400	TA *
Construction	2026	514,481	TA *
Construction	2027	264,442	TA *
Construction	2028	135,923	TA *

\$966,246

Previous Funding \$125,000
Current TYP Funding \$966,246
Future Funding Required \$0

Total Project Cost \$1,091,246

Comments None

**MANCHESTER (42881)** 

Route/Road WILLOW STREET/WESTON ROAD

Category MANDATED FEDERAL

Strategy TIER 5

Scope CONSTRUCT A NORTHBOUND RIGHT TURN LANE

AND MODIFY LANE UTILIZATION AT WILLOW ST. &

**Total** 

WESTON RD INTER.

Phase	Year	Funding	Program	
Construction	2025	760,462	CMAQ *	
	Total	\$760,462	Previous Funding	\$300,000

Current TYP Funding \$760,462

Future Funding Required \$0

Total Project Cost \$1,060,462



12/27/2021

#### **MANCHESTER (42886)**

Route/Road RIVER RD/BICENTENNIAL DR

Category MANDATED FEDERAL

Scope CONSTRUCT A ROUNDABOUT AT ENTRANCE OF DERRYFIELD SCHOOL AT RIVER RD/BICENTENNIAL

**Total** 

**Total** 

Strategy TIER 5

RD INTERSECTION

Phase	Year	Funding	Program
Preliminary Engineering	2023	37,008	CMAQ *
Construction	2027	944,282	CMAQ *
Construction	2028	970,721	CMAQ *

\$1,952,011

Previous Funding \$84,000
Current TYP Funding \$1,952,011
Future Funding Required \$0

Total Project Cost \$2,036,011

**Comments** None

### **MANCHESTER (43730)**

Route/Road CANAL STREET

Category MANDATED FEDERAL

Scope CONST. 4,800 LF OF MULTI-USE PATH ALONG

Strategy TIER 5

CANAL STREET.

Phase	Year	Funding	Program
Preliminary Engineering	2024	79,259	TA *
Preliminary Engineering	2026	83,759	TA *
Construction	2030	311,806	TA *
Construction	2031	961,611	TA *

\$1,436,435

Previous Funding \$100,000
Current TYP Funding \$1,436,435
Future Funding Required \$0
Total Project Cost \$1,536,435



12/27/2021

**MANCHESTER (43850)** 

Route/Road EDDY RD/293

Category INDIVIDUAL PROJECTS

Scope EDDY RD/EXIT 6 SB ON-RAMP INTERSECTION

Strategy TIER 2

SAFETY IMPROVEMENTS (FED-AID)

Phase	Year	Funding	Program	
Preliminary Engineering	2023	350,000	Other Fed Aid	
Right of Way	2025	50,000	Other Fed Aid	
Construction	2026	2,100,000	Other Fed Aid	

\$2,500,000

**Previous Funding** \$0 \$2,500,000 **Current TYP Funding Future Funding Required Total Project Cost** \$2,500,000

**Comments** None

**MANCHESTER-HOOKSETT (42753)** 

Route/Road I-93 NB Category BRIDGES

Total

Scope ADDRESS PRESERVATION NEEDS ON 5 BRIDGES IN MANCHESTER & HOOKSETT ON I-93 NB.

Strategy TIER 1

Phase	Year	Funding	Program
Construction	2023	2,516,030	Bridg-T1-2-Main-Pres
Construction	2023	2,883,540	Bridg-HIB-Main-Pres
Construction	2024	2,964,279	Bridg-HIB-Main-Pres
Construction	2025	2,270,522	Bridg-HIB-Main-Pres

**Total** \$10,634,371 **Previous Funding** \$522,500 **Current TYP Funding** \$10,634,371 **Future Funding Required Total Project Cost** \$11,156,871



12/27/2021

### **MANCHESTER-HOOKSETT (43071)**

Route/Road I-93

Category INTERSTATE MAINTENANCE

Scope RESURFACING SB I-93 FROM I-293 SOUTHERLY TO

EXIT 6. INCLUDES INTERCHANGES 6, 7, 8, 9, 10,

AND I-293

Strategy TIER 1

AND I-Z	90			
Phase	Year	Funding	Program	
Construction	2023	1,696,200	Pave-T1-Resurf	
	Total	\$1,696,200	Previous Funding	\$3,862,485
			Current TYP Funding	\$1,696,200
			<b>Future Funding Required</b>	\$0
			Total Project Cost	\$5,558,685

Comments None

#### **MANCHESTER-HOOKSETT (43071A)**

Route/Road I-93

Category INTERSTATE MAINTENANCE

Scope RESURFACING NB I-93 FROM EXIT 6 NORTHERI Y

TO I-293. INCLUDES INTERCHANGES 6, 7, 8, 9, 10,

AND I-293

FROM EXIT 6 NORTHERLY	Strategy	TIER 1
TEDCHANCES 6 7 0 0 40		

Phase	Year	Funding	Program	
Preliminary Engineering	2023	56,540	Pave-T1-Resurf	
Construction	2024	2,789,910	Pave-T1-Resurf	
Construction	2025	3,107,030	Pave-T1-Resurf	
	Total	\$5,953,479	Previous Funding	\$55,000

**Current TYP Funding** \$5,953,479 **Future Funding Required Total Project Cost** \$6,008,479

**Comments** None

#### **MARLOW (40088)**

Route/Road NH 10, NH 123

Category BRIDGES

Scope ADDRESS BRIDGE CARRYING NH 10 & NH 123

OVER ASHUELOT RIVER (BR NO 116/091)

Strategy TIER 3

Phase	Year	Funding	Program	
Construction	2025	1,044,201	Bridg-T3-4-Rehab-Rcn	
	Total	\$1,044,201	Previous Funding	\$150,420
			Current TYP Funding	\$1,044,201

**Future Funding Required** \$0 **Total Project Cost** \$1,194,621



12/27/2021

**MEREDITH (43533)** 

Route/Road NH 25 Category INDIVIDUAL PROJECTS

Scope INTERSECTION IMPROVEMENTS FOR LAKER LANE,

TRUE RD, QUARRY RD AND PATRICIAN SHORE

CIRCLE WITH NH 25.

Strategy TIER 2

Phase	Year	Funding	Program
Preliminary Engineering	2027	505,148	None-Highway
Right of Way	2030	68,597	None-Highway
Construction	2032	2,247,271	None-Highway
	2002	2,271,211	

 Total
 \$2,821,016
 Previous Funding
 \$0

 Current TYP Funding
 \$2,821,016

 Future Funding Required
 \$0

 Total Project Cost
 \$2,821,016

Comments Lakes Region Planning Commission priority project for the 2023-2032 Ten Year Plan

**MERRIMACK (29174)** 

Route/Road US 3 OVER BABOOSIC BROOK

Category BRIDGES

Scope BRIDGE REPLACEMENT-US 3 OVER BABOOSIC

BROOK-BR. # 118/135

Strategy TIER 5

Phase	Year	Funding	Program
Preliminary Engineering	2024	484,638	SAB *
Right of Way	2024	53,456	SAB *
Construction	2025	2,000,000	NON-PAR (other)
Construction	2026	3,965,179	MOBIL

 Total
 \$6,503,273
 Previous Funding
 \$0

 Current TYP Funding
 \$6,503,273

 Future Funding Required
 \$0

 Total Project Cost
 \$6,503,273



12/27/2021

MERRIMACK (40300)

Route/Road PEDESTRIAN TRAIL FROM DW HIGHWAY TO

**EXISTING TRAIL** 

Category MANDATED FEDERAL

Scope CONSTRUCT PEDESTRIAN TRAIL IN THE TOWN OF

MERRIMACK FOR APPROXIMATLY 700LF.

(14-15TAP)

Strategy TIER 6

Phase	Year	Funding	Program	
Construction	2023	462,012	TA *	
Construction	2024	474,948	TA *	
	Total	\$936,960	Previous Funding	\$233,981
			Current TYP Funding	\$936,960

Future Funding Required \$0

Total Project Cost \$1,170,941

**Comments** None

**MERRIMACK (41588)** 

Route/Road DW HIGHWAY Category INDIVIDUAL PROJECTS

Scope SAFETY & CAPACITY IMPROVEMENTS TO THE US3/WIRE ROAD INTERSECTION

Strategy TIER 5

Phase	Year	Funding	Program
Preliminary Engineering	2027	93,421	None-Highway
Right of Way	2027	13,346	None-Highway
Construction	2027	1,007,608	None-Highway

 Total
 \$1,114,374
 Previous Funding
 \$0

 Current TYP Funding
 \$1,114,374

 Future Funding Required
 \$0

 Total Project Cost
 \$1,114,374

Comments Nashua Regional Planning Commission priority project for the 2019-2028 Ten Year Plan



12/27/2021

MERRIMACK (43541)

Route/Road WEST CHAMBERLAIN RD.

Category INDIVIDUAL PROJECTS

Scope REPLACEMENT PED BRIDGE OVER SOUHEGAN

Strategy TIER 5

RIVER.

Phase	Year	Funding	Program
Preliminary Engineering	2027	291,828	None-Other
Right of Way	2030	6,000	None-Other
Construction	2032	880,000	None-Other

 Total
 \$1,177,829
 Previous Funding
 \$0

 Current TYP Funding
 \$1,177,829

 Future Funding Required
 \$0

 Total Project Cost
 \$1,177,829

Comments Nashua Regional Planning Commission priority project for the 2023-2032 Ten Year Plan

**MERRIMACK (43733)** 

Route/Road US ROUTE 3

Category MANDATED FEDERAL

Scope CONST. 3,600 LF OF SIDEWALK ALONG THE CLASS

**Total** 

Strategy TIER 5

IV PORTION OF THE US ROUTE 3.

Year	Funding	Program
2023	59,418	TA *
2024	45,812	TA *
2026	48,413	TA *
2031	60,902	TA *
2032	1,394,495	TA *
	2023 2024 2026 2031	2023 59,418 2024 45,812 2026 48,413 2031 60,902

\$1,609,039

Previous Funding \$0
Current TYP Funding \$1,609,039
Future Funding Required \$0
Total Project Cost \$1,609,039



12/27/2021

**MERRIMACK (43759)** 

Route/Road FEET Category INDIVIDUAL PROJECTS

Scope EXIT 10 TOLL PLAZA REMOVAL

Strategy TIER 1

Phase	Year	Funding	Program	
Construction	2023	780,000	TPK *	
	Total	\$780,000	Previous Funding	\$20,000
			Current TYP Funding	\$780,000
			<b>Future Funding Required</b>	\$0
			Total Project Cost	\$800,000

Comments None

MILAN (40576)

Route/Road BERLIN REGIONAL AIRPORT Category AIRPORT

Strategy ALL TIERS

Scope	PRESERVATION, MODERNIZATION, AND/OR
	EXPANSION OF AIRPORT FACILITIES; PLANNING
	STUDIES.

Phase	Year	Funding	Program	
Other	2023	342,666	Airport Improvement	
Other	2025	362,124	Airport Improvement	
Other	2027	382,687	Airport Improvement	
Other	2028	655,672	Airport Improvement	
Other	2029	269,612	Airport Improvement	
Other	2030	1,108,645	Airport Improvement	
Other	2031	1,139,687	Airport Improvement	
Other	2032	5,960,505	Airport Improvement	
	Total	\$10,221,598	Previous Funding	\$0

\$10,221,598 **Previous Funding** \$0 **Current TYP Funding** \$10,221,598 **Future Funding Required** \$0 **Total Project Cost** \$10,221,598



12/27/2021

MILFORD (41587)

Route/Road BRIDGE STREET

Category INDIVIDUAL PROJECTS

Scope REHABILITATION OF THE SWING BRIDGE IN THE

Strategy TIER 5

TOWN OF MILFORD

Phase	Year	Funding	Program	
Preliminary Engineering	2024	116,246	None-Highway	
Right of Way	2025	5,975	None-Highway	
Construction	2025	717,007	None-Highway	
	Total	\$839,228	Previous Funding	\$60,500

\$839,228 **Previous Funding** \$60,500 **Current TYP Funding** \$839,228 **Future Funding Required Total Project Cost** \$899,728

Comments Nashua Regional Planning Commission priority project for the 2019-2028 Ten Year Plan

**Total** 

MILFORD (42470)

Route/Road NH 101A & NH 13

Category INDIVIDUAL PROJECTS

Scope IMPROVEMENTS TO THE OVAL AREA

Strategy TIER 2

Phase	Year	Funding	Program
Right of Way	2023	84,543	Ear-NH038
Construction	2023	428,557	Ear-NH038
Construction	2023	1,348,162	Ear-NH058

\$1,861,262 **Previous Funding** \$302,800 **Current TYP Funding** \$1,861,262 **Future Funding Required** \$0 **Total Project Cost** \$2,164,062



12/27/2021

**MILTON, NH-LEBANON, ME (40658)** 

Route/Road TOWNHOUSE ROAD OVER NORTHEAST POND

Category BRIDGES

Scope BRIDGE REPLACEMENT-TOWNHOUSE ROAD OVER

NORTHEAST POND-FORMERLY BR. #168/152 -

PROPOSED BR. #168/151

Strategy TIER 5

Phase	Year	Funding	Program	
Construction	2023	668,416	NON-PAR (other)	
Construction	2023	745,033	MOBRR *	
	Total	\$1,413,449	Previous Funding	\$194,54

Current TYP Funding \$1,413,449
Future Funding Required \$0

Total Project Cost \$1,607,993

**Comments** None

**MILTON (43551)** 

Route/Road DAWSON ST.

Category INDIVIDUAL PROJECTS

Scope CONSTRUCT SIDEWALKS ALONG SILVER & DAWSON STREETS.

Strategy TIER 5

Phase	Year	Funding	Program
Preliminary Engineering	2026	67,008	None-Other
Right of Way	2029	38,824	None-Other
Construction	2031	578,249	None-Other

 Total
 \$684,080
 Previous Funding
 \$0

 Current TYP Funding
 \$684,080

 Future Funding Required
 \$0

 Total Project Cost
 \$684,080

Comments Strafford Regional Planning Commission priority project for the 2023-2032 Ten Year Plan

Department of Transportation

# 2023 - 2032 Ten Year Plan

12/27/2021

**MILTON (43846)** 

Route/Road SILVER/DAWSON ST.

Category INDIVIDUAL PROJECTS

Scope ON SILVER ST AND DAWSON ST. CONSTRUCT 2,770 LINEAR FEET OF SIDEWALK

Strategy TIER 5

Phase	Year	Funding	Program
Preliminary Engineering	2023	60,000	Other Fed Aid
Right of Way	2024	32,896	Other Fed Aid
Construction	2026	489,955	Other Fed Aid

\$582,851

\$0	Previous Funding
\$582,851	<b>Current TYP Funding</b>
\$0	<b>Future Funding Required</b>
\$582,851	Total Project Cost

**Comments** None

**MOULTONBOROUGH (40639)** 

Route/Road NH 25 AND LAKE SHORE ROAD

Category INDIVIDUAL PROJECTS

Strategy TIER 2

Scope INTERSECTION IMPROVEMENTS ON NH 25

BETWEEN LAKE SHORE DRIVE (W) AND LAKE

Total

SHORE DRIVE (E)

Phase	Year	Funding	Program	
Construction	2025	1,894,303	None-Highway	
	Total	\$1,894,303	Previous Funding	\$568,739

**Current TYP Funding** \$1,894,303 **Future Funding Required** \$0 **Total Project Cost** \$2,463,042

Comments Lakes Region Planning Commission priority project for the 2017-2026 Ten Year Plan



12/27/2021

#### **MOULTONBOROUGH (41580)**

Route/Road NH 25 / WHITTIER HIGHWAY

Category INDIVIDUAL PROJECTS

Scope COMPLETE STREETS IMPROVEMENTS TO MOLTONBOROUGH CENTRAL VILLAGE.

Strategy TIER 2

Phase	Year	Funding	Program
Preliminary Engineering	2023	179,252	None-Highway
Preliminary Engineering	2025	94,715	None-Highway
Right of Way	2025	12,629	None-Highway
Construction	2027	1,312,559	None-Highway

\$1,599,155

**Previous Funding** \$0 **Current TYP Funding** \$1,599,155 **Future Funding Required** \$0 \$1,599,155 **Total Project Cost** 

Comments Lakes Region Planning Commission priority project for the 2019-2028 Ten Year Plan

Total

### **MOULTONBOROUGH (41581)**

Route/Road SHERIDAN RD AND NH 25

Category INDIVIDUAL PROJECTS

Scope INTERSECTION IMPROVEMENTS

Strategy TIER 2

Phase	Year	Funding	Program
Preliminary Engineering	2023	119,501	None-Highway
Preliminary Engineering	2025	63,143	None-Highway
Right of Way	2025	6,314	None-Highway
Construction	2027	563,860	None-Highway

\$752,819

**Current TYP Funding** \$752,819 **Future Funding Required** \$0 **Total Project Cost** 

**Previous Funding** 

\$752,819

Comments Lakes Region Planning Commission priority project for the 2019-2028 Ten Year Plan

**Total** 

\$0



12/27/2021

### **MOULTONBOROUGH (42602)**

Route/Road NH25/REDDING LANE

Category INDIVIDUAL PROJECTS

Scope INTERSECTION IMPROVEMENTS

Strategy TIER 2

Phase	Year	Funding	Program	
Preliminary Engineering	2025	119,501	None-Other	
Right of Way	2027	63,143	None-Other	
Construction	2029	533,832	None-Other	

 Total
 \$716,476
 Previous Funding
 \$0

 Current TYP Funding
 \$716,476

 Future Funding Required
 \$0

 Total Project Cost
 \$716,476

Comments Lakes Region Planning Commission priority project first added into 2021-2030 Ten Year Plan

Total

**NASHUA (10136A)** 

Route/Road NH 101A Category INDIVIDUAL PROJECTS

Scope WIDENING OF NH 101A FROM SOMERSET PKWY TO CELINA AVE

Strategy TIER 5

Phase	Year	Funding	Program
Preliminary Engineering	2023	1,696,200	Other Fed Aid
Right of Way	2023	4,873,810	Other Fed Aid
Right of Way	2024	2,208,190	Other Fed Aid
Construction	2025	580,409	NON-PAR (other)
Construction	2026	4,681,903	Other Fed Aid
Construction	2027	7,045,979	Other Fed Aid

\$21,086,492

Previous Funding \$1,641,216
Current TYP Funding \$21,086,492
Future Funding Required \$0

Total Project Cost \$22,727,708



12/27/2021

**NASHUA (16314)** 

Route/Road EAST HOLLIS STREET

Category INDIVIDUAL PROJECTS

Scope INTERSECTION IMPROVEMENTS AT EAST HOLLIS ST AND BRIDGE ST FROM C ST TO THE HUDSON

Strategy TIER 5

TOWN LINE.

Phase	Year	Funding	Program	
Construction	2024	2,780,000	Other Fed Aid	
	Total	\$2,780,000	Previous Funding	\$876,078
			Current TYP Funding	\$2,780,000
			Future Funding Required	\$0
			Total Project Cost	\$3,656,078

Comments None

**NASHUA (40561)** 

Route/Road BOIRE FIELD Category AIRPORT

Scope PRESERVATION, MODERNIZATION, AND/OR EXPANSION OF AIRPORT FACILITIES; PLANNING

Strategy ALL TIERS

STUDIES.

Phase	Year	Funding	Program	
Other	2023	4,574,600	Airport Improvement	
Other	2024	587,103	Airport Improvement	
Other	2025	4,345,496	Airport Improvement	
Other	2026	372,264	Airport Improvement	
Other	2027	401,822	Airport Improvement	
Other	2028	5,901,042	Airport Improvement	
Other	2029	1,752,478	Airport Improvement	
Other	2030	346,452	Airport Improvement	
Other	2031	5,128,591	Airport Improvement	
Other	2032	11,877,075	Airport Improvement	
	Total	\$35,286,921	Previous Funding	\$0

Previous Funding \$0
Current TYP Funding \$35,286,921
Future Funding Required \$0
Total Project Cost \$35,286,921



12/27/2021

**NASHUA (40660)** 

Route/Road EAST HOLLIS ST

Category INDIVIDUAL PROJECTS

Scope IMPROVEMENTS ALONG EAST HOLLIS STREET

FROM MAIN STREET EAST TO C STREET. (LIMIT OF

PROJECT 16314)

Strategy TIER 5

Phase	Year Fur	ding	Program
Right of Way	2024 2	12,149	None-Highway
Construction	2025 3,7	07,523	None-Highway

 Total
 \$3,919,672
 Previous Funding
 \$401,500

 Current TYP Funding
 \$3,919,672

 Future Funding Required
 \$0

 Total Project Cost
 \$4,321,172

Comments Nashua Regional Planning Commission priority project for the 2017-2026 Ten Year Plan

**NASHUA (41585)** 

Route/Road DW HIGHWAY Category INDIVIDUAL PROJECTS

Scope DW HIGHWAY PEDESTRIAN SAFETY

IMPROVEMENTS

Strategy TIER 5

Phase	Year	Funding	Program
Preliminary Engineering	2023	81,478	None-Highway
Preliminary Engineering	2025	28,702	None-Highway
Right of Way	2025	5,884	None-Highway
Construction	2027	407,471	None-Highway

 Total
 \$523,535
 Previous Funding
 \$0

 Current TYP Funding
 \$523,535

 Future Funding Required
 \$0

 Total Project Cost
 \$523,535

Comments Nashua Regional Planning Commission priority project for the 2019-2028 Ten Year Plan



12/27/2021

**NASHUA (41586)** 

Route/Road WALNUT ST/CHESTNUT ST/CENTRAL ST

Category INDIVIDUAL PROJECTS

Strategy TIER 5

Scope SAFETY, CAPACITY AND MULTIMODAL ACCESS

2025

IMPROVEMENTS TO THE WALNUT STREET OVAL

INTERSECTION

**Phase** Year **Funding Program** 2023 Preliminary Engineering 167,302 None-Highway Preliminary Engineering 2025 58,867 None-Highway Right of Way

58,867

\$2,507,110

None-Highway

Construction 2027 2,222,075 None-Highway

**Total** 

**Previous Funding** \$0 **Current TYP Funding** \$2,507,110 **Future Funding Required** \$0 **Total Project Cost** \$2,507,110

Comments Nashua Regional Planning Commission priority project for the 2019-2028 Ten Year Plan

**NASHUA (41742)** 

Route/Road HERRITAGE RAIL TRAIL EAST

Category MANDATED FEDERAL

Scope CONSTRUCT THE HERITAGE RAIL TRAIL EAST

Strategy TIER 6

Phase	Year	Funding	Program	
Construction	2023	1,347,540	CMAQ *	
	Total	\$1,347,540	Previous Funding	\$175,594
			Current TYP Funding	\$1,347,540
			Future Funding Required	\$0
			Total Project Cost	\$1,523,134



12/27/2021

**NASHUA (42516)** 

Route/Road LOCK STREET WHITNEY STREET

Category MANDATED FEDERAL

Scope UPGRADE SIDEWALKS TO ADA STANDARDS AND CREATE BICYCLE LANES ON LOCK STREET AND

Total

Strategy TIER 5

WHITNEY STREET.

Phase	Year	Funding	Program
Preliminary Engineering	2023	28,700	TA *
Right of Way	2023	25,700	TA *
Construction	2027	514,365	TA *
Construction	2028	528,765	TA *

\$1,097,530

Previous Funding \$50,000
Current TYP Funding \$1,097,530
Future Funding Required \$0
Total Project Cost \$1,147,530

**Comments** None

NASHUA (42594)

Route/Road FE EVERETT TURNPIKE

Category INDIVIDUAL PROJECTS

Scope REALIGN EXIT 5E SOUTHBOUND OFF RAMP AND

Strategy TIER 1

TURNPIKE SOUTHBOUND ON RAMP.

Phase	Year	Funding	Program	
Preliminary Engineering	2026	61,144	None-Other	
Construction	2030	1,054,217	None-Other	
	Total	\$1,115,362	Previous Funding	\$0
			Current TYP Funding	\$1,115,362
			<b>Future Funding Required</b>	\$0
			Total Project Cost	\$1,115,362

Comments Nashua Regional Planning Commission priority project for the 2021-2030 Ten Year Plan





12/27/2021

**NASHUA (42595)** 

Route/Road KINSLEY STREET

Category MANDATED FEDERAL

Scope PEDESTRIAN AND BICYCLE ACCESSIBILTY IMPROVEMENT PROJECT

Strategy TIER 6

Phase	Year	Funding	Program
Preliminary Engineering	2027	181,988	None-Other
Construction	2030	1,490,460	None-Other
Construction	2031	367,352	None-Other

\$2,039,800

**Previous Funding** \$0 **Current TYP Funding** \$2,039,800 **Future Funding Required** \$0 **Total Project Cost** \$2,039,800

Comments Nashua Regional Planning Commission priority project for the 2021-2030 Ten Year Plan

**Total** 

**NASHUA (42596)** 

Route/Road RTE 111/101A Category BRIDGES

Scope BRIDGE REHABILITATION OF 2 BRIDGES OWNED

Strategy TIER 2

BY BOTH NASHUA & HUDSON. BR #110/068 &

109/068.

Phase	Year	Funding	Program
Preliminary Engineering	2027	242,651	None-Bridge
Construction	2030	3,308,300	None-Bridge

\$3,550,951 **Total Previous Funding** \$0 **Current TYP Funding** \$3,550,951 **Future Funding Required** \$0 **Total Project Cost** \$3,550,951

Comments Nashua Regional Planning Commission priority project for the 2021-2030 Ten Year Plan



12/27/2021

**NASHUA (42717)** 

Route/Road BROAD STREET PARKWAY

Category INDIVIDUAL PROJECTS

Scope CONSTRUCT A NEW INTERCHANGE ALONG THE

BROAD STREET PARKWAY TO CONNECT TO

FRANKLIN ST AND FRONT ST

Strategy TIER 2

Phase	Year	Funding	Program
Preliminary Engineering	2026	137,978	None-Other
Right of Way	2027	27,596	None-Other
Construction	2028	1,352,196	None-Other

 Total
 \$1,517,771
 Previous Funding
 \$0

 Current TYP Funding
 \$1,517,771

 Future Funding Required
 \$0

 Total Project Cost
 \$1,517,771

Comments Nashua Regional Planning Commission priority project for the 2021-2030 Ten Year Plan

**NASHUA (42882)** 

Route/Road VARIOUS Category MANDATED FEDERAL

Scope INTERSECTION & ROADWAY IMPROVEMENTS AT

THE CANAL ST/FRANKLIN ST/MAIN ST

INTERSECTION.

Strategy TIER 5

	Program	Funding	Year	Phase
	CMAQ *	92,520	2023	Preliminary Engineering
	CMAQ *	25,700	2023	Right of Way
	CMAQ *	697,994	2026	Construction
	CMAQ *	717,537	2027	Construction
_	-	, , , , ,		

 Total
 \$1,533,751
 Previous Funding
 \$135,000

 Current TYP Funding
 \$1,533,751

 Future Funding Required
 \$0

Total Project Cost \$1,668,751

Comments Nashua Regional Planning Commission priority project for the 2023-2032 Ten Year Plan



12/27/2021

**NASHUA (43542)** 

**Phase** 

Route/Road VARIOUS Category TRANSIT

Scope VARIOUS BUS SHELTER IMPROVEMENTS WITHIN

Year

Strategy ALL TIERS

NTS SERVICE AREA.

			Total Project Cost	\$609,703
			Future Funding Required	\$0
			Current TYP Funding	\$609,703
	Total	\$609,703	Previous Funding	\$0
Construction	2032	495,000	None-Other	
Right of Way	2030	7,699	None-Other	
Preliminary Engineering	2027	107,004	None-Other	

**Funding** 

**Program** 

Comments Nashua Regional Planning Commission priority project for the 2023-2032 Ten Year Plan

**NASHUA (43545)** 

Route/Road CANAL ST. Category INDIVIDUAL PROJECTS

Scope STUDY AND IMPLEMENT COMPLETE STREETS IMPROVEMENTS ON CANAL ST FROM RR SQUARE

Strategy TIER 5

TO TAYLORS FALLS BRDG

Phase	Year	Funding	Program	
Preliminary Engineering	2027	344,419	None-Highway	
Right of Way	2030	31,181	None-Highway	
Construction	2032	1,977,072	None-Highway	

 Total
 \$2,352,671
 Previous Funding
 \$0

 Current TYP Funding
 \$2,352,671

 Future Funding Required
 \$0

 Total Project Cost
 \$2,352,671

Comments Nashua Regional Planning Commission priority project for the 2023-2032 Ten Year Plan



12/27/2021

**NASHUA (43546)** 

Route/Road VARIOUS Category INDIVIDUAL PROJECTS

Scope REGIONAL PROJECT TO IMPROVE SIGNAL COORDINATION, ADAPTIVE SIGNAL CONTROL &

FLASHING YELLOW SIGNALS

Strategy ALL TIERS

Phase	Year	Funding	Program
Preliminary Engineering	2027	202,496	None-Other
Construction	2032	1,147,483	None-Other

Total \$1,349,980 **Previous Funding** \$0 **Current TYP Funding** \$1,349,980 **Future Funding Required** \$0 **Total Project Cost** \$1,349,980

Strategy TIER 6

Comments Nashua Regional Planning Commission priority project for the 2023-2032 Ten Year Plan

**NASHUA (43727)** 

Route/Road SPRUCE STREET / RAIL WITH TRAIL Category MANDATED FEDERAL

Scope CONST. 10' MULTI-USE PATH & CONST. PATH

LINKING THE NASHUA RIVERWALK TO NASHUA HERITAGE TRAIL

Phase	Year	Funding	Program	
Preliminary Engineering	2023	51,400	TA *	
Preliminary Engineering	2024	39,629	TA *	
Preliminary Engineering	2025	40,739	TA *	
Right of Way	2026	33,504	TA *	
Construction	2029	664,257	TA *	
Construction	2030	682,856	TA *	
	Total	\$1,512,385	Previous Funding	\$0

**Previous Funding** \$0 **Current TYP Funding** \$1,512,385 **Future Funding Required** \$0 **Total Project Cost** \$1,512,385



12/27/2021

#### **NASHUA-MERRIMACK-BEDFORD (13761)**

Route/Road FE EVERETT TURNPIKE

Category INDIVIDUAL PROJECTS

Scope F.E.E.TURNPIKE WIDENING OF 2-LANE SECTIONS

FROM EXIT 8 (NASHUA) TO I-293 (BEDFORD).

Strategy TIER 1

Phase	Year	Funding	Program	
Preliminary Engineering	2023	6,168,000	TPK *	
	Total	\$6,168,000	Previous Funding	\$19,800,000
			Current TYP Funding	\$6,168,000
			<b>Future Funding Required</b>	\$0
			Total Project Cost	\$25,968,000

Comments None

### NASHUA-MERRIMACK-BEDFORD (13761A)

Route/Road FE EVERETT TURNPIKE

Category INDIVIDUAL PROJECTS

Scope FE EVERETT TURNPIKE WIDENING OF A 2-LANE

SECTION FROM EXIT 8 (NASHUA) TO EXIT 10

Total

(MERRIMACK).

Strategy TIER 1

Phase	Year	Funding	Program
Construction	2023	5,140,000	TPK *
Construction	2024	15,851,760	TPK *
Construction	2025	9,500,837	TPK *

\$30,492,597

**Previous Funding** \$0 **Current TYP Funding** \$30,492,597 **Future Funding Required** \$0 **Total Project Cost** \$30,492,597



12/27/2021

#### **NASHUA-MERRIMACK-BEDFORD (13761B)**

Route/Road FE EVERETT TURNPIKE

Category BRIDGES

Strategy TIER 1

Scope REPLACE WIRE ROAD AND BABOOSIC LAKE ROAD

BRIDGES OVER THE FE EVERETT TURNPIKE

(MERRIMACK).

**Phase** Year **Funding Program** Construction 2024 TPK \* 4,227,136 2025 Construction TPK \* 6,518,244 2026 TPK \* Construction 2,027,722

Total \$12,773,102 Previous Funding \$0

Current TYP Funding \$12,773,102 Future Funding Required \$0

Total Project Cost \$12,773,102

Comments None

#### **NASHUA-MERRIMACK-BEDFORD (13761C)**

Route/Road FE EVERETT TURNPIKE

Category INDIVIDUAL PROJECTS

Strategy TIER 1

Scope FE EVERETT TURNPIKE WIDENING IN MERRIMACK

OF A 2-LANE SECTION FROM EXIT 11 TO SOUTH OF

EXIT 13.

Phase	Year	Funding	Program	
Construction	2025	21,727,479	TPK *	
Construction	2026	22,335,848	TPK *	
Construction	2027	22,961,252	TPK *	
Construction	2028	23,416,740	TPK *	

Total \$90,441,319 Previous Funding \$0

Current TYP Funding \$90,441,319
Future Funding Required \$0

Total Project Cost \$90,441,319



12/27/2021

#### NASHUA-MERRIMACK-BEDFORD (13761D)

Route/Road FE EVERETT TURNPIKE

Category INDIVIDUAL PROJECTS

Scope FE EVERETT TURNPIKE WIDENING OF A 2-LANE

SECTION FROM NORTH OF EXIT 13 TO NORTH OF

I-293 DIVERGE.

Strategy TIER 1

Phase	Year	Funding	Program	
Construction	2023	11,586,396	TPK *	
	Total	\$11,586,396	Previous Funding	\$6,351,061
			<b>Current TYP Funding</b>	\$11,586,396
			<b>Future Funding Required</b>	\$0
			Total Project Cost	\$17,937,457

Comments None

#### **NEW BOSTON (14771)**

Route/Road GREGG MILL ROAD

Category BRIDGES

Strategy TIER 5

Scope BRIDGE REPLACEMENT GREGG MILL RD OVER

SOUTH BRANCH PISCATAQUOG RIVER - BR.

**Total** 

#132/138

Phase	Year	Funding	Program	
Preliminary Engineering	2024	158,518	MOBRR *	
Right of Way	2025	5,432	MOBRR *	_
Construction	2027	1,257,129	MOBRR *	

\$1,421,078

Previous Funding \$0
Current TYP Funding \$1,421,078
Future Funding Required \$0
Total Project Cost \$1,421,078



12/27/2021

**NEW BOSTON (15505)** 

Route/Road TUCKER MILL ROAD

Category BRIDGES

Scope BRIDGE REPLACEMENT-TUCKER MILL ROAD OVER

MID BR. PISCATAQUOG-BR. #087/150

Strategy TIER 5

Phase	Year	Funding	Program	
Preliminary Engineering	2023	150,000	SAB *	
Right of Way	2023	5,000	SAB *	
Construction	2024	946,446	SAB *	
	Total	\$1,101,446	Previous Funding	 \$0

**Previous Funding** \$0 **Current TYP Funding** \$1,101,446 **Future Funding Required Total Project Cost** \$1,101,446

**Comments** None

**NEW BOSTON (27729)** 

Route/Road NH ROUTE 13

Category BRIDGES

Strategy TIER 3

Scope CULVERT REPLACEMENT FOR RED LIST BRIDGE CARRYING NH 13 OVER COCHRANE BROOK (BR NO

122/120)

Phase	Year	Funding	Program
Preliminary Engineering	2023	174,369	Bridg-T3-4-Rehab-Rcn
Preliminary Engineering	2024	239,002	Bridg-T3-4-Rehab-Rcn
Construction	2025	1,228,472	Bridg-T3-4-Rehab-Rcn

**Total** \$1,641,843 **Previous Funding** \$0 **Current TYP Funding** \$1,641,843

**Future Funding Required** \$0 **Total Project Cost** \$1,641,843

12/27/2021

**NEW CASTLE - RYE (16127)** 

Department of Transportation

Route/Road NH 1B Category RED LIST BRIDGES

Scope BRIDGE REPLACE, SINGLE LEAF BASCULE BRIDGE,

NH 1B OVER LITTLE HARBOR (RED LIST) BR NO

066/071

PhaseYearFundingProgramConstruction20236,903,877Bridg-HIB-Rehab-RcnConstruction20242,641,960Bridg-HIB-Rehab-Rcn

Total \$9,545,837 Previous Funding \$3,278,110

Current TYP Funding \$9,545,837

Future Funding Required \$0

Total Project Cost \$12,823,947

Strategy TIER 3

Comments None

**NEW CASTLE (42517)** 

Route/Road WENTWORTH ROAD NH1B BEACH HILL ROAD

**NEALS PIT LANE** 

Scope CONSTRUCT BICYCLE SHOULDERS AND SW

ALONG WENTWORTH RD, NH 1B FROM BEACH

**Total** 

HILL RD. TO NEALS PIT LN

PhaseYearFundingProgramConstruction2025357,417TA \*

\$357,417

Previous Funding \$95,200
Current TYP Funding \$357,417
Future Funding Required \$0

Category MANDATED FEDERAL

Strategy TIER 3

Total Project Cost \$452,617



12/27/2021

**NEW CASTLE-RYE (41713)** 

Route/Road NH 1A & 1B

Category INDIVIDUAL PROJECTS

Scope BICYCLE AND PEDESTRAIN SAFETY ACCOMMODATIONSON NH 1A & 1B.

Strategy TIER 2

Phase	Year	Funding	Program
Preliminary Engineering	2023	179,252	None-Highway
Preliminary Engineering	2025	189,430	None-Highway
Right of Way	2025	131,402	None-Highway
Construction	2028	2,426,839	None-Other

 Total
 \$2,926,922
 Previous Funding
 \$0

 Current TYP Funding
 \$2,926,922

 Future Funding Required
 \$0

 Total Project Cost
 \$2,926,922

Comments Rockingham Planning Commission priority project for the 2019-2028 Ten Year Plan

**NEW HAMPTON (25365)** 

Route/Road SMITH CROSSING

Category RED LIST BRIDGES

Strategy TIER 6

Scope REMOVAL OF BRIDGE CARRYING SMITH

CROSSING OVER NH RAILROAD (240/104) (RED

LIST)

Phase	Year	Funding	Program	
Construction	2025	298,753	Bridg-T3-4-Rehab-Rcn	
	Total	\$298,753	Previous Funding	\$110,000
			Current TYP Funding	\$298,753
			<b>Future Funding Required</b>	\$0
			Total Project Cost	\$408,753



12/27/2021

### **NEWFIELDS - NEWMARKET (28393)**

Route/Road NH 108 Category BRIDGES

Scope BRIDGE REPLACEMENT FOR BRIDGES CARRYING
NH 108 OVER BMRR LINES BR NO 127/081 & 125/054

Strategy TIER 2

Phase	Year	Funding	Program	
Preliminary Engineering	2024	290,616	Bridg-T1-2-Rehab-Rcn	
Construction	2026	6,142,358	Bridg-T1-2-Rehab-Rcn	
	Total	\$6,432,974	Previous Funding	\$341,000
			Current TVP Funding	\$6 432 974

Current TYP Funding \$6,432,974
Future Funding Required \$0

Total Project Cost \$6,773,974

Comments None

### **NEWINGTON - DOVER (11238)**

Route/Road NH 16 / US 4 / SPLDG TPK

Category INDIVIDUAL PROJECTS

Scope NH 16 WIDEN TURNPIKE INCLUDING LITTLE BAY BRIDGES FROM GOSLING ROAD TO DOVER TOLL.

Strategy TIER 1

**Total Project Cost** 

Phase	Year	Funding	Program	
Preliminary Engineering	2023	1,336,400	TPK *	-
Preliminary Engineering	2024	105,678	TPK *	
	Total	\$1,442,078	Previous Funding	\$36,171,793
			<b>Current TYP Funding</b>	\$1,442,078
			Future Funding Required	\$0

Comments None

\$37,613,871



12/27/2021

Route/Road SPAULDING TURNPIKE / LITTLE BAY BRIDGES

Category BRIDGES

Scope REMOVE THE SUPERSTRUCTURE GENERAL

SULLIVAN BR & PROVIDE THE MOST COST

**EFFECTIVE BIKE/PED CONNECTION** 

Strategy TIER 1

Phase	Year	Funding	Program	
Construction	2024	14,388,114	TPK *	
Construction	2025	11,499,268	TPK *	
Construction	2026	6,756,594	TPK *	
	Total	\$32,643,977	Previous Funding	\$0

**Previous Funding Current TYP Funding** \$32,643,977 **Future Funding Required** \$0

**Total Project Cost** \$32,643,977

**Comments** None

### **NEWINGTON (11238V)**

Route/Road NH 16

Category INDIVIDUAL PROJECTS

Category MANDATED FEDERAL

Scope ENVIRONMENTAL REMEDIATION AT THE FORMER

NEWINGTON COUNTRY STORE SITE.

Strategy TIER 2

Phase	Year	Funding	Program	
Preliminary Engineering	2023	10,568	TPK *	
	Total	\$10,568	Previous Funding	\$123,243
			Current TYP Funding	\$10,568
			<b>Future Funding Required</b>	\$0
			Total Project Cost	\$133,811

Comments None

#### **NEWINGTON (42879)**

Route/Road NEW HAMPSHIRE AVE/ARBORETUM DR/PEASE

**BLVD** 

Scope CONSTRUCT RIGHT TURN LANE ON THE

NORTHBOUND DIRECTION OF NEW HAMPSHIRE

AVE INTERSECTION

Phase	Year	Funding	Program
Construction	2025	449,759	CMAQ *

**Total** \$449,759 **Previous Funding** \$40,000 **Current TYP Funding** \$449,759 **Future Funding Required** \$0 **Total Project Cost** \$489,759

Strategy TIER 5



12/27/2021

**NEWMARKET (43435)** 

Route/Road NH108 Category BRIDGES

Scope ADDRESS BRIDGE (127/097) CARRYING NH 108

2030

OVER LAMPREY RIVER IN THE TOWN OF

**NEWMARKET** 

**Phase** Year **Funding Program** 2027 Preliminary Engineering 153,559 Bridg-T1-2-Rehab-Rcn 2028 Bridg-T1-2-Rehab-Rcn **Preliminary Engineering** 126,287 Preliminary Engineering 2029 97,367 Bridg-T1-2-Rehab-Rcn Preliminary Engineering 2030 66,729 Bridg-T1-2-Rehab-Rcn Right of Way 2029 12,982 Bridg-T1-2-Rehab-Rcn

2,001,869

 Total
 \$2,458,794
 Previous Funding
 \$0

 Current TYP Funding
 \$2,458,794

 Future Funding Required
 \$0

 Total Project Cost
 \$2,458,794

Bridg-T1-2-Rehab-Rcn

Strategy TIER 2

Comments None

Construction

**NEWPORT (20006)** 

Route/Road SAND HILL ROAD Category RED LIST BRIDGES

Scope SAND HILL ROAD OVER BROOK - BR. #154/129 -

**BRIDGE REPLACEMENT** 

Strategy TIER 5

Phase	Year	Funding	Program	
Construction 2023 492,412 SA	SAB *			
	Total	\$492,412	Previous Funding	\$650,355
			Current TYP Funding	\$492,412
			Future Funding Required	\$0
			Total Project Cost	\$1,142,767



12/27/2021

**NEWPORT (43738)** 

Route/Road NH ROUTE 11/103

Category MANDATED FEDERAL

Scope RECONSTRUCT 2,800 LF OF DILAPITATED

PEDESTRIAN SIDEWALKS ALONG NH ROUTE 11/103 Strategy TIER 2

Phase	Year	Funding	Program	
Preliminary Engineering	2023	33,813	TA *	
Preliminary Engineering	2024	26,070	TA *	
Preliminary Engineering	2025	26,800	TA *	
Right of Way	2025	5,432	TA *	
Construction	2028	490,037	TA *	
Construction	2030	268,418	TA *	

\$850,569

Previous Funding \$0
Current TYP Funding \$850,569
Future Funding Required \$0
Total Project Cost \$850,569

Comments None

**NEWTON (29617)** 

Route/Road NH 108 Category INDIVIDUAL PROJECTS

Scope IMPROVEMENTS TO ROWE'S CORNER (MAPLE

Total

AVE, AMESBURY RD)

Strategy TIER 3

Phase	Year	Funding	Program	
Construction	2023	1,356,960	None-Highway	
	Total	\$1,356,960	Previous Funding	\$385,000
			Current TYP Funding	\$1,356,960
			Future Funding Required	\$0
			Total Project Cost	\$1,741,960



12/27/2021

**NEWTON (41436)** 

Route/Road POND STREET

Category RED LIST BRIDGES

Scope ADDRESS THE RED LIST BRIDGE CARRYING POND STREET OVER PAR IN THE TOWN OF NEWTON

Strategy TIER 3

(064/107)

Phase	Year	Funding	Program
Preliminary Engineering	2023	84,810	Bridg-T3-4-Rehab-Rcn
Preliminary Engineering	2024	29,062	Bridg-T3-4-Rehab-Rcn
Preliminary Engineering	2026	122,847	Bridg-T3-4-Rehab-Rcn
Construction	2028	1,298,229	Bridg-T3-4-Rehab-Rcn

 Total
 \$1,534,948
 Previous Funding
 \$0

 Current TYP Funding
 \$1,534,948

 Future Funding Required
 \$0

 Total Project Cost
 \$1,534,948

Comments None

**NORTH HAMPTON (42979)** 

Route/Road I-95 Category BRIDGES

Scope I-95 EXIT 2 BRIDGE 078/070 REHAB TO INCLUDE

Strategy TIER 1

DECK REPLACEMENT AND BRIDGE PAINTING

Phase	Year	Funding	Program	
Construction	2023	2,113,568	TRR *	
	Total	\$2,113,568	Previous Funding	\$2,311,600
			Current TYP Funding	\$2,113,568
			Future Funding Required	\$0
			Total Project Cost	\$4,425,168



12/27/2021

**NORTHUMBERLAND (42510)** 

Route/Road CHURCH MAIN STATE STREETS

Category MANDATED FEDERAL

Scope RENOVATION/REPLACEMENT OF APPROXIMATELY 6300 LINEAR FEET OF VILLAGE SIDEWALK TO ADA

Total

Strategy TIER 2

STANDARDS	,
-----------	---

Phase	Year	Funding	Program
Preliminary Engineering	2023	62,657	TA *
Right of Way	2023	12,336	TA *
Construction	2028	473,293	TA *
Construction	2029	486,545	TA *

\$1,034,831

Previous Funding \$125,000

Current TYP Funding \$1,034,831

Future Funding Required \$0

Total Project Cost \$1,159,831

**Comments** None

**NORTHWOOD (42628)** 

Route/Road SCHOOL ST/US 4/US 202

Category INDIVIDUAL PROJECTS

Scope INTERSECTION IMPROVEMENTS

Strategy TIER 2

Phase	Year	Funding	Program
Preliminary Engineering	2027	266,916	None-Other
Right of Way	2027	33,364	None-Other
Construction	2030	724,926	None-Other

 Total
 \$1,025,207
 Previous Funding
 \$0

 Current TYP Funding
 \$1,025,207

 Future Funding Required
 \$0

Total Project Cost \$1,025,207

Comments Strafford Regional Planning Commission priority project for the 2021-2030 Ten Year Plan



12/27/2021

#### **NORTHWOOD-NOTTINGHAM (41595)**

Route/Road RT 4 & 152

Category INDIVIDUAL PROJECTS

Scope INTERSECTION SAFETY IMPROVEMENTS TO THE

Strategy TIER 2

US 4/NH 152 INTERSECTION

Phase	Year	Funding	Program
Preliminary Engineering	2023	307,119	None-Highway
Preliminary Engineering	2025	205,792	None-Highway
Right of Way	2025	137,194	None-Highway
Construction	2028	3,626,720	None-Highway

\$4,276,825 Previous Funding \$0

Current TYP Funding \$4,276,825

Future Funding Required \$0

Total Project Cost \$4,276,825

Strategy TIER 3

Comments Strafford Regional Planning Commission priority project for the 2019-2028 Ten Year Plan

Total

**NOTTINGHAM (40612)** 

Route/Road NH ROUTE 152

Category RED LIST BRIDGES

Scope BRIDGE REHAB OR REPLACE OF THE RED LIST

BRIDGE CARRYING NH 152 OVER NORTH RIVER

(BR NO 141/127)

PhaseYearFundingProgramConstruction2024896,259Bridg-T3-4-Rehab-Rcn

Total \$896,259

Previous Funding \$505,600
Current TYP Funding \$896,259
Future Funding Required \$0

Total Project Cost \$1,401,859



12/27/2021

\$1,940,003

**ORFORD (40366)** 

Route/Road NH ROUTE 25A

Category RED LIST BRIDGES

Scope BRIDGE REPLACEMENT IS ANTICPATED FOR THE

BRIDGE CARRYING NH ROUTE 25A OVER

BRACKETT BROOK (217/112)

Strategy TIER 3

DI V VOI VE	-11 DIXOOK (211/112)			
Phase	Year	Funding	Program	
Construction	2025	1,280,003	Bridg-T3-4-Rehab-Rcn	
	Total	\$1,280,003	Previous Funding	\$660,000
			Current TYP Funding	\$1,280,003
			Future Funding Required	\$0

**Comments** None

**ORFORD (41151)** 

Route/Road ARCHERTOWN ROAD Category BRIDGES

Scope BRIDGE REPLACEMENT -ARCHERTOWN ROAD

OVER JACOBS BROOK-BR. NO. 080/120

Strategy TIER 5

**Total Project Cost** 

Phase	Year	Funding	Program	
Construction	2023	581,334	SAB *	
	Total	\$581,334	Previous Funding	\$605,600
			Current TYP Funding	\$581,334
			Future Funding Required	\$0
			Total Project Cost	\$1,186,934

**Comments** None

**ORFORD (41390)** 

Route/Road NH ROUTE 25A

Category RED LIST BRIDGES

Strategy TIER 3

Scope BRIDGE REHAB OR REPLACEMENT OF THE

BRIDGE CARRYING NH ROUTE 25A OVER BAKER

POND BROOK (219/112)

Phase	Year	Funding I	Program
Right of Way	2024	17,437 E	Bridg-T3-4-Rehab-Rcn
Construction	2025	1,195,011 E	Bridg-T3-4-Rehab-Rcn

\$450,000	Previous Funding	\$1,212,448	Total
\$1,212,448	<b>Current TYP Funding</b>		
\$0	Future Funding Required		
\$1,662,448	Total Project Cost		



12/27/2021

### OSSIPEE/OSSIPEE-CONWAY/WAKEFIELD (43055)

Route/Road NH 28/NH 16/NH 125

Category PRESERVATION & MAINTENANCE

Scope PAVEMENT PRESERVATION OF NH 28, NH 16, & NH

Strategy TIER 2

125

Phase	Year	Funding	Program	
Construction	2023	1,583,120	Pave-T2-Resurf	
	Total	\$1,583,120	Previous Funding	\$44,000
			Current TYP Funding	\$1,583,120
			Future Funding Required	\$0
			Total Project Cost	\$1,627,120

**Comments** None

**OSSIPEE (41251)** 

Route/Road NH 16 Category PRESERVATION & MAINTENANCE

Scope PAVEMENT REHAB AND DRAINAGE UPGRADES

INCLUDING IMPROVEMENTS AT MT. SHAW RD.

Strategy TIER 2

Phase	Year	Funding	Program		
Construction	2023	1,856,568	Pave-T2-Rehab		
	Total	\$1,856,568	Previous Funding	\$7,058,478	
			Current TYP Funding	\$1,856,568	
		Future Funding Required		Future Funding Required	\$0
			Total Project Cost	\$8,915,046	

**Comments** None

**PELHAM (16145)** 

Route/Road MAIN STREET

Category RED LIST BRIDGES

Strategy TIER 4

Scope MAIN ST OVER BEAVER BROOK - BR

REPLACEMENT (BR. NO. 110/090) AND CULV

Total

REPLACEMENT (BR. NO. 111/090)

Phase	Year	Funding	Program
Preliminary Engineering	2023	23,747	Bridg-T3-4-Rehab-Rcn
Construction	2023	2,058,056	Bridg-T3-4-Rehab-Rcn

\$2,081,803 Previous Funding \$460,512

Current TYP Funding \$2,081,803

Future Funding Required \$0

Total Project Cost \$2,542,315



12/27/2021

**PELHAM (29450)** 

Route/Road OLD BRIDGE STREET OVER BEAVER BROOK

Category BRIDGES

Scope BRIDGE REHABILITATION-OLD BRIDGE ST OVER

BEAVER BROOK-BR. #109/081

Strategy TIER 5

Phase	Year	Funding	Program	
Construction	2023	1,449,516	MOBIL	
	Total	\$1,449,516	Previous Funding	\$326,742
			Current TYP Funding	\$1,449,516
			Future Funding Required	\$0
			Total Project Cost	\$1,776,258

Comments None

**PELHAM (41751)** 

Route/Road NH 128 & SHERBURNE RD

Category MANDATED FEDERAL

Strategy TIER 2

Scope INTERSECTION IMPROVEMENTS AT THE

INTERSECTION OF NH128 & SHERBURNE RD AND

MAMMOTH & NH111A

Phase	Year	Funding	Program	
Construction	2026	865,514	CMAQ *	
Construction	2027	889.749	CMAQ *	

Total \$1,755,263 Previous Funding \$379,179

Current TYP Funding \$1,755,263
Future Funding Required \$0

**Total Project Cost** 

\$2,134,442



12/27/2021

### PETERBOROUGH (27712)

Route/Road US ROUTE 202 AND NH ROUTE 123

Category RED LIST BRIDGES

Scope BRIDGE REPLACEMENT OF BRIDGE CARRYING US 202 AND NH 123 OVER CONTOOCOOK RIVER

Strategy TIER 2

(108/116)

Phase	Year	Funding	Program	
Preliminary Engineering	2023	113,080	Bridg-T1-2-Rehab-Rcn	
Preliminary Engineering	2024	116,246	Bridg-T1-2-Rehab-Rcn	
Construction	2025	6,314,344	Bridg-T1-2-Rehab-Rcn	

**Total Previous Funding** \$6,543,671 \$1,045,000 **Current TYP Funding** \$6,543,671 **Future Funding Required** \$0

> **Total Project Cost** \$7,588,671

Comments None

### PETERBOROUGH-PELHAM-CHESTERFIELD (43333)

Route/Road US 202, NH 38, NH 9

Category INDIVIDUAL PROJECTS

Scope MONITOR AND EVALUATE INTERSECTION

Strategy TIER 2

**CONFLICT WARNING SYSTEMS** 

Phase	Year	Funding	Program	
Other	2023	56,540	HSIP *	
	Total	\$56,540	Previous Funding	\$137,500
			Current TYP Funding	\$56,540
			<b>Future Funding Required</b>	\$0
			Total Project Cost	\$194,040



12/27/2021

PITTSFIELD (14972)

Route/Road SHAW ROAD Category BRIDGES

Scope BRIDGE REPLACEMENT OVER KELLY BROOK

Strategy TIER 5

Strategy TIER 2

Phase	Year	Funding	Program	
Preliminary Engineering	2025	165,229	SAB *	
Right of Way	2025	5,901	SAB *	
Construction	2025	280,791	SAB *	
Construction	2026	356,352	SAB *	
	Total	\$808,273	Previous Funding	\$0

**Current TYP Funding** \$808,273 **Future Funding Required** \$0 **Total Project Cost** 

\$808,273

**Comments** None

**PLAISTOW - KINGSTON (10044E)** 

Route/Road NH 125 Category BRIDGES

Scope RECONSTRUCT NH 125: ANTICIPATED 3 LANES,

**Total** 

FROM SOUTH OF TOWN LINE NORTHERLY

APPROX 1.8 MI

Phase **Program** Year **Funding** Construction 2023 Other Fed Aid 11,725,520

\$11,725,520

**Previous Funding** \$4,614,500 **Current TYP Funding** \$11,725,520

**Future Funding Required** \$0

**Total Project Cost** \$16,340,020

Department of Transportation

# 2023 - 2032 Ten Year Plan

12/27/2021

**PLAISTOW (40641)** 

Dhaaa

Route/Road NH 121A / MAIN STREET

Category INDIVIDUAL PROJECTS

Scope MAIN STREET TRAFFIC CALMING AND SAFETY

Strategy TIER 3

**IMPROVEMENTS** 

Pnase	Year	Funding	Program	
Right of Way	2023	52,183	None-Highway	
Construction	2025	961,402	None-Highway	
	Total	\$1,013,585	Previous Funding	\$385,000

From altinom

\$1,013,585 **Current TYP Funding Future Funding Required** \$0

**Total Project Cost** \$1,398,585

Comments None

**PLAISTOW (40645)** 

Route/Road NH 125 Category INDIVIDUAL PROJECTS

Scope SIGNAL COORDINATION AND CONTROL ALONG

Strategy TIER 2

CORRIDOR FROM MASS S/L TO OLD COUNTY

**ROAD** 

Phase	Year	Funding	Program
Right of Way	2025	53,130	None-Highway
Construction	2026	931,355	None-Highway

\$984,485 **Previous Funding** \$275,000 **Current TYP Funding** \$984,485 **Future Funding Required** \$0 **Total Project Cost** \$1,259,485

Comments Rockingham Planning Commission priority project for the 2017-2026 Ten Year Plan

**Total** 



12/27/2021

**PLYMOUTH (41583)** 

Route/Road HIGHLAND ST

Category INDIVIDUAL PROJECTS

Scope INTERSECTION AND SIDEWALK IMPROVEMENTS TO HIGHLAND STREET AT AND IN THE VICINITY OF

Strategy TIER 5

RESERVOIR RD.

Phase	Year	Funding	Program
Preliminary Engineering	2023	64,464	None-Highway
Right of Way	2024	10,864	None-Highway
Construction	2025	1,146,323	None-Highway

\$1,221,651

\$95,604	Previous Funding
\$1,221,651	Current TYP Funding
\$0	Future Funding Required
\$1,317,255	Total Project Cost

Comments Includes 20% town match to federal funds

North Country Council Commission priority project for the 2019-2028 Ten Year Plan

**Total** 

**PLYMOUTH (43532)** 

Route/Road NH 25 Category INDIVIDUAL PROJECTS

Scope INTERSECTION IMPROVEMENT TO THE NH

Strategy TIER 2

25/SMITH BRIDGE RD.

Phase	Year	Funding	Program
Preliminary Engineering	2027	378,861	None-Highway
Right of Way	2030	137,195	None-Highway
Construction	2032	2,319,764	None-Highway

\$0	Previous Funding	\$2,835,819	Total	
\$2,835,819	Current TYP Funding			
\$0	Future Funding Required			
\$2,835,819	Total Project Cost			

Comments Lakes Region Planning Commission priority project for the 2023-2032 Ten Year Plan



12/27/2021

PORTSMOUTH, NH - KITTERY, ME (15731)

Route/Road US 1 BYPASS

Category RED LIST BRIDGES

Scope BRIDGE REPLACEMENT, US 1 BYPASS OVER

PISCATAQUA RIVER (SARAH MILDRED LONG

BRIDGE) (RED LIST)

Strategy TIER 2

Phase	Year	Funding	Program	
Right of Way	2023	4,112,000	NON-PAR (dot)	
Right of Way	2023	10,691,200	NON-PAR (other)	
Right of Way	2024	2,383,048	None-Other	
	Total	\$17,186,248	Previous Funding	\$227,220,087

Previous Funding \$227,220,087

Current TYP Funding \$17,186,248

Future Funding Required \$0

Total Project Cost \$244,406,335

**Comments** Functional Replacement

PORTSMOUTH, NH - YORK, ME (16189B)

Route/Road I-95 Category INDIVIDUAL PROJECTS

Scope ITS IMPROVEMENTS TO I-95 FROM PORTSMOUTH,

OUTH, Strategy TIER 1

NH TO YORK, ME

Phase	Year	Funding	Program	
Construction	nstruction 2023 4,589,064 TRI	4,589,064 TRR *	TRR *	
	Total	\$4,589,064	Previous Funding	\$5,914,096
			<b>Current TYP Funding</b>	\$4,589,064
			<b>Future Funding Required</b>	\$0
			Total Project Cost	\$10,503,160



12/27/2021

### PORTSMOUTH (20258)

Route/Road PEVERLY HILL RD.

Category MANDATED FEDERAL

Scope CONST. NEW SIDEWALK AND STRIPED BICYCLE

SHOULDERS AND ASSOCIATED DRAINAGE ALONG

PEVERLY HILL ROAD.

Strategy TIER 5

. = . =				
Phase	Year	Funding	Program	
Construction	2023	470,338	CMAQ *	
Construction	2023	705,416	NON-PAR (other)	
	Total	\$1,175,754	Previous Funding	\$596,307
			Current TYP Funding	\$1,175,754

**Future Funding Required** \$0 **Total Project Cost** \$1,772,061

**Comments** None

### PORTSMOUTH (29640)

Route/Road US 1 Category INDIVIDUAL PROJECTS

Scope US 1 IMPROVEMENTS (1.7 MI.) FROM

CONSTI	TITUTION AVE TO WILSON RD & FROM	
OCEAN	I RD TO WHITE CEDAR BLVD	

Phase	Year	Funding	Program
Construction	2025	5,020,439	None-Highway
Construction	2026	5,928,123	None-Highway

Total \$10,948,561 **Previous Funding** \$6,183,206 **Current TYP Funding** \$10,948,561

Strategy TIER 1

**Future Funding Required** \$0 **Total Project Cost** \$17,131,767

Comments Rockingham Planning Commission priority project for the 2015-2024 Ten Year Plan



12/27/2021

### PORTSMOUTH (40562)

Route/Road PORTSMOUTH INTERNATIONAL AIRPORT

Category AIRPORT

**Scope** PRESERVATION, MODERNIZATION, AND/OR EXPANSION OF AIRPORT FACILITIES; PLANNING

Strategy ALL TIERS

$\circ$	ГΙ	IГ	)II	=0
	ı	"	<i>)</i> I Г	

Other	2023		
	2020	1,439,200	Airport Improvement
Other	2024	6,129,347	Airport Improvement
Other	2025	3,150,484	Airport Improvement
Other	2026	7,398,750	Airport Improvement
Other	2027	13,776,751	Airport Improvement
Other	2028	7,081,250	Airport Improvement
Other	2029	849,278	Airport Improvement
Other	2030	7,483,352	Airport Improvement
Other	2031	1,929,632	Airport Improvement
Other	2032	70,250,018	Airport Improvement

\$119,488,063

\$0	Previous Funding
\$119,488,063	<b>Current TYP Funding</b>
\$0	<b>Future Funding Required</b>
\$119,488,063	Total Project Cost

Comments None

### PORTSMOUTH (40642)

Route/Road MAPLEWOOD AVENUE

Category INDIVIDUAL PROJECTS

Scope COMPLETE STREETS IMPROVEMENTS ON MAPLEWOOD AVENUE FROM CONGRESS STREET

Total

Strategy TIER 5

TO VAUGHAN STREET

Phase	Year	Funding	Program
Preliminary Engineering	2023	52,839	None-Highway
Right of Way	2023	26,684	None-Highway
Construction	2025	569,508	None-Highway

\$649,031 Previous Funding \$75,000

Current TYP Funding \$649,031

Future Funding Required \$0

Total Project Cost \$724,031

Comments Rockingham Planning Commission priority project for the 2017-2026 Ten Year Plan

Total

Department of Transportation

# 2023 - 2032 Ten Year Plan

12/27/2021

PORTSMOUTH (40644)

Route/Road MARKET STREET - RR

Category INDIVIDUAL PROJECTS

**Scope** RAILROAD CROSSING UPGRADE ON MARKET

Strategy TIER 5

Strategy TIER 5

STREET

Phase	Year	Funding	Program
Preliminary Engineering	2023	78,025	None-Highway
Right of Way	2025	41,228	None-Highway
Construction	2026	720,499	None-Highway

\$839,752

Previous Funding \$0
Current TYP Funding \$839,752
Future Funding Required \$0
Total Project Cost \$839,752

Comments Rockingham Planning Commission priority project for the 2017-2026 Ten Year Plan

PORTSMOUTH (40908)

Route/Road MAPLEWOOD AVE Category RAIL

**Total** 

Scope PAN AM RAILWAYS, RECONSTRUCT

RAILWAY-HIGHWAY CROSSING, ROADWAY

APPROACHES AND PROTECTIVE DEVICES

Phase	Year Funding
Construction	2025 730,94

Total \$730,941

Previous Funding \$152,013
Current TYP Funding \$730,941
Future Funding Required \$0
Total Project Cost \$882,954



12/27/2021

PORTSMOUTH (41752)

Route/Road ELWYN ROAD

Category MANDATED FEDERAL

Scope ADD A MULTI-USE PATH FOR BIKE/PEDALONG ELWYN RD EXTENDING FROM RT1 TO HARDING Strategy TIER 2

RD.

Year	Funding	Program	
2026	725,915	CMAQ *	
2027	229,613	CMAQ *	
Total	\$955,528	Previous Funding	\$219,000
	2026 2027	2026 725,915 2027 229,613	2026 725,915 CMAQ * 2027 229,613 CMAQ *

**Current TYP Funding** \$955,528 **Future Funding Required** \$0 **Total Project Cost** 

\$1,174,528

**Comments** None

PORTSMOUTH (42608)

Route/Road MARKET ST/RUSSELL ST

Category INDIVIDUAL PROJECTS

Scope INTERSECTION IMPROVEMENTS

Strategy TIER 5

Phase	Year	Funding	Program
Preliminary Engineering	2026	236,042	None-Other
Right of Way	2028	62,361	None-Other
Construction	2029	1,096,236	None-Other

\$1,394,639

**Previous Funding** \$0 **Current TYP Funding** \$1,394,639 **Future Funding Required** \$0 **Total Project Cost** \$1,394,639

Comments Rockingham Planning Commission priority project for the 2021-2030 Ten Year Plan

Total



12/27/2021

### PORTSMOUTH (42611)

Route/Road GRAFTON DRIVE

Category INDIVIDUAL PROJECTS

**Scope** INTERSECTION IMPROVEMENTS ON GRAFTON DRIVE BY PORTSMOUTH TRANSPORTATION

Strategy TIER 5

**CENTER & PEASE GOLF COURSE** 

Phase	Year	Funding	Program
Preliminary Engineering	2026	118,021	None-Other
Construction	2030	527,219	None-Other

 Total
 \$645,240
 Previous Funding
 \$0

 Current TYP Funding
 \$645,240

 Future Funding Required
 \$0

 Total Project Cost
 \$645,240

Comments Rockingham Planning Commission priority project for the 2021-2030 Ten Year Plan

#### PORTSMOUTH (42612)

Route/Road INTERNATIONAL DR/MANCHESTER

SQ/CORPORATE DR

Scope SIGNALIZATION OF INTERSECTION

Category INDIVIDUAL PROJECTS

Strategy TIER 5

Phase	Year	Funding	Program	
Preliminary Engineering	2027	90,994	None-Other	
Construction	2030	296,561	None-Other	
	Total	\$387,555	Previous Funding	\$0

Current TYP Funding \$387,555
Future Funding Required \$0

Total Project Cost \$387,555

Comments Rockingham Planning Commission priority project for the 2021-2030 Ten Year Plan



12/27/2021

### PORTSMOUTH (43760)

Route/Road I-95 Category INDIVIDUAL PROJECTS

Scope SOUNDWALL ALONG I-95 IN PORTSMOUTH

Strategy TIER 1

Phase	Year	Funding	Program	
Preliminary Engineering	2023	500,000	TPK *	
Construction	2023	3,000,000	Other Fed Aid	
Construction	2024	7,000,000	Other Fed Aid	
	Total	\$10,500,000	Previous Funding	

\$10,500,000 **Previous Funding** \$0 **Current TYP Funding** \$10,500,000 **Future Funding Required** \$0

**Total Project Cost** \$10,500,000

Comments None

**RICHMOND (29055)** 

Route/Road WHIPPLE HILL RD OVER ROARING BROOK

Category BRIDGES

Scope BRIDGE REPLACEMENT-WHIPPLE HILL RD OVER

ROARING BROOK-BR. #065/083

**Total** 

Strategy TIER 5

Phase	Year	Funding	Program
Preliminary Engineering	2023	207,399	SAB *
Right of Way	2023	5,140	SAB *
Construction	2023	522,224	SAB *
Construction	2024	666,038	SAB *

\$1,400,801

**Previous Funding** \$0 **Current TYP Funding** \$1,400,801 **Future Funding Required** \$0

**Total Project Cost** \$1,400,801



12/27/2021

**RICHMOND (29056)** 

Route/Road TULLY BROOK RD OVER TULLY BROOK

Category BRIDGES

Scope BRIDGE REHAB-TULLY BROOK RD OVER TULLY

BROOK-BR. #155/066

Strategy TIER 5

Phase	Year	Funding	Program
Preliminary Engineering	2023	137,382	SAB *
Right of Way	2023	5,284	SAB *
Construction	2023	321,791	SAB *
Construction	2024	450,302	SAB *

\$914,759

Previous Funding \$0
Current TYP Funding \$914,759
Future Funding Required \$0
Total Project Cost \$914,759

**Comments** None

**ROCHESTER (40575)** 

Route/Road SKYHAVEN AIRPORT

Category AIRPORT

Strategy ALL TIERS

Scope PRESERVATION, MODERNIZATION, AND/OR

EXPANSION OF AIRPORT FACILITIES; PLANNING

Total

Total

STUDIES.

Phase	Year	Funding	Program
Other	2023	1,804,712	Airport Improvement
Other	2024	352,261	Airport Improvement
Other	2025	603,542	Airport Improvement
Other	2026	310,220	Airport Improvement
Other	2027	1,275,625	Airport Improvement
Other	2028	196,702	Airport Improvement
Other	2029	667,290	Airport Improvement
Other	2030	374,168	Airport Improvement
Other	2031	3,846,443	Airport Improvement
Other	2032	4,151,850	Airport Improvement

\$13,582,812 Previous Funding \$0

Current TYP Funding \$13,582,812

Future Funding Required \$0

Total Project Cost \$13,582,812



12/27/2021

**ROCHESTER (42625)** 

Route/Road CHARLES ST/NH125/OLD DOVER RD

Category INDIVIDUAL PROJECTS

Scope INTERSECTION IMPROVEMENTS-REASSESSMENT OF TURNING LANE ALIGNMENT&VEHICLE ACCESS.

Strategy TIER 2

UPDATE SIDEWALK.

Phase	Year	Funding	Program
Preliminary Engineering	2026	354,063	None-Other
Right of Way	2028	31,181	None-Other
Construction	2030	2,636,096	None-Other

 Total
 \$3,021,339
 Previous Funding
 \$0

 Current TYP Funding
 \$3,021,339

 Future Funding Required
 \$0

 Total Project Cost
 \$3,021,339

Comments Strafford Regional Planning Commission priority project for the 2021-2030 Ten Year Plan

**ROCHESTER (43552)** 

Route/Road NH 11 Category INDIVIDUAL PROJECTS

Scope WIDEN 2,100' OF NH 11 TO 4 LANE

Strategy TIER 2

CONFIGURATION.

Phase	Year	Funding	Program	
Preliminary Engineering	2023	279,400	None-Highway	
Construction	2028	2,456,280	None-Highway	
	Total	\$2,735,680	Previous Funding	\$0
			Current TYP Funding	\$2,735,680
			<b>Future Funding Required</b>	\$0
			Total Project Cost	\$2,735,680



12/27/2021

**ROCHESTER (43728)** 

Route/Road PORTLAND STREET

Category MANDATED FEDERAL

Scope CONST. 6,400 LF OF NEW ADA COMPLIANT

Strategy TIER 5

SIDEWALK ALONG PORTLAND STREET.

Phase	Year	Funding	Program
Preliminary Engineering	2023	41,120	TA *
Preliminary Engineering	2024	31,704	TA *
Preliminary Engineering	2026	33,504	TA *
Right of Way	2026	16,752	TA *
Construction	2030	489,536	TA *
Construction	2031	503,243	TA *

\$1,115,858

Previous Funding \$0
Current TYP Funding \$1,115,858
Future Funding Required \$0
Total Project Cost \$1,115,858

**Comments** None

ROCHESTER (43840)

Route/Road NASHOBA/NH11

Category INDIVIDUAL PROJECTS

**Scope** SIGNALIZATION OF NASHOBA/NH11 INTERSECTION TO ADDRESS REGIONAL PRIORITY NEEDS.

**Total** 

Strategy TIER 2

Phase	Year	Funding	Program	
Preliminary Engineering	2023	160,000	None-Highway	
Right of Way	2025	84,543	None-Highway	
Construction	2027	1,518,838	None-Highway	
	Total	\$1,763,380	Previous Funding	 \$0

Previous Funding \$0
Current TYP Funding \$1,763,380
Future Funding Required \$0
Total Project Cost \$1,763,380



12/27/2021

### **ROLLINSFORD - DOVER (42578)**

Route/Road OAK STREET

Category RED LIST BRIDGES

Scope ADDRESS RED LIST BRIDGE (069/046) CARRYING OAK STREET OVER PAR BETWEEN ROLLINSFORD Strategy TIER 4

AND DOVER

Year	Funding	Program
2023	116,246	Bridg-T3-4-Rehab-Rcn
2024	179,252	Bridg-T3-4-Rehab-Rcn
2026	126,287	Bridg-T3-4-Rehab-Rcn
2027	64,911	Bridg-T3-4-Rehab-Rcn
2027	64,911	Bridg-T3-4-Rehab-Rcn
2027	2,596,458	Bridg-T3-4-Rehab-Rcn
	2023 2024 2026 2027 2027	2023 116,246 2024 179,252 2026 126,287 2027 64,911 2027 64,911

**Total** \$3,148,066 **Previous Funding** \$0 **Current TYP Funding** \$3,148,066 **Future Funding Required** \$0 **Total Project Cost** \$3,148,066

Comments None

**RUMNEY (27162)** 

Route/Road BUFFALO ROAD OVER BROOK

Category BRIDGES

Scope BRIDGE REPLACEMENT-BUFFALO RD OVER

Strategy TIER 5

BROOK-BR. #093/082

Phase	Year	Funding	Program	
Preliminary Engineering	2023	174,760	SAB *	
Right of Way	2023	5,140	SAB *	
Construction	2023	345,408	SAB *	
Construction	2024	429,054	SAB *	
	Total	\$954,362	Previous Funding	\$0

**Previous Funding** \$0 **Current TYP Funding** \$954,362 **Future Funding Required** \$0 **Total Project Cost** \$954,362



12/27/2021

RYE (43002)

Route/Road NH ROUTE 1A

Category BRIDGES

**Scope** REPLACEMENT OF 4 FT X 5.5 FT STONE WALLED, CONCRETE DECK CULVERT JUST NORTH OF

Strategy TIER 3

LOCKE RD.

Phase	Year	Funding	Program	
Construction	2023	818,699	CRDR *	
	Total	\$818,699	Previous Funding	\$240,100
			Current TYP Funding	\$818,699
			Future Funding Required	\$0
			Total Project Cost	\$1.058.799

Comments None

RYE (43735)

Route/Road WASHINGTON ROAD

Category MANDATED FEDERAL

Scope CONST. SIDEWALK, SHOULDER EXPANSION, BIKE

Strategy TIER 5

LANES AND CROSS

WALKS ON WASHINGTON ROAD FOR 1,900 LF

Total

Phase	Year	Funding	Program
Preliminary Engineering	2023	41,634	TA *
Preliminary Engineering	2024	42,800	TA *
Right of Way	2025	10,864	TA *
Construction	2027	132,027	NON-PAR (other)
Construction	2027	447,744	TA *
Construction	2029	473,169	TA *

\$1,148,238

Previous Funding \$54,000
Current TYP Funding \$1,148,238
Future Funding Required \$0

Total Project Cost \$1,202,238



12/27/2021

#### **SALEM TO MANCHESTER (14633)**

Route/Road I-93 Category DEBT SERVICE

Scope DEBT SERVICE PROJECT FOR I-93 CAPACITY IMPROVEMENTS - NORTHERN PROJECTS

Strategy TIER 1

Phase	Year	Funding	Program	
Construction	2023	2,195,000	SB367-4-CENTS	
Construction	2024	2,197,986	SB367-4-CENTS	
Construction	2025	2,192,014	SB367-4-CENTS	
Construction	2026	23,405,706	SB367-4-CENTS	
Construction	2027	23,405,706	SB367-4-CENTS	
Construction	2028	23,405,706	SB367-4-CENTS	
Construction	2029	23,405,706	SB367-4-CENTS	
Construction	2030	23,405,706	SB367-4-CENTS	
Construction	2031	23,405,706	SB367-4-CENTS	
Construction	2032	23,405,706	SB367-4-CENTS	
	Total	\$170,424,942	Previous Funding	\$8,873,663

Previous Funding \$8,873,663

Current TYP Funding \$170,424,942

Future Funding Required \$46,811,412

Total Project Cost \$226,110,017

Comments None

### **SALEM TO MANCHESTER (14800A)**

Route/Road I-93 Category DEBT SERVICE

Scope MAINLINE, EXIT 1-STA 1130 & NH38 (SALEM), BRIDGES 073/063 & 077/063 BOTH RED LIST-DEBT SERV 13933D

Total

Strategy TIER 1

Phase	Year	Funding	Program
Construction	2023	362,409	RZED
Construction	2023	6,395,620	GARVEE Debt Service
Construction	2024	269,024	RZED
Construction	2024	6,368,733	GARVEE Debt Service
Construction	2025	138,996	RZED
Construction	2025	6,367,323	GARVEE Debt Service

\$19,902,104

Previous Funding \$29,868,639

Current TYP Funding \$19,902,104

Future Funding Required \$0

Total Project Cost \$49,770,743



12/27/2021

#### **SALEM TO MANCHESTER (14800B)**

Route/Road I-93 Category DEBT SERVICE

Scope I-93 EXIT 5 INTERCHANGE RECONSTRUCTION

(LONDONDERRY) - DEBT SERVICE FOR PROJECT

14633F

Year	Funding	Program
2023	394,236	RZED
2023	6,957,295	GARVEE Debt Service
2024	292,650	RZED
2024	6,928,047	GARVEE Debt Service
2025	151,203	RZED
2025	6,926,513	GARVEE Debt Service
•	2023 2023 2024 2024 2025	2023 394,236 2023 6,957,295 2024 292,650 2024 6,928,047 2025 151,203

\$21,649,943 Previous Funding \$34,297,267

Current TYP Funding \$21,649,943

Future Funding Required \$0

Total Project Cost \$55,947,210

Strategy TIER 1

Strategy TIER 1

Comments None

### **SALEM TO MANCHESTER (14800C)**

Route/Road I-93 Category DEBT SERVICE

Scope EXIT 3 AREA, PROJECT INITIATED TO TRACK

GARVEE BOND DEBT SERVICE ATTRIBUTABLE TO

**Total** 

Total

THE 13933N PROJECT

Phase	Year	Funding	Program
Construction	2023	134,317	RZED
Construction	2023	2,370,358	GARVEE Debt Service
Construction	2024	99,706	RZED
Construction	2024	2,360,393	GARVEE Debt Service
Construction	2025	51,515	RZED
Construction	2025	2,359,871	GARVEE Debt Service

\$7,376,160

Previous Funding \$10,892,649

Current TYP Funding \$7,376,160

Future Funding Required \$0

Total Project Cost \$18,268,809



12/27/2021

### **SALEM TO MANCHESTER (14800F)**

Route/Road I-93 Category DEBT SERVICE

Scope I-93 EXIT 3 AREA -NB ML CONNECTIONS, NB

RAMPS & NH 111A RELOCATION - DEBT SERVICE

Total

PROJECT FOR 13933H

Strategy TIER 1

Phase	Year	Funding	Program	
Construction	2023	40,872	RZED	
Construction	2023	721,295	GARVEE-11	
Construction	2024	30,340	RZED	
Construction	2024	718,263	GARVEE-11	
Construction	2025	15,676	RZED	
Construction	2025	718,104	GARVEE-11	

\$2,244,551

Previous Funding \$32,190,303
Current TYP Funding \$2,244,551
Future Funding Required \$0
Total Project Cost \$34,434,855

Comments None

**SALEM (42884)** 

Route/Road VARIOUS Category MANDATED FEDERAL

Scope IMPROVE SIGNAL OPERATION AT 28

INTERSECTIONS TO IDENTIFY HARDWARE AND

SOFTWARE UPGRADES NEEDED.

Strategy ALL TIERS

Phase	Year	Funding	Program	
Preliminary Engineering	2023	61,680	CMAQ *	
Construction	2028	1,032,682	CMAQ *	
Construction	2029	515,633	CMAQ *	

 Total
 \$1,609,995
 Previous Funding
 \$140,000

 Current TYP Funding
 \$1,609,995

 Future Funding Required
 \$0

 Total Project Cost
 \$1,749,995



12/27/2021

**SALEM (42885)** 

Route/Road RTE 28 Category MANDATED FEDERAL

Scope CONSTRUCT RAIL TRAIL ALONG NH 28 FOR

APPROXIMATELY 1 MILE.

Strategy TIER 6

Phase	Year	Funding	Program	
Construction	2029	1,213,254	CMAQ *	
	Total	\$1,213,254	Previous Funding	\$0
			Current TYP Funding	\$1,213,254
			Future Funding Required	\$0
			Total Project Cost	\$1,213,254

Comments None

**SANDOWN (41412)** 

Route/Road PHILLIPS ROAD OVER EXETER RIVER Category BRIDGES

Scope BRIDGE REPLACEMENT-PHILLIPS ROAD OVER

EXETER RIVER-BR. #093/109

Strategy TIER 5

Phase	Year	Funding	Program
Preliminary Engineering	2025	109,193	SAB *
Right of Way	2025	6,066	SAB *
Construction	2027	406,825	SAB *
Construction	2028	515,839	SAB *

**Previous Funding** Total \$1,037,924 \$0 **Current TYP Funding** \$1,037,924 **Future Funding Required** \$0

> **Total Project Cost** \$1,037,924



12/27/2021

### **SEABROOK - HAMPTON (15904)**

Route/Road NH 1A Category BRIDGES

Scope Reconstruction of the bridge over Hampton River-

[BRPPI\*6601]

Strategy TIER 2

Phase	Year	Funding	Program
Preliminary Engineering	2023	1,130,800	Bridg-HIB-Rehab-Rcn
Construction	2023	18,915,359	None-Other
Construction	2024	30,491,047	None-Other
Construction	2025	12,718,584	None-Other

\$63,255,790

Previous Funding \$5,342,262
Current TYP Funding \$63,255,790
Future Funding Required \$0

Total Project Cost \$68,598,052

Comments None

**SEABROOK (41712)** 

Route/Road US 1 Category INDIVIDUAL PROJECTS

Scope CAPACITY IMPROVEMENTS ON US 1 BETWEEN
NEW ZEALAND ROAD AND THE HAMPTON FALLS

NEW ZEALAND ROAD AND THE HAMPTON FALLS TOWN LINE.

Total

Strategy TIER 2

	Funding	Program
2025	187,084	None-Other
2025	187,084	NON-PAR (other)
2025	121,621	None-Other
2025	121,621	NON-PAR (other)
2028	1,740,182	None-Highway
2028	1,740,182	NON-PAR (other)
	2025 2025 2025 2025 2028	2025 187,084 2025 187,084 2025 121,621 2025 121,621 2028 1,740,182

 Total
 \$4,097,774
 Previous Funding
 \$0

 Current TYP Funding
 \$4,097,774

 Future Funding Required
 \$0

 Total Project Cost
 \$4,097,774

Comments Rockingham Planning Commission priority project for the 2019-2028 Ten Year Plan



12/27/2021

**SEABROOK (42609)** 

Route/Road SEABROOK BRANCH RAIL CORRIDOR

Category INDIVIDUAL PROJECTS

 $\textbf{Scope} \quad \textbf{MULTI-USE PATH ON FORMER B \& M RAILROAD}$ 

Strategy TIER 6

TRACKS.

Phase	Year	Funding	Program	
Preliminary Engineering	2027	142,800	None-Other	
Construction	2030	1,243,973	None-Other	
	Total	\$1,386,773	Previous Funding	\$0

Previous Funding \$0
Current TYP Funding \$1,386,773
Future Funding Required \$0
Total Project Cost \$1,386,773

Comments Rockingham Planning Commission priority project for the 2021-2030 Ten Year Plan

**SHELBURNE (40551)** 

Route/Road NORTH ROAD Category BRIDGES

Scope BRIDGE REHABILITATION OF THE BRIDGE

CARRYING NORTH ROAD OVER ANDROSCOGGIN

RIVER (BR NO 075/113)

Phase	Year	Funding	Program
Preliminary Engineering	2023	226,160	Bridg-T3-4-Rehab-Rcn
Preliminary Engineering	2024	232,492	Bridg-T3-4-Rehab-Rcn
Preliminary Engineering	2025	239,002	Bridg-T3-4-Rehab-Rcn
Construction	2026	4,053,956	Bridg-T3-4-Rehab-Rcn

 Total
 \$4,751,611
 Previous Funding
 \$275,000

 Current TYP Funding
 \$4,751,611

 Future Funding Required
 \$0

 Total Project Cost
 \$5,026,611

Strategy TIER 4



12/27/2021

**SHELBURNE (42599)** 

Route/Road US 2 Category INDIVIDUAL PROJECTS

Scope CULVERT UPGRADES

Strategy TIER 2

Phase	Year	Funding	Program	
Preliminary Engineering	2025	418,254	None-Other	
Right of Way	2027	126,287	None-Other	
Construction	2029	1,935,140	None-Other	
	Total	\$2,479,681	Previous Funding	\$0

**Previous Funding** \$0 **Current TYP Funding** \$2,479,681 **Future Funding Required Total Project Cost** \$2,479,681

Comments North Country Council Commission priority project for the 2021-2030 Ten Year Plan

**SOMERSWORTH (40646)** 

Route/Road NH 9 (HIGH STREET), BLACKWATER RD, INDIGO

HILL RD

Scope INTERSECTION SAFETY IMPROVEMENTS; NH

ROUTE 9, BLACKWATER ROAD, INDIGO HILL ROAD

Category INDIVIDUAL PROJECTS

Strategy TIER 2

Phase	Year	Funding	Program
Preliminary Engineering	2023	348,739	None-Highway
Right of Way	2023	136,589	None-Highway
Construction	2025	2,733,801	None-Highway

**Total** \$3,219,129 **Previous Funding** \$110,000 **Current TYP Funding** \$3,219,129 **Future Funding Required** \$0 **Total Project Cost** \$3,329,129

Comments Strafford Regional Planning Commission priority project for the 2017-2026 Ten Year Plan



12/27/2021

**SOMERSWORTH (41741)** 

Route/Road HIGH ST (NH-9) SIGNAL IMPROVEMENTS

Category MANDATED FEDERAL

Scope SIGNAL OPTIMIZATION ON HIGH STREET / NH 9

Strategy TIER 4

**CORRIDOR AT 6 INTERSECTIONS** 

Phase	Year	Funding	Program	
Construction	2023	33,924	HSIP *	
Construction	2023	620,398	CMAQ *	
	Total	\$654,322	Previous Funding	\$100,427
			Current TYP Funding	\$654,322
			Future Funding Required	\$0
			Total Project Cost	\$754,749

**Comments** None

**SOMERSWORTH (42627)** 

Route/Road HIGH STREET & WEST HIGH STRRET

Category INDIVIDUAL PROJECTS

Scope PEDESTRIAN IMPROVEMENTS TO CONNECT

Strategy TIER 5

SCHOOLS TO THE DOWNTOWN.

Phase	Year	Funding	Program	
Preliminary Engineering	2028	140,936	None-Other	
Construction	2030	1,340,455	None-Other	
	Total	\$1,481,391	Previous Funding	\$0

**Current TYP Funding** \$1,481,391 **Future Funding Required** 

**Total Project Cost** \$1,481,391

Comments Strafford Regional Planning Commission priority project for the 2021-2030 Ten Year Plan

STATEWIDE 2021 USGS ORTHOIMAGERY (43368)

Route/Road VARIOUS Category INDIVIDUAL PROJECTS

Scope STATEWIDE USGS 2021 ORTHOIMAGERY

**AQUISITION AND SERVICES** 

Strategy ALL TIERS

Phase	Year	Funding	Program	
State Planning Research	2023	35,281	SPR1	
	Total	\$35,281	Previous Funding	\$1,174,888
			Current TYP Funding	\$35,281
			Future Funding Required	\$0
			Total Project Cost	\$1,210,169



12/27/2021

### STATEWIDE COMPLEX BRIDGE INSPECTION AND EMERGENCY RESPONSE SERVICES (42950)

Route/Road STATEWIDE

Category INDIVIDUAL PROJECTS

Scope STATEWIDE COMPLEX BRIDGE INSPECTION AND

EMERGENCY RESPONSE PROJECT FOR FY 2021,

FY 2022 AND FY 2023

Strategy ALL TIERS

	27.112 2020			
Phase	Year	Funding	Program	
Other	2023	257,000	CBI *	
	Total	\$257,000	Previous Funding	\$500,000
			Current TYP Funding	\$257,000
			<b>Future Funding Required</b>	\$0
			Total Project Cost	\$757,000

Comments None

### STATEWIDE RPC UPWP CONTRACTS 2022-2023 (43432)

Route/Road STATEWIDE RPC

Category MANDATED FEDERAL

Strategy ALL TIERS

Scope SFY 2022-2023 UNIFIED PLANNING WORK

PROGRAM (UPWP) CONTRACTS WITH 9 RPCS

(7/1/21-6/30/2023)

(	0=0)			
Phase	Year	Funding	Program	
State Planning Research	2023	2,540,749	SPR1	
	Total	\$2,540,749	Previous Funding	\$6,740,580

**Current TYP Funding** \$2,540,749 **Future Funding Required** \$0 \$9,281,329

**Total Project Cost** 

Comments None

### **STATEWIDE SPR PART 1 PROGRAM 2022-2023 (43431)**

Route/Road STATEWIDE PLANNING

Category MANDATED FEDERAL

Strategy ALL TIERS

Scope NHDOT SPR PART 1 PROGRAM FOR SFY 2022-2023

FOR NHDOT MANAGED ACTIVITIES (NO RPC

CONTRACTS)

Phase	Year	Funding	Program	
State Planning Research	2023	809,232	SPR1	
	Total	\$809,232	Previous Funding	\$1,897,500

Previous Funding \$1,897,500 \$809,232 **Current TYP Funding Future Funding Required** \$0 **Total Project Cost** \$2,706,732

Comments None



12/27/2021

### STATEWIDE TIER 2 RESURFACING (CENTRAL) (43054)

Route/Road US 3 & NH 104

Category PRESERVATION & MAINTENANCE

Scope PAVEMENT PRESERVATION OF US 3 AND NH 104

Strategy TIER 2

Phase	Year	Funding	Program	
Construction	2023	1,922,360	Pave-T2-Resurf	
	Total	\$1,922,360	Previous Funding	\$55,000
			Current TYP Funding	\$1,922,360
			Future Funding Required	\$0
			Total Project Cost	\$1,977,360

**Comments** None

### STATEWIDE TIER 2 RESURFACING (NORTH) (43052)

Route/Road NH 16 & NH 26

Category PRESERVATION & MAINTENANCE

Scope PAVEMENT PRESERVATION OF NH 16 & NH 26

Strategy TIER 2

Phase	Year	Funding	Program	
Construction	2023	2,374,680	Pave-T2-Resurf	
	Total	\$2,374,680	Previous Funding	\$71,500
			Current TYP Funding	\$2,374,680
			Future Funding Required	\$0
			Total Project Cost	\$2,446,180

**Comments** None

### STATEWIDE TIER 2 RESURFACING (NW) (43053)

Route/Road NH 10/US 302/US 2

Category PRESERVATION & MAINTENANCE

Scope PAVEMENT PRESERVATION OF US 2, NH 10, AND

US 302

Strategy TIER 2

Phase	Year	Funding	Program	
Construction	2023	2,035,440	Pave-T2-Resurf	
	Total	\$2,035,440	Previous Funding	\$60,500
			Current TYP Funding	\$2,035,440
			Future Funding Required	\$0
			Total Project Cost	\$2,095,940



12/27/2021

#### **STATEWIDE, RED LIST BRIDGES (40817)**

Route/Road VARIOUS Category RED LIST BRIDGES

Scope TO REHABILITATE AND RECONSTRUCT STATE RED

LIST BRIDGES

Phase	Year	Funding	Program	
Preliminary Engineering	2027	1,233,318	Other Fed Aid	
Preliminary Engineering	2028	966,636	Other Fed Aid	
Preliminary Engineering	2029	1,303,350	Other Fed Aid	
Preliminary Engineering	2030	1,339,844	Other Fed Aid	
Right of Way	2027	64,911	Other Fed Aid	
Right of Way	2028	33,364	Other Fed Aid	
Right of Way	2029	68,597	Other Fed Aid	
Right of Way	2030	70,518	Other Fed Aid	
Construction	2027	15,349,511	Other Fed Aid	
Construction	2029	11,527,208	Other Fed Aid	
Construction	2030	16,594,581	Other Fed Aid	
Construction	2031	39,957,402	Other Fed Aid	
	Total	\$88,509,241	Previous Funding	\$0
			0 (T)/D = !!	000 500 044

**Current TYP Funding** \$88,509,241 **Future Funding Required** \$0 **Total Project Cost** \$88,509,241

Strategy ALL TIERS

**Comments** None

**STATEWIDE (28956)** 

Route/Road VARIOUS Category MANDATED FEDERAL

Scope INSTALLATION OF CENTERLINE AND SHOULDER

**RUMBLE STRIPS/STRIPES ALONG STATE** 

ROADWAYS.

Phase	Year	Funding	Program
Preliminary Engineering	2023	23,900	HSIP *
Construction	2024	589,666	HSIP *

**Total** \$613,567 **Previous Funding** \$0 **Current TYP Funding** \$613,567 **Future Funding Required** \$0 **Total Project Cost** \$613,567

Strategy ALL TIERS



12/27/2021

**STATEWIDE (40581)** 

Route/Road STATEWIDE Category AIRPORT

Scope PRESERVATION, MODERNIZATION, AND/OR EXPANSION OF AIRPORT FACILITIES; PLANNING

STUDIES.

Strategy ALL TIERS

Phase	Year	Funding	Program	
Other	2023	137,066	Airport Improvement	
Other	2024	704,523	Airport Improvement	
Other	2025	162,956	Airport Improvement	
Other	2026	148,905	Airport Improvement	
Other	2027	172,209	Airport Improvement	
Other	2028	177,031	Airport Improvement	
Other	2029	161,767	Airport Improvement	
Other	2030	187,084	Airport Improvement	
Other	2031	192,322	Airport Improvement	
Other	2032	197,707	Airport Improvement	
	Total	\$2,241,571	Previous Funding	\$0

**Previous Funding** \$0 **Current TYP Funding** \$2,241,571 **Future Funding Required** \$0 **Total Project Cost** \$2,241,571

Comments None

**STATEWIDE (40843)** 

Route/Road VARIOUS Category MANDATED FEDERAL

Scope INSTALLATION OF RUMBLE STRIPS ALONG STATE ROADWAYS.

Strategy ALL TIERS

Phase	Year	Funding	Program	
Preliminary Engineering	2025	59,751	HSIP *	
Construction	2025	537,755	HSIP *	
	Total	\$597,506	Previous Funding	\$0

\$0 **Previous Funding Current TYP Funding** \$597,506 **Future Funding Required** \$0 **Total Project Cost** \$597,506



12/27/2021

**STATEWIDE (40845)** 

Route/Road VARIOUS

Category MANDATED FEDERAL

Scope INSTALLATION OF RUMBLE STRIPS ALONG STATE

Strategy ALL TIERS

ROADWAYS.

Phase	Year	Funding	Program
Preliminary Engineering	2023	23,900	HSIP *
Construction	2023	573,605	HSIP *

\$597,506

Previous Funding \$0
Current TYP Funding \$597,506
Future Funding Required \$0
Total Project Cost \$597,506

Comments None

**STATEWIDE (43104)** 

Route/Road VARIOUS Category BRIDGES

**Total** 

**Scope** UNDERWATER BRIDGE INSPECTION FOR YEARS

Strategy ALL TIERS

2021 TO 2023.

Phase	Year	Funding	Program	
Other	2023	7,309	TRR *	
Other	2023	24,364	BET-STAL-HQ	
Other	2023	61,680	UBI *	
	Total	\$93,353	Previous Funding	\$126,070

Previous Funding \$126,070
Current TYP Funding \$93,353
Future Funding Required \$0
Total Project Cost \$219,423

12/27/2021

STATEWIDE-SPR (15261H)

Route/Road VARIOUS

Category INDIVIDUAL PROJECTS

Scope
AASHTO ENGINEERING TECHNICAL SERVICE

PROGRAMS

Strategy ALL TIERS

Phase	Year	Funding	Program	
State Planning Research	2023	72,371	SPR2	
	Total	\$72,371	Previous Funding	\$64,000
			Current TYP Funding	\$72,371
			Future Funding Required	\$0
			Total Project Cost	\$136,371



12/27/2021

**STATEWIDE (WLDFL)** 

Route/Road VARIOUS Category ROADSIDE

**Scope** NATIVE WILDFLOWER AND LILAC PLANTINGS. STATEWIDE

Strategy ALL TIERS

Phase	Year	Funding	Program	
Preliminary Engineering	2023	10,000	NON-PAR (other)	
Preliminary Engineering	2024	10,000	NON-PAR (other)	
Preliminary Engineering	2025	10,000	NON-PAR (other)	
Preliminary Engineering	2026	10,000	NON-PAR (other)	
Preliminary Engineering	2027	10,000	NON-PAR (other)	
Preliminary Engineering	2028	10,000	NON-PAR (other)	
Preliminary Engineering	2029	10,000	NON-PAR (other)	
Preliminary Engineering	2030	10,000	NON-PAR (other)	
Preliminary Engineering	2031	10,000	NON-PAR (other)	
Preliminary Engineering	2032	10,000	NON-PAR (other)	
Construction	2023	40,000	NON-PAR (other)	
Construction	2024	40,000	NON-PAR (other)	
Construction	2025	40,000	NON-PAR (other)	
Construction	2026	40,000	NON-PAR (other)	
Construction	2027	40,000	NON-PAR (other)	
Construction	2028	40,000	NON-PAR (other)	
Construction	2029	40,000	NON-PAR (other)	
Construction	2030	40,000	NON-PAR (other)	
Construction	2031	40,000	NON-PAR (other)	
Construction	2032	40,000	NON-PAR (other)	
	Total	\$500,000	Previous Funding	\$304,239

Previous Funding \$304,239
Current TYP Funding \$500,000
Future Funding Required \$0
Total Project Cost \$804,239



12/27/2021

**STRATHAM (41711)** 

Route/Road NH108/BUNKER HILL AVENUE

Category INDIVIDUAL PROJECTS

Scope SIGNALIZATION, TURN LANES AND INTERSECTION

REALIGNMENT AT THE NH108/ BUNKER HILL

INTERSECTION.

Strategy TIER 2

Phase	Year	Funding	Program
Preliminary Engineering	2023	92,135	None-Other
Preliminary Engineering	2025	34,299	None-Other
Right of Way	2025	68,597	None-Other
Construction	2027	1,039,681	None-Other

\$1,234,713 Previous Funding \$150,002

Current TYP Funding \$1,234,713

Future Funding Required \$0

Total Project Cost \$1,384,714

Comments Rockingham Planning Commission priority project for the 2019-2028 Ten Year Plan

Total

STRATHAM-GREENLAND (43272)

Route/Road NH 33 Category INDIVIDUAL PROJECTS

Scope IMPLEMENT SAFETY IMPROVEMENTS ALONG NH

33 CORRIDOR

Strategy TIER 2

Phase	Year	Funding	Program	
Construction	2023	1,413,500	HSIP *	
	Total	\$1,413,500	Previous Funding	\$1,595,000
			Current TYP Funding	\$1,413,500
			Future Funding Required	\$0
			Total Project Cost	\$3,008,500



12/27/2021

**SUGAR HILL (24218)** 

Route/Road CRANE HILL ROAD

Category RED LIST BRIDGES

Scope REHAB OR REPLACE CRANE HILL ROAD BRIDGE OVER GALE RIVER-BRIDGE NUMBER IS 202/128.

Strategy TIER 5

Phase	Year	Funding	Program	
Construction	2023	2,050,000	MOBRR *	
	Total	\$2,050,000	Previous Funding	\$245,347
			Current TYP Funding	\$2,050,000
			Future Funding Required	\$0
			Total Project Cost	\$2,295,347

Comments None

**SURRY (41470)** 

Route/Road NH 12 Category BRIDGES

Scope ADDRESS BRIDGE CARRYING NH 12 OVER NHRR

Strategy TIER 2

(ABD) IN THE TOWN OF SURRY (082/040)

Phase	Year	Funding	Program	
Preliminary Engineering	2025	89,626	Bridg-T1-2-Rehab-Rcn	
Construction	2027	947,152	Bridg-T1-2-Rehab-Rcn	
	Total	\$1,036,778	Previous Funding	\$82,500
			Current TYP Funding	\$1,036,778

**Future Funding Required** \$0 **Total Project Cost** \$1,119,278

**Comments** None

**SUTTON - NEW LONDON (40511)** 

Route/Road I-89 Category INTERSTATE MAINTENANCE

Scope PAVEMENT REHAB, BRIDGE AND DRAINAGE

Strategy TIER 1

**Total Project Cost** 

IMPROVEMENTS. MM 28.7 TO MM 31.2-NB/31.6 - SB.

Phase	Year	Funding	Program		
Construction	2023	5,654,000	Pave-T1-Rehab		
	Total	\$5,654,000	Previous Funding	\$13,252,703	
			Current TYP Funding	\$5,654,000	
			Future Funding Required	\$0	

**Comments** None

\$18,906,703



12/27/2021

**SWANZEY (41403)** 

Route/Road CHRISTIAN HILL ROAD OVER NHRR

Category BRIDGES

Scope BRIDGE REPLACEMENT-CHRISTIAN HILL ROAD

OVER NHRR-BR. #098/122

Strategy TIER 5

Phase	Year	Funding	Program
Preliminary Engineering	2024	130,380	SAB *
Right of Way	2024	5,140	SAB *
Construction	2024	974,328	MOBIL

\$1,109,848

**Previous Funding** \$0 **Current TYP Funding** \$1,109,848 **Future Funding Required Total Project Cost** \$1,109,848

**Comments** None

**SWANZEY (42511)** 

Route/Road ASHUELOT TRAIL CHESHIRE TRAIL

Category MANDATED FEDERAL

Strategy TIER 6

Scope CONSTRUCT MULTI-USE PATH ON ABANDONED

RAIL CORRIDORS ASHUELOT TRAIL AND IMPROVE

Total

CHESHIRE TRAIL

Year	Funding	Program	
2027	773,794	TA *	
Total	\$773,794	Previous Funding	\$76,000
	2027	2027 773,794	2027 773,794 TA*

**Current TYP Funding** \$773,794 **Future Funding Required** \$0 **Total Project Cost** \$849,794

Comments None

**TAMWORTH (41434)** 

Route/Road NH ROUTE 113A

Category RED LIST BRIDGES

Scope ADDRESS RED LIST BRIDGE CARRYING NH 113A OVER SWIFT RIVER IN THE TOWN OF TAMWORTH

**Total** 

Strategy TIER 4

(061/091)

Phase	Year	Funding Program	Funding	
Construction	2023	1,130,800 Bridg-T3-4-Rehab-Rcn	1,130,800	Rehab-Rcn

\$1,130,800

**Previous Funding** \$220,000 **Current TYP Funding** \$1,130,800 **Future Funding Required** \$0

**Total Project Cost** \$1,350,800



12/27/2021

**THORNTON (40613)** 

Route/Road NH 49 Category RED LIST BRIDGES

Scope DECK REPLACEMENT AND SCOUR PROTECTION

FOR THE BRIDGE CARRYING NH 49 OVER MAD

RIVER (BR NO 239/152)

Strategy TIER 3

Strategy TIER 4

			(DIV NO 233/132)	1X1VL1X (
	Program	Funding	Year	Phase
	Bridg-T3-4-Rehab-Rcn	4,780,045	2024	Construction
\$650,000	Previous Funding	\$4,780,045	Total	
\$4,780,045	Current TYP Funding			
\$0	<b>Future Funding Required</b>			
\$5,430,045	Total Project Cost			

**Comments** None

**TILTON (29753)** 

Route/Road CALEF HILL ROAD Category INDIVIDUAL PROJECTS

Scope RECONSTRUCT AND RE-CLASSIFY CALEF HILL

ROAD FROM CLARK ROAD NORTH 1.97 MILES TO

Total

SANBORNTON TOWN LINE

PhaseYearFundingProgramConstruction20232,900,000NON-PAR (other)

\$2,900,000

 Previous Funding
 \$350,000

 Current TYP Funding
 \$2,900,000

 Future Funding Required
 \$0

 Total Project Cost
 \$3,250,000

Comments Funding Source: General Funds



12/27/2021

**TILTON (42600)** 

Route/Road MAIN/SCHOOL STREET

Category INDIVIDUAL PROJECTS

Scope INTERSECTION SAFETY IMPROVEMENTS

(ROUNDABOUT)

Strategy TIER 2

Phase	Year	Funding	Program
Preliminary Engineering	2024	581,231	None-Other
Right of Way	2027	315,717	None-Other
Construction	2029	1,416,130	None-Other
Construction	2031	585,856	None-Other

\$2,898,935 **Previous Funding** \$0 **Current TYP Funding** \$2,898,935 **Future Funding Required** \$0 **Total Project Cost** \$2,898,935

Comments Lakes Region Planning Commission priority project for the 2021-2030 Ten Year Plan

Total

TROY - JAFFREY (43443)

Route/Road NH ROUTE 124

Category INDIVIDUAL PROJECTS

Scope REPLACEMENT OF A CROSSING OF 3 CMP PIPES

AT PERKINS POND.

Strategy TIER 3

Phase	Year	Funding	Program	
Right of Way	2023	16,962	CRDR *	
Construction	2023	1,081,836	CRDR *	
	Total	\$1,098,798	Previous Funding	\$184,800

\$1,098,798 **Current TYP Funding Future Funding Required** \$0 **Total Project Cost** \$1,283,598

**Pending Approval** 

12/27/2021

**TROY (40370)** 

Route/Road NH ROUTE 12

Category RED LIST BRIDGES

Scope BRIDGE REPLACEMENT OF BRIDGE CARRYING NH 12 OVER S BRANCH ASHUELOT RIVER (BR NO

Strategy TIER 2

009/114	)			
Phase	Year	Funding	Program	
Construction	2023	3,334,101	Bridg-T1-2-Rehab-Rcn	
	Total	\$3,334,101	Previous Funding	\$1,032,419
			Current TYP Funding	\$3,334,101
			<b>Future Funding Required</b>	\$0
			Total Project Cost	\$4,366,520

Comments None

**TROY (40371)** 

Route/Road NH ROUTE 12 Category RED LIST BRIDGES

Scope REHABILITATION OF OF THE BRIDGE (BR NO

Strategy TIER 2 096/091) CARRYING NH ROUTE 12 OVER NHRR

(ABD)

Phase	Year	Funding	Program	
Construction	2023	2,065,972	Bridg-T1-2-Rehab-Rcn	
	Total	\$2,065,972	Previous Funding	\$1,119,886

**Current TYP Funding** \$2,065,972 **Future Funding Required** \$0

**Total Project Cost** \$3,185,857



12/27/2021

#### WALPOLE, NH - ROCKINGHAM, VT (41720)

Route/Road BRIDGE STREET

Category RED LIST BRIDGES

Scope VILAS BRIDGE REHABILITATION OVER THE CONNECTICUT RIVER.

Strategy TIER 4

Phase	Year	Funding	Program
Preliminary Engineering	2023	63,879	NON-PAR (other)
Preliminary Engineering	2023	848,676	Bridg-T3-4-Rehab-Rcn
Right of Way	2026	4,337	NON-PAR (other)
Right of Way	2026	57,623	Bridg-T3-4-Rehab-Rcn
Construction	2028	334,853	NON-PAR (Vermont)
Construction	2028	4,448,759	Bridg-T3-4-Rehab-Rcn
Construction	2029	836,539	NON-PAR (other)
Construction	2029	11,114,016	Bridg-T3-4-Rehab-Rcn

\$17,708,682

 Previous Funding
 \$0

 Current TYP Funding
 \$17,708,682

 Future Funding Required
 \$0

 Total Project Cost
 \$17,708,682

Comments None

#### **WARNER - SUTTON (15747)**

Route/Road I-89

Category INTERSTATE MAINTENANCE

Scope PAVEMENT REHAB FROM MM 20.5 TO MM 24.2

Total

Strategy TIER 1

Phase	Year	Funding	Program	
Construction	2023	452,320	Pave-T1-Rehab	
Construction	2023	14,624,636	None-Other	
	Total	\$15,076,956	Previous Funding	\$495,000
			Current TYP Funding	\$15,076,956
			Future Funding Required	\$0
			Total Project Cost	\$15,571,956



12/27/2021

**WARNER (40622)** 

Route/Road NH 103 Category RED LIST BRIDGES

Scope DECK REPLACEMENT FOR THE RED LIST BRIDGE CARRYING NH 103 OVER I-89 NB (BR NO 202/136)

Strategy TIER 3

Strategy TIER 3

Phase	Year	Funding	Program	
Construction	2023	1,130,800	Bridg-T3-4-Rehab-Rcn	
	Total	\$1,130,800	Previous Funding	\$250,000
			Current TYP Funding	\$1,130,800
			Future Funding Required	\$0
			Total Project Cost	\$1,380,800

Comments None

**WARNER (43729)** 

Route/Road NH ROUTE 103 Category MANDATED FEDERAL

Scope CONST. 8' WIDE MULTI-USE PATH FOR 3,750 LF

ALONG NH ROUTE

103.

Phase	Year	Funding	Program
Preliminary Engineering	2023	89,502	TA *
Preliminary Engineering	2025	40,536	TA *
Right of Way	2026	27,920	TA *
Construction	2027	518,618	TA *
Construction	2028	531,094	TA *

**Total** \$1,207,669 **Previous Funding** \$0 **Current TYP Funding** \$1,207,669

> **Future Funding Required** \$0 **Total Project Cost** \$1,207,669



12/27/2021

#### **WATERVILLE VALLEY (43734)**

Route/Road VALLEY, TECUMSEH, SNOW'S BROOK ROADS

Category MANDATED FEDERAL

Scope RECONSTRUCT 3,406 LF OF ROADWAY TO

INCLUDE A DEDICATED

BIKE/PED LANE ON VALLEY RD, TECUMSEH RD,

Strategy TIER 5

Year	Funding	Program	
2023	47,084	TA *	
2025	37,319	TA *	
2027	39,438	TA *	
2029	363,976	TA *	
2031	768,351	TA *	
	2023 2025 2027 2029	2023 47,084 2025 37,319 2027 39,438 2029 363,976	2023 47,084 TA * 2025 37,319 TA * 2027 39,438 TA * 2029 363,976 TA *

Total \$1,256,169 P

Previous Funding \$0
Current TYP Funding \$1,256,169
Future Funding Required \$0

Total Project Cost \$1,256,169

Comments None

**WEARE (14338)** 

Route/Road LULL ROAD OVER PEACOCK BROOK

Category BRIDGES

Scope BRIDGE REPLACEMENT-LULL RD OVER PEACOCK

BROOK - BR. #082/045

**Total** 

Strategy TIER 5

Phase	Year	Funding	Program
Preliminary Engineering	2026	118,021	SAB *
Right of Way	2026	5,901	SAB *
Construction	2026	219,519	SAB *
Construction	2027	225,665	SAB *

\$569,106

Previous Funding \$0
Current TYP Funding \$569,106
Future Funding Required \$0

Total Project Cost \$569,106



12/27/2021

**WEARE (41471)** 

Route/Road NH 77 Category BRIDGES

Scope ADDRESS BRIDGE CARRYING NH 77 OVER CANAL 2

CHOATE BROOK IN THE TOWN OF WEARE

(159/178)**Phase** Year **Funding Program** 2024 Preliminary Engineering Bridg-T3-4-Rehab-Rcn 116,246 Preliminary Engineering 2026 122,847 Bridg-T3-4-Rehab-Rcn

Preliminary Engineering 2027 252,574 Bridg-T3-4-Rehab-Rcn Construction 2028 3,245,573 Bridg-T3-4-Rehab-Rcn

> **Total** \$3,737,240 **Previous Funding** \$110,000

> > Category BRIDGES

Strategy TIER 4

**Current TYP Funding** \$3,737,240 **Future Funding Required** \$0

> **Total Project Cost** \$3,847,240

Comments None

**WEBSTER (40810)** 

Route/Road CLOTHESPIN BRIDGE ROAD OVER BLACKWATER

**RIVER** 

Scope BRIDGE REPLACEMENT-CLOTHESPIN BR RD OVER

BLACKWATER RIVER-BR#121/103 & WIDENING

FISHING ACCESS AREA

Strategy TIER 5

Phase	Year	Funding	Program	
Preliminary Engineering	2023	259,155	SAB *	
Right of Way	2023	15,000	SAB *	
Construction	2023	1,984,000	MOBIL	

**Total** \$2,258,155 **Previous Funding** \$0

**Current TYP Funding** \$2,258,155 **Future Funding Required** \$0

**Total Project Cost** \$2,258,155



12/27/2021

**WENTWORTH (40648)** 

Route/Road FRESCOLN ROAD OVER ROCKY BRANCH

Category BRIDGES

Scope BRIDGE REPLACEMENT-FRESCOLN ROAD OVER

ROCKY BRANCH-BR. #108/070

Strategy TIER 5

Phase	Year	Funding	Program	
Construction	2023	99,435	SAB *	
Construction	2023	298,304	FEMA	
	Total	\$397,739	Previous Funding	\$467,565
			Current TYP Funding	\$397,739

Current TYP Funding \$397,739
Future Funding Required \$0

Total Project Cost \$865,304

**Comments** None

WHITEFIELD (40578)

Route/Road MT. WASHINGTON REGIONAL AIRPORT

Category AIRPORT

**Scope** PRESERVATION, MODERNIZATION, AND/OR EXPANSION OF AIRPORT FACILITIES; PLANNING STUDIES.

Strategy ALL TIERS

Phase	Year	Funding	Program	
Other	2023	114,222	Airport Improvement	
Other	2024	528,392	Airport Improvement	
Other	2025	362,124	Airport Improvement	
Other	2026	310,220	Airport Improvement	
Other	2027	287,016	Airport Improvement	
Other	2028	590,104	Airport Improvement	
Other	2029	606,627	Airport Improvement	
Other	2030	623,613	Airport Improvement	
Other	2031	1,068,456	Airport Improvement	
Other	2032	6,615,867	Airport Improvement	
	Total	\$11,106,641	Previous Funding	\$0

Previous Funding \$0
Current TYP Funding \$11,106,641
Future Funding Required \$0
Total Project Cost \$11,106,641



12/27/2021

WHITEFIELD (41582)

**Phase** 

Route/Road LANCASTER RD

Category INDIVIDUAL PROJECTS

Scope ROADWAY RECON & SAFETY IMPROVEMENTS

Year

Strategy TIER 2

			Future Funding Required	\$0
	Total	\$3,517,553	Previous Funding Current TYP Funding	\$116,246 \$3,517,553
Construction	2027	3,416,524	None-Highway	
Right of Way	2025	6,314	None-Highway	
Preliminary Engineering	2025	94,715	None-Highway	

**Program** 

**Funding** 

Total Project Cost \$3,633,800

Comments North Country Council Commission priority project for the 2019-2028 Ten Year Plan

WHITEFIELD (43521)

Route/Road NH 116

Category INDIVIDUAL PROJECTS

Scope PEDESTRIAN IMPROVEMENTS ALONG NH 116 IN WHITEFIELD.

**Total** 

Strategy TIER 3

Phase	Year	Funding	Program
Preliminary Engineering	2027	170,487	None-Highway
Right of Way	2030	20,579	None-Highway
Construction	2032	1,304,867	None-Highway

\$1,495,934

Previous Funding \$0
Current TYP Funding \$1,495,934
Future Funding Required \$0
Total Project Cost \$1,495,934

Comments North Country Council priority project for the 2023-2032 Ten Year Plan



12/27/2021

WILTON - MILFORD - AMHERST - BEDFORD (13692D)

Route/Road NH 101 Category INDIVIDUAL PROJECTS

Scope TRAFFIC AND SAFETY IMPROVEMENTS

CONSISTENT WITH THE INTENT OF THE 2002

**CORRIDOR STUDY** 

Strategy TIER 2

Phase	Year	Funding	Program	
Construction	2023	5,225,537	Other Fed Aid	
Construction	2024	2,918,288	Other Fed Aid	
Construction	2026	7,000,000	Other Fed Aid	
	Total	\$15,143,825	Previous Funding	\$1,853,603

**Current TYP Funding** \$15,143,825 **Future Funding Required** \$0 **Total Project Cost** \$16,997,428

Comments None

**WILTON (15767)** 

Route/Road KING BROOK ROAD Category RED LIST BRIDGES

Scope BRIDGE REHABILITATION-KING BROOK RD OVER

KING BROOK-BR. #074/060

Strategy TIER 5

Phase	Year	Funding	Program	
Construction	2023	562,116	SAB *	
	Total	\$562,116	Previous Funding	\$677,805
			Current TYP Funding	\$562,116
			Future Funding Required	\$0
			Total Project Cost	\$1,239,921



12/27/2021

**WILTON (15768)** 

Route/Road OLD COUNTY FARM ROAD

Category BRIDGES

Scope BRIDGE REPLACEMENT-OLD COUNTY FARM RD

**Total** 

Strategy TIER 5

OVER BLOOD BROOK-BR. #060/118

Phase	Year	Funding	Program
Preliminary Engineering	2023	63,143	SAB *
Right of Way	2024	5,901	SAB *
Construction	2025	484,066	SAB *

\$553,110

Previous Funding \$0
Current TYP Funding \$553,110
Future Funding Required \$0
Total Project Cost \$553,110

**Comments** None

**WILTON (43540)** 

Route/Road NH 31 Category INDIVIDUAL PROJECTS

Scope NEW PEDESTRIAN BRIDGE TO CONNECT BURNS/FOREST RDS - WILTON RIVERWALK

Strategy TIER 6

Phase	Year	Funding	Program
Preliminary Engineering	2027	160,729	None-Other
Right of Way	2030	24,945	None-Other
Construction	2032	797,419	None-Other

 Total
 \$983,092
 Previous Funding
 \$0

 Current TYP Funding
 \$983,092

 Future Funding Required
 \$0

 Total Project Cost
 \$983,092

Comments Nashua Regional Planning Commission priority project for the 2023-2032 Ten Year Plan



12/27/2021

**WINDHAM (40665)** 

Route/Road NH 28 AND ROULSTON ROAD

Category INDIVIDUAL PROJECTS

Scope INTERSECTION IMPROVEMENTS, ROULSTON ROAD

Strategy TIER 2

AND NH ROUTE 28 (ROCKINGHAM ROAD)

Phase	Year	Funding	Program
Preliminary Engineering	2023	20,343	None-Highway
Preliminary Engineering	2024	30,712	None-Highway
Right of Way	2025	11,360	None-Highway
Construction	2026	1,511,030	None-Highway

\$1,573,445 Previous Funding \$82,500

Current TYP Funding \$1,573,445

Future Funding Required \$0

Total Project Cost \$1,655,945

Comments Southern New Hampshire Planning Commission priority project for the 2017-2026 Ten Year Plan

Total

**WOLFEBORO (29615)** 

Route/Road NH 28 Category INDIVIDUAL PROJECTS

**Scope** IMPROVEMENTS FROM NH 109 TO ALTON TOWN

Strategy TIER 2

LINE

Phase	Year	Funding	Program	
Preliminary Engineering	2023	308,983	None-Highway	
Construction	2024	11,043,210	None-Highway	
Construction	2025	1,525,738	None-Highway	
	Total	\$12,877,931	Previous Funding	\$1,237,500

Current TYP Funding \$12,877,931
Future Funding Required \$0

Total Project Cost \$14,115,431

Comments Lakes Region Planning Commission priority project for the 2015-2024 Ten Year Plan



12/27/2021

WOODSTOCK (27713)

Route/Road NH ROUTE 175

Category RED LIST BRIDGES

Scope BRIDGE REHAB OF RED LIST BRIDGE CARRYING

NH 175 OVER PEMIGEWASSET RIVER (177/148)

Strategy TIER 3

Phase	Year	Funding	Program	
Construction	2024	3,585,034	Bridg-T3-4-Rehab-Rcn	
	Total	\$3,585,034	Previous Funding	\$950,000
			Current TYP Funding	\$3,585,034
			<b>Future Funding Required</b>	\$0
			Total Project Cost	\$4,535,034

Comments None

#### WOODSTOCK (43438)

Route/Road NH 112, KANCAMAGUS

Category BRIDGES

Strategy TIER 3

Scope ADDRESS BRIDGE (170/159) CARRYING NH 112

OVER PEMIGEWASSET RIVER IN THE TOWN OF

**Total** 

WOODSTOCK

Phase	Year	Funding	Program
Preliminary Engineering	2027	122,847	Bridg-T3-4-Rehab-Rcn
Preliminary Engineering	2028	63,143	Bridg-T3-4-Rehab-Rcn
Preliminary Engineering	2029	32,456	Bridg-T3-4-Rehab-Rcn
Preliminary Engineering	2030	33,364	Bridg-T3-4-Rehab-Rcn
Right of Way	2029	6,491	Bridg-T3-4-Rehab-Rcn
Construction	2030	667,290	Bridg-T3-4-Rehab-Rcn

\$925,592

**Previous Funding** \$0 **Current TYP Funding** \$925,592 **Future Funding Required Total Project Cost** \$925,592



12/27/2021

#### BET-MAR-HQ (STATEWIDE PROGRAMMATIC) (BET-MAR-HQ)

Route/Road STATE HIGHWAYS

Category ROADSIDE

Scope STATEWIDE PAVEMENT MARKINGS

Strategy TIER 1

Phase	Year	Funding	Program
Construction	2023	300,000	BET-MAR-HQ
Construction	2024	300,000	BET-MAR-HQ
Construction	2025	300,000	BET-MAR-HQ
Construction	2026	300,000	BET-MAR-HQ
Construction	2027	300,000	BET-MAR-HQ
Construction	2028	300,000	BET-MAR-HQ
Construction	2029	300,000	BET-MAR-HQ
Construction	2030	300,000	BET-MAR-HQ
Construction	2031	300,000	BET-MAR-HQ
Construction	2032	300,000	BET-MAR-HQ
	Total	\$3,000,000	

Comments

None

#### BETTERMENT FORCE ACCOUNT DISTRICT 1 (STATEWIDE PROGRAMMATIC) (BET-FA-1)

Route/Road DISTRICT 1 Category ROADSIDE

Scope THIS PROJECT RECONSTRUCTS, CONSTRUCTS, &

MAKES IMPROVEMENTS TO EXISTING HWY

ASSETS IN DISTRICT

k	Strategy	TIER 1

Phase	Year	Funding	Program
Construction	2023	500,000	BET-FA-1
Construction	2024	500,000	BET-FA-1
Construction	2025	500,000	BET-FA-1
Construction	2026	500,000	BET-FA-1
Construction	2027	500,000	BET-FA-1
Construction	2028	500,000	BET-FA-1
Construction	2029	500,000	BET-FA-1
Construction	2030	500,000	BET-FA-1
Construction	2031	500,000	BET-FA-1
Construction	2032	500,000	BET-FA-1
	Total	\$5,000,000	

Total

\$5,000,000



12/27/2021

#### BETTERMENT FORCE ACCOUNT DISTRICT 2 (STATEWIDE PROGRAMMATIC) (BET-FA-2)

Route/Road DISTRICT 2 STATE HIGHWAYS

Category ROADSIDE

Scope THIS PROJECT RECONSTRUCTS, CONSTRUCTS, &

MAKES IMPROVEMENTS TO EXISTING HWY

ASSETS IN DISTRICT

Strategy TIER 1

Phase	Year	Funding	Program
Construction	2023	500,000	BET-FA-2
Construction	2024	500,000	BET-FA-2
Construction	2025	500,000	BET-FA-2
Construction	2026	500,000	BET-FA-2
Construction	2027	500,000	BET-FA-2
Construction	2028	500,000	BET-FA-2
Construction	2029	500,000	BET-FA-2
Construction	2030	500,000	BET-FA-2
Construction	2031	500,000	BET-FA-2
Construction	2032	500,000	BET-FA-2
	Total	\$5,000,000	

Comments

None

#### BETTERMENT FORCE ACCOUNT DISTRICT 3 (STATEWIDE PROGRAMMATIC) (BET-FA-3)

Route/Road DISTRICT 3 STATE HIGHWAYS

Category ROADSIDE

Strategy TIER 1

Scope THIS PROJECT RECONSTRUCTS, CONSTRUCTS, & MAKES IMPROVEMENTS TO EXISTING HWY

X WAKES IMPROVEWENTS TO EXISTING TW

ASSETS IN DISTRICT

Construction         2023         500,000         BET-FA-3           Construction         2024         500,000         BET-FA-3           Construction         2025         500,000         BET-FA-3           Construction         2026         500,000         BET-FA-3           Construction         2027         500,000         BET-FA-3           Construction         2028         500,000         BET-FA-3           Construction         2029         500,000         BET-FA-3           Construction         2030         500,000         BET-FA-3           Construction         2031         500,000         BET-FA-3           Construction         2032         500,000         BET-FA-3	Phase	Year	Funding	Program
Construction       2025       500,000       BET-FA-3         Construction       2026       500,000       BET-FA-3         Construction       2027       500,000       BET-FA-3         Construction       2028       500,000       BET-FA-3         Construction       2029       500,000       BET-FA-3         Construction       2030       500,000       BET-FA-3         Construction       2031       500,000       BET-FA-3	Construction	2023	500,000	BET-FA-3
Construction       2026       500,000       BET-FA-3         Construction       2027       500,000       BET-FA-3         Construction       2028       500,000       BET-FA-3         Construction       2029       500,000       BET-FA-3         Construction       2030       500,000       BET-FA-3         Construction       2031       500,000       BET-FA-3	Construction	2024	500,000	BET-FA-3
Construction       2027       500,000       BET-FA-3         Construction       2028       500,000       BET-FA-3         Construction       2029       500,000       BET-FA-3         Construction       2030       500,000       BET-FA-3         Construction       2031       500,000       BET-FA-3	Construction	2025	500,000	BET-FA-3
Construction         2028         500,000         BET-FA-3           Construction         2029         500,000         BET-FA-3           Construction         2030         500,000         BET-FA-3           Construction         2031         500,000         BET-FA-3	Construction	2026	500,000	BET-FA-3
Construction         2029         500,000         BET-FA-3           Construction         2030         500,000         BET-FA-3           Construction         2031         500,000         BET-FA-3	Construction	2027	500,000	BET-FA-3
Construction         2030         500,000         BET-FA-3           Construction         2031         500,000         BET-FA-3	Construction	2028	500,000	BET-FA-3
Construction 2031 500,000 BET-FA-3	Construction	2029	500,000	BET-FA-3
	Construction	2030	500,000	BET-FA-3
Construction 2032 500,000 BET-FA-3	Construction	2031	500,000	BET-FA-3
	Construction	2032	500,000	BET-FA-3

Total

\$5,000,000



12/27/2021

#### BETTERMENT FORCE ACCOUNT DISTRICT 4 (STATEWIDE PROGRAMMATIC) (BET-FA-4)

Route/Road DISTRICT 4 STATE HIGHWAYS

Category ROADSIDE

Scope THIS PROJECT RECONSTRUCTS, CONSTRUCTS, & MAKES IMPROVEMENTS TO EXISTING HWY

ASSETS IN DISTRICT

Strategy TIER 4

Phase	Year	Funding	Program
Construction	2023	500,000	BET-FA-4
Construction	2024	500,000	BET-FA-4
Construction	2025	500,000	BET-FA-4
Construction	2026	500,000	BET-FA-4
Construction	2027	500,000	BET-FA-4
Construction	2028	500,000	BET-FA-4
Construction	2029	500,000	BET-FA-4
Construction	2030	500,000	BET-FA-4
Construction	2031	500,000	BET-FA-4
Construction	2032	500,000	BET-FA-4
	Total	\$5,000,000	

Comments

None

#### BETTERMENT FORCE ACCOUNT DISTRICT 5 (STATEWIDE PROGRAMMATIC) (BET-FA-5)

Route/Road DISTRICT 5 STATE HIGHWAYS

Category ROADSIDE

Strategy TIER 1

Scope THIS PROJECT RECONSTRUCTS, CONSTRUCTS, &

MAKES IMPROVEMENTS TO EXISTING HWY

**Total** 

ASSETS IN DISTRICT

Phase Year **Funding Program** Construction 2023 500,000 BET-FA-5 Construction 2024 500,000 BET-FA-5 Construction 500,000 2025 BET-FA-5 Construction 2026 500,000 BET-FA-5 BET-FA-5 Construction 2027 500,000 Construction 2028 500,000 BET-FA-5 Construction 2029 500,000 BET-FA-5 2030 Construction 500,000 BET-FA-5 Construction 2031 500,000 BET-FA-5 Construction 2032 500,000 BET-FA-5

\$5,000,000

Comments None

Includes inflation and indirects using program



12/27/2021

#### BETTERMENT FORCE ACCOUNT DISTRICT 6 (STATEWIDE PROGRAMMATIC) (BET-FA-6)

Route/Road DISTRICT 6 STATE HIGHWAYS

Category ROADSIDE

 $\textbf{Scope} \quad \textbf{THIS PROJECT RECONSTRUCTS, CONSTRUCTS,} \\$ 

Strategy ALL TIERS

& MAKES IMPROVEMENTS TO EXISTING HWY

ASSETS IN DISTRICT

Phase	Year	Funding	Program
Construction	2023	500,000	BET-FA-6
Construction	2024	500,000	BET-FA-6
Construction	2025	500,000	BET-FA-6
Construction	2026	500,000	BET-FA-6
Construction	2027	500,000	BET-FA-6
Construction	2028	500,000	BET-FA-6
Construction	2029	500,000	BET-FA-6
Construction	2030	500,000	BET-FA-6
Construction	2031	500,000	BET-FA-6
Construction	2032	500,000	BET-FA-6
	Total	\$5,000,000	

Comments

None

NH AIM PROGRAM (STATEWIDE PROGRAMMATIC) (AIR)

Route/Road VARIOUS AIRPORTS

Category AIRPORT

Strategy ALL TIERS

Scope AIRPORT IMPROVEMENT AND MAINTENANCE PROJECTS FUNDED BY THE AIRWAY

TOLL(AVIATION FUEL FEE)

Phase	Year	Funding	Program
Other	2023	281,250	AIR
Other	2024	281,250	AIR
Other	2025	281,250	AIR
Other	2026	281,250	AIR
Other	2027	281,250	AIR
Other	2028	281,250	AIR
Other	2029	281,250	AIR
Other	2030	281,250	AIR
Other	2031	281,250	AIR
Other	2032	281,250	AIR
	Total	\$2.042.E00	

Total

\$2,812,500



12/27/2021

#### PROGRAM (STATEWIDE PROGRAMMATIC) (NSTI)

Route/Road NATIONAL SUMMER TRANSPORTATION INSTITUTE Category INDIVIDUAL PROJECTS

Scope PROGRAMMATIC PROJECT AS A COOPERATIVE PROJECT AGREEMENT (CPA) WITH THE UNIVERSITY OF NEW HAMPSHIRE.

Strategy ALL TIERS

01117			
Phase	Year	Funding	Program
Other	2023	61,000	NSTI
Other	2024	61,000	NSTI
Other	2025	61,000	NSTI
Other	2026	61,000	NSTI
Other	2027	61,000	NSTI
Other	2028	61,000	NSTI
Other	2029	61,000	NSTI
Other	2030	61,000	NSTI
Other	2031	61,000	NSTI
Other	2032	62,000	NSTI
	Total	\$611,000	



12/27/2021

#### PROGRAM (STATEWIDE PROGRAMMATIC) (ADA)

Route/Road VARIOUS Category ROADSIDE

**Scope** UPGRADES TO SIDE WALKS, CURB RAMPS, AND SIGNALS TO BE COMPLIANT WITH ADA LAWS.

Strategy ALL TIERS

Phase	Year	Funding	Program
Preliminary Engineering	2023	85,000	ADA-Trans
Preliminary Engineering	2025	85,000	ADA-Trans
Preliminary Engineering	2027	100,000	ADA-Trans
Preliminary Engineering	2029	100,000	ADA-Trans
Preliminary Engineering	2031	130,000	ADA-Trans
Right of Way	2023	10,000	ADA-Trans
Right of Way	2025	10,000	ADA-Trans
Right of Way	2027	10,000	ADA-Trans
Right of Way	2029	10,000	ADA-Trans
Right of Way	2031	10,000	ADA-Trans
Construction	2024	355,000	ADA-Trans
Construction	2026	355,000	ADA-Trans
Construction	2028	370,000	ADA-Trans
Construction	2030	370,000	ADA-Trans
Construction	2032	400,000	ADA-Trans
	Tatal	£0.400.000	

Total \$2,400,000



12/27/2021

#### PROGRAM (STATEWIDE PROGRAMMATIC) (BET-BMT-BD)

Route/Road STATE BRIDGES Category BRIDGES

**Scope** PRESERVATION OF STATE OWNED BRIDGES

Strategy ALL TIERS

Phase	Year	Funding	Program
Construction	2023	750,000	BET-BMT-BD
Construction	2024	750,000	BET-BMT-BD
Construction	2025	750,000	BET-BMT-BD
Construction	2026	750,000	BET-BMT-BD
Construction	2027	750,000	BET-BMT-BD
Construction	2028	750,000	BET-BMT-BD
Construction	2029	750,000	BET-BMT-BD
Construction	2030	750,000	BET-BMT-BD
Construction	2031	750,000	BET-BMT-BD
Construction	2032	750,000	BET-BMT-BD
	Total	\$7,500,000	

Comments None

PROGRAM (STATEWIDE PROGRAMMATIC) (BET-BMT-HQ)

Route/Road VARIOUS BRIDGE SITE STATEWIDE

Category BRIDGES

Strategy ALL TIERS

Scope STATEWIDE BETTERMENT PROGRAM FOR BRIDGE

PRESERVATION, REHABILITATION AND

RECONSTRUCTION

Phase	Year	Funding	Program
Construction	2023	750,000	BET-BMT-HQ
Construction	2024	750,000	BET-BMT-HQ
Construction	2025	750,000	BET-BMT-HQ
Construction	2026	750,000	BET-BMT-HQ
Construction	2027	750,000	BET-BMT-HQ
Construction	2028	750,000	BET-BMT-HQ
Construction	2029	750,000	BET-BMT-HQ
Construction	2030	750,000	BET-BMT-HQ
Construction	2031	750,000	BET-BMT-HQ
Construction	2032	750,000	BET-BMT-HQ
		4= -00 000	

Total \$7,500,000



12/27/2021

#### PROGRAM (STATEWIDE PROGRAMMATIC) (BET-DRG-HQ)

Route/Road ALL STATE HIGHWAYS

Category ROADSIDE

Scope INCLUDES DRAINAGE STRUCTURE REPAIR OR REPLACEMENT ON ALL STATE HIGHWAYS.

Strategy ALL TIERS

Phase	Year	Funding	Program
Construction	2023	1,000,000	BET-DRG-HQ
Construction	2024	1,000,000	BET-DRG-HQ
Construction	2025	1,000,000	BET-DRG-HQ
Construction	2026	1,000,000	BET-DRG-HQ
Construction	2027	1,000,000	BET-DRG-HQ
Construction	2028	1,000,000	BET-DRG-HQ
Construction	2029	1,000,000	BET-DRG-HQ
Construction	2030	1,000,000	BET-DRG-HQ
Construction	2031	1,000,000	BET-DRG-HQ
Construction	2032	1,000,000	BET-DRG-HQ
	Total	\$10,000,000	

Comments

None

#### PROGRAM (STATEWIDE PROGRAMMATIC) (BET-SEU-HQ)

Route/Road INTERSECTIONS ON STATE HIGHWAYS

Category ROADSIDE

Scope UPGRADING CAPABILITY, MODERNIZING, & TOADDRESS ADDED PHASING OF TRAFFIC SIGNAL

Strategy TIER 1

EQUIP. STATEWIDE

Phase	Year	Funding	Program
Construction	2023	250,000	BET-SEU-HQ
Construction	2024	250,000	BET-SEU-HQ
Construction	2025	250,000	BET-SEU-HQ
Construction	2026	250,000	BET-SEU-HQ
Construction	2027	250,000	BET-SEU-HQ
Construction	2028	250,000	BET-SEU-HQ
Construction	2029	250,000	BET-SEU-HQ
Construction	2030	250,000	BET-SEU-HQ
Construction	2031	250,000	BET-SEU-HQ
Construction	2032	250,000	BET-SEU-HQ
		40 -00 000	

Total

\$2,500,000



12/27/2021

#### PROGRAM (STATEWIDE PROGRAMMATIC) (BET-STAL-HQ)

Route/Road STATEWIDE HWYS & BRIDGES IN ALL DISTRICTS

Category ROADSIDE

Scope VARIOUS REPAIR PROJECTS THAT ARE

Strategy ALL TIERS

APPROVED THAT DO NOT ORIGINATE IN ANY OTHER PLANNED BET PROGRAM.

Phase	Year	Funding	Program
Construction	2023	1,700,000	BET-STAL-HQ
Construction	2024	1,450,000	BET-STAL-HQ
Construction	2025	1,250,000	BET-STAL-HQ
Construction	2026	1,000,000	BET-STAL-HQ
Construction	2027	1,000,000	BET-STAL-HQ
Construction	2028	1,000,000	BET-STAL-HQ
Construction	2029	1,000,000	BET-STAL-HQ
Construction	2030	1,000,000	BET-STAL-HQ
Construction	2031	1,000,000	BET-STAL-HQ
Construction	2032	1,000,000	BET-STAL-HQ
	Total	\$11,400,000	

Total \$11,400,000

None Comments



12/27/2021

#### PROGRAM (STATEWIDE PROGRAMMATIC) (BRDG-HIB-M&P)

Route/Road VARIOUS Category BRIDGES

**Scope** MAINTENANCE AND PRESERVATION EFFORTS FOR HIGH INVESTMENT BRIDGES

Strategy ALL TIERS

Preliminary Engineering 2023  Preliminary Engineering 2024  Preliminary Engineering 2025	100,000 100,000 100,000	Bridg-HIB-Main-Pres Bridg-HIB-Main-Pres
		Bridg-HIB-Main-Pres
Preliminary Engineering 2025	100 000	•
, , ,	100,000	Bridg-HIB-Main-Pres
Preliminary Engineering 2026	100,000	Bridg-HIB-Main-Pres
Preliminary Engineering 2027	100,000	Bridg-HIB-Main-Pres
Preliminary Engineering 2028	100,000	Bridg-HIB-Main-Pres
Preliminary Engineering 2029	100,000	Bridg-HIB-Main-Pres
Preliminary Engineering 2030	100,000	Bridg-HIB-Main-Pres
Preliminary Engineering 2031	100,000	Bridg-HIB-Main-Pres
Preliminary Engineering 2032	100,000	Bridg-HIB-Main-Pres
Right of Way 2023	20,000	Bridg-HIB-Main-Pres
Right of Way 2024	20,000	Bridg-HIB-Main-Pres
Right of Way 2025	20,000	Bridg-HIB-Main-Pres
Right of Way 2026	20,000	Bridg-HIB-Main-Pres
Right of Way 2027	20,000	Bridg-HIB-Main-Pres
Right of Way 2028	20,000	Bridg-HIB-Main-Pres
Right of Way 2029	20,000	Bridg-HIB-Main-Pres
Right of Way 2030	20,000	Bridg-HIB-Main-Pres
Right of Way 2031	20,000	Bridg-HIB-Main-Pres
Right of Way 2032	20,000	Bridg-HIB-Main-Pres
Construction 2023	216,460	Bridg-HIB-Main-Pres
Construction 2024	135,721	Bridg-HIB-Main-Pres
Construction 2025	829,478	Bridg-HIB-Main-Pres
Construction 2026	3,100,000	Bridg-HIB-Main-Pres
Construction 2027	3,400,000	Bridg-HIB-Main-Pres
Construction 2028	3,400,000	Bridg-HIB-Main-Pres
Construction 2029	4,100,000	Bridg-HIB-Main-Pres
Construction 2030	4,100,000	Bridg-HIB-Main-Pres
Construction 2031	4,400,000	Bridg-HIB-Main-Pres
Construction 2032	4,400,000	Bridg-HIB-Main-Pres

Total \$29,281,659



12/27/2021

#### PROGRAM (STATEWIDE PROGRAMMATIC) (BRDG-T1/2-M&P)

Route/Road TIER 1-2 BRIDGES

Category BRIDGES

**Scope** MAINTENANCE & PRESERVATION OF TIER 1 & 2 BRIDGES.

Strategy TIER 1

Phase	Year	Funding	Program
Preliminary Engineering	2023	96,034	Bridg-T1-2-Main-Pres
Preliminary Engineering	2024	100,000	Bridg-T1-2-Main-Pres
Preliminary Engineering	2025	100,000	Bridg-T1-2-Main-Pres
Preliminary Engineering	2026	100,000	Bridg-T1-2-Main-Pres
Preliminary Engineering	2027	100,000	Bridg-T1-2-Main-Pres
Preliminary Engineering	2028	100,000	Bridg-T1-2-Main-Pres
Preliminary Engineering	2029	100,000	Bridg-T1-2-Main-Pres
Preliminary Engineering	2030	100,000	Bridg-T1-2-Main-Pres
Preliminary Engineering	2031	100,000	Bridg-T1-2-Main-Pres
Preliminary Engineering	2032	100,000	Bridg-T1-2-Main-Pres
Right of Way	2023	25,000	Bridg-T1-2-Main-Pres
Right of Way	2024	25,000	Bridg-T1-2-Main-Pres
Right of Way	2025	25,000	Bridg-T1-2-Main-Pres
Right of Way	2026	25,000	Bridg-T1-2-Main-Pres
Right of Way	2027	25,000	Bridg-T1-2-Main-Pres
Right of Way	2028	25,000	Bridg-T1-2-Main-Pres
Right of Way	2029	25,000	Bridg-T1-2-Main-Pres
Right of Way	2030	25,000	Bridg-T1-2-Main-Pres
Right of Way	2031	25,000	Bridg-T1-2-Main-Pres
Right of Way	2032	25,000	Bridg-T1-2-Main-Pres
Construction	2023	5,983,970	Bridg-T1-2-Main-Pres
Construction	2024	3,635,557	Bridg-T1-2-Main-Pres
Construction	2025	8,600,000	Bridg-T1-2-Main-Pres
Construction	2026	8,275,443	Bridg-T1-2-Main-Pres
Construction	2027	9,800,000	Bridg-T1-2-Main-Pres
Construction	2028	7,852,656	Bridg-T1-2-Main-Pres

13,175,000

13,175,000

13,984,384

14,075,000

Bridg-T1-2-Main-Pres

Bridg-T1-2-Main-Pres Bridg-T1-2-Main-Pres

Bridg-T1-2-Main-Pres

Total \$99,803,044

2029

2030

2031

2032

Comments None

Construction

Construction

Construction

Construction



**Phase** 

### 2023 - 2032 Ten Year Plan

12/27/2021

#### PROGRAM (STATEWIDE PROGRAMMATIC) (BRDG-T3/4-M&P)

Route/Road TIER 3-4 BRIDGES Category BRIDGES

Scope MAINTENANCE AND PRESERVATION OF TIER 3 & 4 BRIDGES.

Year

2025

2026

2027

2028

2029

2030

2031

2032

Strategy TIER 3

Preliminary Engineering	2023	11,920 Bridg-T3-4-Main-Pres
Preliminary Engineering	2024	50,000 Bridg-T3-4-Main-Pres
Preliminary Engineering	2025	50,000 Bridg-T3-4-Main-Pres
Preliminary Engineering	2026	50,000 Bridg-T3-4-Main-Pres
Preliminary Engineering	2027	50,000 Bridg-T3-4-Main-Pres
Preliminary Engineering	2028	50,000 Bridg-T3-4-Main-Pres
Preliminary Engineering	2029	50,000 Bridg-T3-4-Main-Pres
Preliminary Engineering	2030	50,000 Bridg-T3-4-Main-Pres
Preliminary Engineering	2031	50,000 Bridg-T3-4-Main-Pres
Preliminary Engineering	2032	50,000 Bridg-T3-4-Main-Pres
Right of Way	2023	10,000 Bridg-T3-4-Main-Pres
Right of Way	2024	10,000 Bridg-T3-4-Main-Pres
Right of Way	2025	10,000 Bridg-T3-4-Main-Pres
Right of Way	2026	10,000 Bridg-T3-4-Main-Pres
Right of Way	2027	10,000 Bridg-T3-4-Main-Pres
Right of Way	2028	10,000 Bridg-T3-4-Main-Pres
Right of Way	2029	10,000 Bridg-T3-4-Main-Pres
Right of Way	2030	10,000 Bridg-T3-4-Main-Pres
Right of Way	2031	10,000 Bridg-T3-4-Main-Pres
Right of Way	2032	10,000 Bridg-T3-4-Main-Pres
Construction	2023	3,800,000 Bridg-T3-4-Main-Pres
Construction	2024	1,737,538 Bridg-T3-4-Main-Pres

3,900,000

3,900,000

4,400,000

4,400,000

6,840,000

6,810,382

7,103,000

7,103,000

Bridg-T3-4-Main-Pres

Bridg-T3-4-Main-Pres

Bridg-T3-4-Main-Pres

Bridg-T3-4-Main-Pres

Bridg-T3-4-Main-Pres

Bridg-T3-4-Main-Pres

Bridg-T3-4-Main-Pres

Bridg-T3-4-Main-Pres

**Funding** 

**Program** 

Total \$50,555,840

Comments None

Construction

Construction

Construction

Construction

Construction

Construction

Construction

Construction



12/27/2021

#### PROGRAM (STATEWIDE PROGRAMMATIC) (CBI)

Route/Road VARIOUS Category BRIDGES

Scope COMPLEX BRIDGE INSPECTION (PARENT)

Strategy ALL TIERS

Phase	Year	Funding	Program
Other	2023	13,000	CBI *
Other	2024	270,000	CBI *
Other	2025	270,000	CBI *
Other	2026	270,000	CBI *
Other	2027	290,000	CBI *
Other	2028	290,000	CBI *
Other	2029	290,000	CBI *
Other	2030	290,000	CBI *
Other	2031	310,000	CBI *
Other	2032	310,000	CBI *
	Total	\$2 CO2 OOO	

Total \$2,603,000

Comments

None



12/27/2021

#### PROGRAM (STATEWIDE PROGRAMMATIC) (CMAQ)

Route/Road VARIOUS Category MANDATED FEDERAL

**Scope** CONGESTION MITIGATION AND AIR QUALITY(CMAQ) (ANNUAL PROJECT)

Strategy ALL TIERS

Phase	Year	Funding	Program	
Preliminary Engineering	2023	58,792	CMAQ *	
Preliminary Engineering	2024	200,000	CMAQ *	
Preliminary Engineering	2025	200,000	CMAQ *	
Preliminary Engineering	2026	200,000	CMAQ *	
Preliminary Engineering	2027	200,000	CMAQ *	
Preliminary Engineering	2028	250,000	CMAQ *	
Preliminary Engineering	2029	250,000	CMAQ *	
Preliminary Engineering	2030	250,000	CMAQ *	
Preliminary Engineering	2031	250,000	CMAQ *	
Preliminary Engineering	2032	250,000	CMAQ *	
Right of Way	2023	74,300	CMAQ *	
Right of Way	2024	50,000	CMAQ *	
Right of Way	2025	50,000	CMAQ *	
Right of Way	2026	50,000	CMAQ *	
Right of Way	2027	50,000	CMAQ *	
Right of Way	2028	100,000	CMAQ *	
Right of Way	2029	100,000	CMAQ *	
Right of Way	2030	100,000	CMAQ *	
Right of Way	2031	100,000	CMAQ *	
Right of Way	2032	100,000	CMAQ *	
Construction	2023	1,239,031	CMAQ *	
Construction	2024	1,602,064	CMAQ *	
Construction	2025	1,520,760	CMAQ *	
Construction	2026	1,921,174	CMAQ *	
Construction	2027	1,876,134	CMAQ *	
Construction	2028	2,553,910	CMAQ *	
Construction	2029	2,828,427	CMAQ *	
Construction	2030	4,557,314	CMAQ *	
Construction	2031	4,557,314	CMAQ *	
Construction	2032	4,557,314	CMAQ *	
Other	2023	4,850,000	CMAQ *	
Other	2024	4,850,000	CMAQ *	
Other	2025	4,850,000	CMAQ *	
Other	2026	4,850,000	CMAQ *	



#### 12/27/2021

Other	2027	4,850,000	CMAQ *
Other	2028	4,850,000	CMAQ *
Other	2029	4,850,000	CMAQ *
Other	2030	4,850,000	CMAQ *
Other	2031	4,850,000	CMAQ *
Other	2032	4,850,000	CMAQ *

Total \$78,596,534

Comments None

#### PROGRAM (STATEWIDE PROGRAMMATIC) (COAST5307)

Route/Road VARIOUS Category TRANSIT

Scope COAST OPERATING, ADA, CAPITAL PM, PLANNING, FTA 5307 FUNDS PLUS PENDING CMAQ-TO-FTA TRANSFER.

Strategy ALL TIERS

Phase	Year	Funding	Program
	- I Gai	- I dildilig	1 Togram
Other	2023	3,344,303	COAST5307
Other	2024	3,419,055	COAST5307
Other	2025	3,495,459	COAST5307
Other	2026	3,573,552	COAST5307
Other	2027	3,653,370	COAST5307
Other	2028	3,734,951	COAST5307
Other	2029	3,818,334	COAST5307
Other	2030	3,903,559	COAST5307
Other	2031	3,903,559	COAST5307
Other	2032	3,903,559	COAST5307
	Total	\$36,749,701	



12/27/2021

### PROGRAM (STATEWIDE PROGRAMMATIC) (CORRST)

Route/Road VARIOUS Category INDIVIDUAL PROJECTS

Scope CORRIDOR STUDIES STATEWIDE

Strategy ALL TIERS

Phase	Year	Funding	Program
Other	2023	700,000	CORRST
Other	2024	700,000	CORRST
Other	2025	700,000	CORRST
Other	2026	700,000	CORRST
Other	2027	700,000	CORRST
Other	2028	700,000	CORRST
Other	2029	700,000	CORRST
Other	2030	700,000	CORRST
Other	2031	700,000	CORRST
Other	2032	700,000	CORRST
	Total	\$7,000,000	

Total \$7,000,000

Comments

None



12/27/2021

#### PROGRAM (STATEWIDE PROGRAMMATIC) (CRDR)

Route/Road VARIOUS Category ROADSIDE

Scope CULVERT REPLACEMENT/REHABILITATION & DRAINAGE REPAIRS (ANNUAL PROJECT)

Strategy ALL TIERS

Phase	Year	Funding	Program	
Preliminary Engineering	2023	100,000	CRDR *	
Preliminary Engineering	2024	100,000	CRDR *	
Preliminary Engineering	2025	100,000	CRDR *	
Preliminary Engineering	2026	200,000	CRDR *	
Preliminary Engineering	2027	200,000	CRDR *	
Preliminary Engineering	2028	200,000	CRDR *	
Preliminary Engineering	2029	200,000	CRDR *	
Preliminary Engineering	2030	200,000	CRDR *	
Preliminary Engineering	2031	200,000	CRDR *	
Preliminary Engineering	2032	200,000	CRDR *	
Right of Way	2023	1,120	CRDR *	
Right of Way	2024	25,000	CRDR *	
Right of Way	2025	30,000	CRDR *	
Right of Way	2026	30,000	CRDR *	
Right of Way	2027	30,000	CRDR *	
Right of Way	2028	30,000	CRDR *	
Right of Way	2029	30,000	CRDR *	
Right of Way	2030	30,000	CRDR *	
Right of Way	2031	30,000	CRDR *	
Right of Way	2032	30,000	CRDR *	
Construction	2023	2,263,628	CRDR *	
Construction	2024	2,058,230	CRDR *	
Construction	2025	4,120,000	CRDR *	
Construction	2026	5,436,030	CRDR *	
Construction	2027	6,515,000	CRDR *	
Construction	2028	6,515,000	CRDR *	
Construction	2029	4,515,000	CRDR *	
Construction	2030	4,995,000	CRDR *	
Construction	2031	6,765,000	CRDR *	
Construction	2032	6,765,000	CRDR *	
Other	2023	5,000	CRDR *	
Other	2024	5,000	CRDR *	
Other	2025	5,000	CRDR *	
Other	2026	5,000	CRDR *	



12/27/2021

Other	2027	5,000	CRDR *
Other	2028	5,000	CRDR *
Other	2029	5,000	CRDR *
Other	2030	5,000	CRDR *
Other	2031	5,000	CRDR *
Other	2032	5,000	CRDR *

Total \$51,964,008

Comments None

PROGRAM (STATEWIDE PROGRAMMATIC) (DBE)

Route/Road DISADVANTAGED BUSINESS ENTERPRISE

Category MANDATED FEDERAL

Strategy TIER 6

Scope IN HOUSE ADMINISTRATION OF THE FHWA SUPPORTIVE PROGRAM: "DBE COMPLIANCE

MONITORING (ANNUAL PROGRAM)

Phase	Year	Funding	Program
Other	2023	79,300	DBE
Other	2024	79,300	DBE
Other	2025	79,300	DBE
Other	2026	79,300	DBE
Other	2027	79,300	DBE
Other	2028	79,300	DBE
Other	2029	79,300	DBE
Other	2030	79,300	DBE
Other	2031	79,300	DBE
Other	2032	80,600	DBE
	Total	\$794,300	

Comments

None



12/27/2021

#### PROGRAM (STATEWIDE PROGRAMMATIC) (ENV-POST-CON)

Route/Road STATEWIDE Category INDIVIDUAL PROJECTS

Scope ENVIRONMENTAL COMMITMENTS FOR POST-CONSTRUCTION OBLIGATIONS.

Strategy ALL TIERS

Phase	Year	Funding	Program
Other	2023	100,000	ENV-POST-CON
Other	2024	100,000	ENV-POST-CON
Other	2025	100,000	ENV-POST-CON
Other	2026	100,000	ENV-POST-CON
Other	2027	100,000	ENV-POST-CON
Other	2028	100,000	ENV-POST-CON
Other	2029	100,000	ENV-POST-CON
Other	2030	100,000	ENV-POST-CON
Other	2031	100,000	ENV-POST-CON
Other	2032	100,000	ENV-POST-CON
	Total	\$1,000,000	

Comments None

PROGRAM (STATEWIDE PROGRAMMATIC) (EV\_INFRA)

Route/Road VARIOUS Category MANDATED FEDERAL

Scope ELECTRIC VEHICLE INFRASTRUCTURE PROGRAM

Strategy ALL TIERS

Phase	Year	Funding	Program
Preliminary Engineering	2023	346,000	EV_INFRA
Preliminary Engineering	2024	346,000	EV_INFRA
Preliminary Engineering	2025	346,000	EV_INFRA
Preliminary Engineering	2026	346,000	EV_INFRA
Preliminary Engineering	2027	346,000	EV_INFRA
Construction	2023	3,114,000	EV_INFRA
Construction	2024	3,114,000	EV_INFRA
Construction	2025	3,114,000	EV_INFRA
Construction	2026	3,114,000	EV_INFRA
Construction	2027	3,114,000	EV_INFRA

Total \$17,300,000



12/27/2021

#### PROGRAM (STATEWIDE PROGRAMMATIC) (FLAP)

Route/Road VARIOUS Category MANDATED FEDERAL

Scope IMPR. TRANSPORTATION FACILITIES THAT

ACCESS FEDERAL LANDS {FLAP} (APPLICATION TO

EFL REQUIRED)

Strategy ALL TIERS

Phase	Year	Funding	Program
Preliminary Engineering	2023	50,000	FLAP
Preliminary Engineering	2024	50,000	FLAP
Preliminary Engineering	2025	50,000	FLAP
Preliminary Engineering	2026	50,000	FLAP
Preliminary Engineering	2027	50,000	FLAP
Preliminary Engineering	2028	50,000	FLAP
Preliminary Engineering	2029	50,000	FLAP
Preliminary Engineering	2030	50,000	FLAP
Preliminary Engineering	2031	20,000	FLAP
Preliminary Engineering	2032	20,000	FLAP
Right of Way	2023	25,000	FLAP
Right of Way	2024	25,000	FLAP
Right of Way	2025	25,000	FLAP
Right of Way	2026	25,000	FLAP
Right of Way	2027	25,000	FLAP
Right of Way	2028	25,000	FLAP
Right of Way	2029	25,000	FLAP
Right of Way	2030	25,000	FLAP
Right of Way	2031	25,000	FLAP
Right of Way	2032	25,000	FLAP
Construction	2023	352,000	FLAP
Construction	2024	352,000	FLAP
Construction	2025	352,000	FLAP
Construction	2026	352,000	FLAP
Construction	2027	352,000	FLAP
Construction	2028	352,000	FLAP
Construction	2029	352,000	FLAP
Construction	2030	352,000	FLAP
Construction	2031	345,400	FLAP
Construction	2032	351,800	FLAP
	Total	\$4 203 200	

Total \$4,203,200



12/27/2021

#### PROGRAM (STATEWIDE PROGRAMMATIC) (FTA5307)

Route/Road BOSTON URBANIZED AREA (UZA)

Category TRANSIT

Scope BOSTON URBANIZED AREA (UZA) FTA SECTION 5307 APPORTIONED FUNDS FOR NHDOT TRANSIT Strategy ALL TIERS

PROJECTS.

Phase	Year	Funding	Program
Other	2023	5,122,598	FTA5307_NHDOT
Other	2024	5,219,293	FTA5307_NHDOT
Other	2025	5,317,761	FTA5307_NHDOT
Other	2026	5,418,032	FTA5307_NHDOT
Other	2027	5,520,139	FTA5307_NHDOT
Other	2028	5,624,113	FTA5307_NHDOT
Other	2029	5,790,649	FTA5307_NHDOT
Other	2030	5,900,153	FTA5307_NHDOT
Other	2031	6,845,066	FTA5307_NHDOT
Other	2032	6,981,968	FTA5307_NHDOT
	Total	\$57,739,772	

None Comments

PROGRAM (STATEWIDE PROGRAMMATIC) (FTA5310)

Route/Road VARIOUS Category TRANSIT

Scope CAPITAL, MOBILITY MGMT, AND OPERATING FOR SENIORS & INDIVIDUALS W/ DISABILITIES - FTA

Strategy ALL TIERS

5310 PROGRAM

Phase	Year	Funding	Program
Other	2023	3,183,236	FTA5310
Other	2024	3,246,901	FTA5310
Other	2025	3,311,839	FTA5310
Other	2026	3,378,076	FTA5310
Other	2027	3,445,638	FTA5310
Other	2028	3,514,550	FTA5310
Other	2029	3,584,841	FTA5310
Other	2030	3,656,538	FTA5310
Other	2031	3,729,669	FTA5310
Other	2032	3,804,262	FTA5310

Total \$34,855,550



12/27/2021

#### PROGRAM (STATEWIDE PROGRAMMATIC) (FTA5311)

Route/Road VARIOUS Category TRANSIT

Scope NONURBANIZED AREA (RURAL) FORMULA PROGRAM - FTA SECTION 5311 PROGRAM Strategy ALL TIERS

Phase	Year	Funding	Program
Other	2023	9,623,128	FTA5311
Other	2024	9,815,590	FTA5311
Other	2025	10,011,902	FTA5311
Other	2026	10,212,140	FTA5311
Other	2027	10,416,383	FTA5311
Other	2028	10,624,711	FTA5311
Other	2029	10,837,205	FTA5311
Other	2030	11,053,949	FTA5311
Other	2031	11,275,028	FTA5311
Other	2032	11,500,528	FTA5311
	Total	\$105,370,564	

Comments

None

### PROGRAM (STATEWIDE PROGRAMMATIC) (FTA5339)

Route/Road VARIOUS Category TRANSIT

Scope CAPITAL BUS AND BUS FACILITIES - FTA 5339 PROGRAM FOR STATEWIDE PUBLIC **TRANSPORTATION** 

Strategy ALL TIERS

Phase	Year	Funding	Program
Other	2023	9,762,404	FTA5339
Other	2024	5,495,153	FTA5339
Other	2025	5,605,056	FTA5339
Other	2026	5,717,157	FTA5339
Other	2027	5,831,500	FTA5339
Other	2028	5,948,130	FTA5339
Other	2029	6,067,092	FTA5339
Other	2030	6,188,434	FTA5339
Other	2031	6,312,203	FTA5339
Other	2032	6,438,447	FTA5339

Total \$63,365,576

Comments None



12/27/2021

#### PROGRAM (STATEWIDE PROGRAMMATIC) (GRR)

Route/Road VARIOUS Category ROADSIDE

Scope GUARDRAIL REPLACEMENT [FEDERAL AID GUARDRAIL IMPROVEMENT PROGRAM] (ANNUAL

PROJECT)

Strategy ALL TIERS

T NOJECT)			
Phase	Year	Funding	Program
Preliminary Engineering	2023	150,000	GRR *
Preliminary Engineering	2024	150,000	GRR *
Preliminary Engineering	2025	150,000	GRR *
Preliminary Engineering	2026	150,000	GRR *
Preliminary Engineering	2027	150,000	GRR *
Preliminary Engineering	2028	150,000	GRR *
Preliminary Engineering	2029	150,000	GRR *
Preliminary Engineering	2030	150,000	GRR *
Preliminary Engineering	2031	150,000	GRR *
Preliminary Engineering	2032	150,000	GRR *
Right of Way	2023	5,000	GRR *
Right of Way	2024	5,000	GRR *
Right of Way	2025	5,000	GRR *
Right of Way	2026	5,000	GRR *
Right of Way	2027	5,000	GRR *
Right of Way	2028	5,000	GRR *
Right of Way	2029	5,000	GRR *
Right of Way	2030	5,000	GRR *
Right of Way	2031	5,000	GRR *
Right of Way	2032	5,000	GRR *
Construction	2023	2,055,000	GRR *
Construction	2024	2,055,000	GRR *
Construction	2025	2,055,000	GRR *
Construction	2026	2,055,000	GRR *
Construction	2027	2,230,000	GRR *
Construction	2028	2,230,000	GRR *
Construction	2029	2,230,000	GRR *
Construction	2030	2,230,000	GRR *
Construction	2031	2,430,888	GRR *
Construction	2032	2,430,888	GRR *
	Total	\$23 551 776	

Total \$23,551,776



12/27/2021

### PROGRAM (STATEWIDE PROGRAMMATIC) (HSIP)

Route/Road VARIOUS Category MANDATED FEDERAL

Scope HIGHWAY SAFETY IMPROVEMENT PROGRAM (HSIP)

Strategy ALL TIERS

Phase	Year	Funding	Program
Preliminary Engineering	2023	452,200	HSIP *
Preliminary Engineering	2024	500,000	HSIP *
Preliminary Engineering	2025	440,249	HSIP *
Preliminary Engineering	2026	500,000	HSIP *
Preliminary Engineering	2027	500,000	HSIP *
Preliminary Engineering	2028	500,000	HSIP *
Preliminary Engineering	2029	500,000	HSIP *
Preliminary Engineering	2030	500,000	HSIP *
Preliminary Engineering	2031	500,000	HSIP *
Preliminary Engineering	2032	500,000	HSIP *
Right of Way	2023	150,000	HSIP *
Right of Way	2024	150,000	HSIP *
Right of Way	2025	150,000	HSIP *
Right of Way	2026	150,000	HSIP *
Right of Way	2027	150,000	HSIP *
Right of Way	2028	150,000	HSIP *
Right of Way	2029	150,000	HSIP *
Right of Way	2030	150,000	HSIP *
Right of Way	2031	150,000	HSIP *
Right of Way	2032	150,000	HSIP *
Construction	2023	3,902,879	HSIP *
Construction	2024	11,129,493	HSIP *
Construction	2025	11,554,295	HSIP *
Construction	2026	12,414,464	HSIP *
Construction	2027	12,414,464	HSIP *
Construction	2028	12,414,464	HSIP *
Construction	2029	12,414,464	HSIP *
Construction	2030	12,414,464	HSIP *
Construction	2031	12,414,464	HSIP *
Construction	2032	12,414,464	HSIP *
Other	2023	143,460	HSIP *
Other	2024	200,000	HSIP *
Other	2025	200,000	HSIP *
Other	2026	200,000	HSIP *



#### 12/27/2021

Other	2027	200,000	HSIP *
Other	2028	200,000	HSIP *
Other	2029	200,000	HSIP *
Other	2030	200,000	HSIP *
Other	2031	200,000	HSIP *
Other	2032	200,000	HSIP *

Total \$121,823,824

Comments None

PROGRAM (STATEWIDE PROGRAMMATIC) (LTAP)

Route/Road LOCAL TECHNOLOGY ASSISTANCE PROGRAM

Category MANDATED FEDERAL

Strategy ALL TIERS

Scope LOCAL TECHNOLOGY ASSISTANCE PROGRAM (LTAP) ADMINISTERED BY THE TECHNOLOGY

TRANSFER CENTER @ UNH

Phase Year **Funding Program** Other 2023 183,000 LTAP Other 2024 183,000 LTAP Other 2025 183,000 LTAP Other 2026 183,000 LTAP Other 2027 183,000 LTAP Other 2028 183,000 LTAP Other 2029 183,000 LTAP Other 2030 183,000 LTAP Other 2031 183,000 LTAP 2032 Other 186,000 LTAP \$1,833,000

Comments

None

PROGRAM (STATEWIDE PROGRAMMATIC) (MOBIL)

Route/Road VARIOUS Category BRIDGES

Total

Scope MUNCIPAL BRIDGE REHABILITATION AND REPLACE Strategy TIER 5

**PROJECTS** 

Phase	Year	Funding	Program
Construction	2023	2,032,652	MOBIL
Construction	2024	680,548	MOBIL
Construction	2025	1,564,757	MOBIL
Construction	2026	2,784,821	MOBIL
Construction	2027	6,750,000	MOBIL

**Total** \$13,812,778

None Comments



12/27/2021

#### PROGRAM (STATEWIDE PROGRAMMATIC) (MOBRR)

Route/Road VARIOUS Category BRIDGES

**Scope** MUNICIPAL OWNED BRIDGE REHABILITATION & REPLACEMENT PROJECTS (MOBRR PROGRAM)

Strategy ALL TIERS

Phase	Year	Funding	Program
Preliminary Engineering	2023	6,360	MOBRR *
Preliminary Engineering	2024	341,482	MOBRR *
Preliminary Engineering	2025	500,000	MOBRR *
Preliminary Engineering	2026	100,000	MOBRR *
Preliminary Engineering	2027	100,000	MOBRR *
Preliminary Engineering	2028	100,000	MOBRR *
Preliminary Engineering	2029	100,000	MOBRR *
Preliminary Engineering	2030	100,000	MOBRR *
Preliminary Engineering	2031	100,000	MOBRR *
Preliminary Engineering	2032	100,000	MOBRR *
Right of Way	2023	0	MOBRR *
Right of Way	2024	261	MOBRR *
Right of Way	2025	94,568	MOBRR *
Right of Way	2026	25,000	MOBRR *
Right of Way	2027	25,000	MOBRR *
Right of Way	2028	25,000	MOBRR *
Right of Way	2029	25,000	MOBRR *
Right of Way	2030	25,000	MOBRR *
Right of Way	2031	25,000	MOBRR *
Right of Way	2032	25,000	MOBRR *
Construction	2023	415,781	MOBRR *
Construction	2024	1,245,624	MOBRR *
Construction	2025	1,293,144	MOBRR *
Construction	2026	5,236,104	MOBRR *
Construction	2027	6,442,871	MOBRR *
Construction	2028	3,274,219	MOBRR *
Construction	2029	5,704,197	MOBRR *
Construction	2030	7,700,000	MOBRR *
Construction	2031	7,700,000	MOBRR *
Construction	2032	7,700,000	MOBRR *

Total \$48,529,611



12/27/2021

#### PROGRAM (STATEWIDE PROGRAMMATIC) (MTA5307)

Route/Road MANCHESTER TRANSIT AUTHORITY (MTA)

Category TRANSIT

Scope MTA OPERATING, ADA, CAPITAL PM, PLANNING UTILIZING FTA SECTION 5307 FUNDS. INCLUDES CART AREA.

Strategy ALL TIERS

Phase	Year	Funding	Program
Other	2023	4,360,639	MTA5307
Other	2024	4,445,579	MTA5307
Other	2025	4,532,218	MTA5307
Other	2026	4,620,589	MTA5307
Other	2027	4,710,728	MTA5307
Other	2028	4,802,670	MTA5307
Other	2029	4,896,451	MTA5307
Other	2030	4,992,107	MTA5307
Other	2031	5,091,949	MTA5307
Other	2032	5,193,788	MTA5307
	Total	\$47,646,718	

Comments

None

PROGRAM (STATEWIDE PROGRAMMATIC) (MTA5310)

Route/Road MANCHESTER TRANSIT AUTHORITY (MTA)

Category TRANSIT

Scope FUNDING FOR SENIORS AND INDIVIDUALS W/DISABILITIES. ANNUAL FTA SECTION 5310 APPORTIONMENT - CART.

Strategy ALL TIERS

Phase	Year	Funding	Program
Other	2023	156,803	CART5310
Other	2024	159,939	CART5310
Other	2025	163,138	CART5310
Other	2026	166,401	CART5310
Other	2027	169,729	CART5310
Other	2028	173,123	CART5310
Other	2029	176,586	CART5310
Other	2030	180,117	CART5310
Other	2031	183,719	CART5310
Other	2032	187,393	CART5310
	Total	\$1.716.049	

Total

\$1,716,948



12/27/2021

PROGRAM (STATEWIDE PROGRAMMATIC) (MTA5339)

Route/Road MANCHESTER TRANSIT AUTHORITY (MTA)

Category TRANSIT

Scope FUNDING FOR CAPITAL VEHICLES AND EQUIPMENT FOR CART AREA. ANNUAL FTA Strategy ALL TIERS

SECTION 5339 APPORTIONMENT.

Phase	Year	Funding	Program
Other	2023	50,325	CART5339
Other	2024	51,332	CART5339
Other	2025	52,359	CART5339
Other	2026	54,474	CART5339
Other	2027	55,563	CART5339
Other	2028	56,675	CART5339
Other	2029	57,808	CART5339
Other	2030	58,964	CART5339
Other	2031	60,143	CART5339
Other	2032	61,346	CART5339
	Total	\$558.989	

None Comments

PROGRAM (STATEWIDE PROGRAMMATIC) (NTS5307)

Route/Road NASHUA TRANSIT SYSTEM (NTS)

Category TRANSIT

Strategy ALL TIERS

Scope FTA 5307 FORMULA FUNDS FOR CAPITAL PLANNING, PREVENTATIVE MAINTENANCE, ADA &

**OPERATING ASSISTANCE** 

Phase	Year	Funding	Program
Other	2023	2,758,423	NTS5307
Other	2024	2,813,592	NTS5307
Other	2025	2,869,863	NTS5307
Other	2026	2,927,261	NTS5307
Other	2027	2,985,806	NTS5307
Other	2028	3,045,522	NTS5307
Other	2029	3,106,433	NTS5307
Other	2030	3,168,561	NTS5307
Other	2031	3,231,932	NTS5307
Other	2032	3,296,571	NTS5307
	T-4-1	#00 000 004	

Total \$30,203,964



12/27/2021

#### PROGRAM (STATEWIDE PROGRAMMATIC) (NTS5310)

Route/Road NASHUA TRANSIT SYSTEM (NTS)

Category TRANSIT

Scope TRADITIONAL/NONTRADITIONAL 5310 PROJECTS IMPROVING MOBILITY OF SENIORS & INDIVIDUALS

Strategy ALL TIERS

W/DISABILITIES

Phase	Year	Funding	Program	
Other	2023	176,041	NTS5310	
Other	2024	179,562	NTS5310	
Other	2025	183,153	NTS5310	
Other	2026	186,816	NTS5310	
Other	2027	190,552	NTS5310	
Other	2028	194,363	NTS5310	
Other	2029	198,251	NTS5310	
Other	2030	202,216	NTS5310	
Other	2031	206,260	NTS5310	
Other	2032	210,385	NTS5310	
	Total	\$1,927,599		

Comments None

PROGRAM (STATEWIDE PROGRAMMATIC) (NTS5339)

Route/Road NASHUA TRANSIT SYSTEM (NTS)

**Category** TRANSIT

Scope FTA 5339 FORMULA FUNDS FOR BUS & BUS RELATED EQUIPMENT & FACILITIES CAPITAL

Strategy ALL TIERS

PROJECTS

Phase	Year	Funding	Program
Other	2023	170,329	NTS5339
Other	2024	173,736	NTS5339
Other	2025	177,210	NTS5339
Other	2026	180,755	NTS5339
Other	2027	184,370	NTS5339
Other	2028	188,057	NTS5339
Other	2029	191,818	NTS5339
Other	2030	195,655	NTS5339
Other	2031	199,568	NTS5339
Other	2032	203,559	NTS5339
		A	

Total \$1,865,057



12/27/2021

#### PROGRAM (STATEWIDE PROGRAMMATIC) (OJT/SS)

Route/Road OJT/SS Category MANDATED FEDERAL

Scope ON THE JOB TRAINING FOR MINORITY AND WOMEN TO REACH JOURNEYMAN STATUS IN THE CONSTRUCTION INDUSTRY

Strategy TIER 6

CON	STRUCTION INDUSTRY.		
Phase	Year	Funding	Program
Other	2023	36,600	OJT/SS
Other	2024	36,600	OJT/SS
Other	2025	36,600	OJT/SS
Other	2026	36,600	OJT/SS
Other	2027	36,600	OJT/SS
Other	2028	36,600	OJT/SS
Other	2029	36,600	OJT/SS
Other	2030	36,600	OJT/SS
Other	2031	36,600	OJT/SS
Other	2032	37,200	OJT/SS
	Total	\$366,600	



12/27/2021

### PROGRAM (STATEWIDE PROGRAMMATIC) (PAVE-T1-RESURF)

Route/Road TIER 1 HIGHWAYS

Category PRESERVATION & MAINTENANCE

Scope RESURFACE TIER 1 HIGHWAYS

Strategy TIER 1

2023 2024 2025 2026	243,460 300,000 300,000	Pave-T1-Resurf Pave-T1-Resurf Pave-T1-Resurf
2025 2026	300,000	
2026	•	Pave-T1-Resurf
	200 200	
	300,000	Pave-T1-Resurf
2027	300,000	Pave-T1-Resurf
2028	300,000	Pave-T1-Resurf
2029	300,000	Pave-T1-Resurf
2030	300,000	Pave-T1-Resurf
2031	300,000	Pave-T1-Resurf
2032	300,000	Pave-T1-Resurf
2023	11,303,800	Pave-T1-Resurf
2024	10,210,090	Pave-T1-Resurf
2025	9,892,971	Pave-T1-Resurf
2026	13,000,000	Pave-T1-Resurf
2027	15,250,000	Pave-T1-Resurf
2028	15,250,000	Pave-T1-Resurf
2029	19,200,000	Pave-T1-Resurf
2030	19,200,000	Pave-T1-Resurf
2031	21,200,000	Pave-T1-Resurf
2032	21,200,000	Pave-T1-Resurf
	2028 2029 2030 2031 2032 2023 2024 2025 2026 2027 2028 2029 2030 2031	2028       300,000         2029       300,000         2030       300,000         2031       300,000         2032       300,000         2023       11,303,800         2024       10,210,090         2025       9,892,971         2026       13,000,000         2027       15,250,000         2028       15,250,000         2029       19,200,000         2030       19,200,000         2031       21,200,000         2032       21,200,000

Total \$158,650,321



12/27/2021

#### PROGRAM (STATEWIDE PROGRAMMATIC) (PAVE-T2-REHAB)

Route/Road TIER 2 HIGHWAYS

Category PRESERVATION & MAINTENANCE

Scope REHAB OF TIER 2 ROADS.

Strategy TIER 2

Phase	Year	Funding	Program
Preliminary Engineering	2023	125,000	Pave-T2-Rehab
Preliminary Engineering	2024	125,000	Pave-T2-Rehab
Preliminary Engineering	2025	125,000	Pave-T2-Rehab
Preliminary Engineering	2026	125,000	Pave-T2-Rehab
Preliminary Engineering	2027	125,000	Pave-T2-Rehab
Preliminary Engineering	2028	125,000	Pave-T2-Rehab
Preliminary Engineering	2029	125,000	Pave-T2-Rehab
Preliminary Engineering	2030	125,000	Pave-T2-Rehab
Preliminary Engineering	2031	125,000	Pave-T2-Rehab
Preliminary Engineering	2032	125,000	Pave-T2-Rehab
Right of Way	2023	30,000	Pave-T2-Rehab
Right of Way	2024	30,000	Pave-T2-Rehab
Right of Way	2025	30,000	Pave-T2-Rehab
Right of Way	2026	30,000	Pave-T2-Rehab
Right of Way	2027	30,000	Pave-T2-Rehab
Right of Way	2028	30,000	Pave-T2-Rehab
Right of Way	2029	30,000	Pave-T2-Rehab
Right of Way	2030	30,000	Pave-T2-Rehab
Right of Way	2031	30,000	Pave-T2-Rehab
Right of Way	2032	30,000	Pave-T2-Rehab
Construction	2023	249,432	Pave-T2-Rehab
Construction	2024	1,136,000	Pave-T2-Rehab
Construction	2025	2,800,000	Pave-T2-Rehab
Construction	2026	2,800,000	Pave-T2-Rehab
Construction	2027	3,100,000	Pave-T2-Rehab
Construction	2028	3,100,000	Pave-T2-Rehab
Construction	2029	5,100,000	Pave-T2-Rehab
Construction	2030	5,100,000	Pave-T2-Rehab
Construction	2031	5,750,000	Pave-T2-Rehab
Construction	2032	5,750,000	Pave-T2-Rehab
	Total	\$26 A25 A22	

Total \$36,435,432



12/27/2021

#### PROGRAM (STATEWIDE PROGRAMMATIC) (PAVE-T2-RESURF)

Route/Road TIER 2 HIGHWAYS

Category PRESERVATION & MAINTENANCE

Scope RESURFACING TIER 2 ROADWAYS

Strategy TIER 2

Phase	Year	Funding	Program
Preliminary Engineering	2023	300,000	Pave-T2-Resurf
Preliminary Engineering	2024	300,000	Pave-T2-Resurf
Preliminary Engineering	2025	300,000	Pave-T2-Resurf
Preliminary Engineering	2026	300,000	Pave-T2-Resurf
Preliminary Engineering	2027	300,000	Pave-T2-Resurf
Preliminary Engineering	2028	300,000	Pave-T2-Resurf
Preliminary Engineering	2029	300,000	Pave-T2-Resurf
Preliminary Engineering	2030	300,000	Pave-T2-Resurf
Preliminary Engineering	2031	300,000	Pave-T2-Resurf
Preliminary Engineering	2032	300,000	Pave-T2-Resurf
Right of Way	2023	25,000	Pave-T2-Resurf
Right of Way	2024	25,000	Pave-T2-Resurf
Right of Way	2025	25,000	Pave-T2-Resurf
Right of Way	2026	25,000	Pave-T2-Resurf
Right of Way	2027	25,000	Pave-T2-Resurf
Right of Way	2028	25,000	Pave-T2-Resurf
Right of Way	2029	50,000	Pave-T2-Resurf
Right of Way	2030	50,000	Pave-T2-Resurf
Right of Way	2031	50,000	Pave-T2-Resurf
Right of Way	2032	50,000	Pave-T2-Resurf
Construction	2023	300,375	Pave-T2-Resurf
Construction	2024	21,461,507	Pave-T2-Resurf
Construction	2025	37,175,000	Pave-T2-Resurf
Construction	2026	37,175,000	Pave-T2-Resurf
Construction	2027	38,675,000	Pave-T2-Resurf
Construction	2028	38,675,000	Pave-T2-Resurf
Construction	2029	43,150,000	Pave-T2-Resurf
Construction	2030	43,150,000	Pave-T2-Resurf
Construction	2031	44,150,000	Pave-T2-Resurf
Construction	2032	44,150,000	Pave-T2-Resurf
	Total	\$254 A44 002	

Total \$351,411,882



12/27/2021

#### PROGRAM (STATEWIDE PROGRAMMATIC) (PAVE-T3/4-REHAB)

Route/Road TIER 3-4 ROADS

Category PRESERVATION & MAINTENANCE

Scope REHAB OF TIER 3 & 4 ROADS.

Strategy TIER 3

Phase	Year	Funding	Program
Construction	2023	43,830	Pave-T3-4-Rehab
Construction	2024	357,845	Pave-T3-4-Rehab
Construction	2025	1,375,000	Pave-T3-4-Rehab
Construction	2026	1,375,000	Pave-T3-4-Rehab
Construction	2027	1,200,000	Pave-T3-4-Rehab
Construction	2028	1,000,000	Pave-T3-4-Rehab
	Total	\$5,351,675	

Comments None

PROGRAM (STATEWIDE PROGRAMMATIC) (PAVE-T3/4-RESUR)

Route/Road TIER 3/4 HIGHWAYS

Category PRESERVATION & MAINTENANCE

Scope RESURFACING TIER 3 AND 4 ROADWAYS.

Strategy TIER 3

Phase	Year	Funding	Program
Preliminary Engineering	2031	205,000	Pave-T3-4-Resurf
Preliminary Engineering	2032	205,000	Pave-T3-4-Resurf
Right of Way	2031	35,000	Pave-T3-4-Resurf
Right of Way	2032	35,000	Pave-T3-4-Resurf
Construction	2023	36,028	Pave-T3-4-Resurf
Construction	2024	3,275,610	Pave-T3-4-Resurf
Construction	2025	19,850,000	Pave-T3-4-Resurf
Construction	2026	8,975,000	Pave-T3-4-Resurf
Construction	2027	8,975,000	Pave-T3-4-Resurf
Construction	2028	8,975,000	Pave-T3-4-Resurf
Construction	2029	11,025,000	Pave-T3-4-Resurf
Construction	2030	10,825,000	Pave-T3-4-Resurf
Construction	2031	11,685,000	Pave-T3-4-Resurf
Construction	2032	11,510,000	Pave-T3-4-Resurf
		40-044-000	

Total \$95,611,638



12/27/2021

#### PROGRAM (STATEWIDE PROGRAMMATIC) (PVMRK)

Route/Road VARIOUS Category ROADSIDE

Scope STATEWIDE PAVEMENT MARKING ANNUAL

**PROJECT** 

Strategy ALL TIERS

Phase	Year	Funding	Program
Preliminary Engineering	2023	1,000	PVMRK
Preliminary Engineering	2024	1,000	PVMRK
Preliminary Engineering	2025	1,000	PVMRK
Preliminary Engineering	2026	1,000	PVMRK
Preliminary Engineering	2027	1,000	PVMRK
Preliminary Engineering	2028	1,000	PVMRK
Preliminary Engineering	2029	1,000	PVMRK
Preliminary Engineering	2030	1,000	PVMRK
Preliminary Engineering	2031	1,000	PVMRK
Preliminary Engineering	2032	1,000	PVMRK
Construction	2023	3,349,000	PVMRK
Construction	2024	3,349,000	PVMRK
Construction	2025	3,349,000	PVMRK
Construction	2026	3,349,000	PVMRK
Construction	2027	3,599,000	PVMRK
Construction	2028	3,599,000	PVMRK
Construction	2029	3,599,000	PVMRK
Construction	2030	3,599,000	PVMRK
Construction	2031	3,999,000	PVMRK
Construction	2032	3,999,000	PVMRK
	<b>-</b>	205 000 000	

Total \$35,800,000

None Comments



12/27/2021

#### PROGRAM (STATEWIDE PROGRAMMATIC) (RCTRL)

Route/Road VARIOUS Category MANDATED FEDERAL

Scope RECREATIONAL TRAILS FUND ACT- PROJECTS SELECTED ANNUALLY

Strategy TIER 6

Phase	Year	Funding	Program	
Other	2023	1,906,250	RECTRAILS	
Other	2024	1,906,250	RECTRAILS	
Other	2025	1,906,250	RECTRAILS	
Other	2026	1,906,250	RECTRAILS	
Other	2027	1,906,250	RECTRAILS	
Other	2028	1,906,250	RECTRAILS	
Other	2029	1,906,250	RECTRAILS	
Other	2030	1,906,250	RECTRAILS	
Other	2031	1,906,250	RECTRAILS	
Other	2032	1,937,500	RECTRAILS	
	Total	\$10 003 750		_

Total \$19,093,750

Comments

None



12/27/2021

#### PROGRAM (STATEWIDE PROGRAMMATIC) (RRRCS)

Route/Road STATEWIDE RAILROAD CROSSINGS

Category MANDATED FEDERAL

Scope RECONSTRUCTION OF CROSSINGS, SIGNALS, & RELATED WORK (ANNUAL PROJECT)

Strategy ALL TIERS

Phase	Year	Funding	Program	
Preliminary Engineering	2023	250,000	RR-RCS *	
Preliminary Engineering	2024	250,000	RR-RCS *	
Preliminary Engineering	2025	250,000	RR-RCS *	
Preliminary Engineering	2026	250,000	RR-RCS *	
Preliminary Engineering	2027	125,000	RR-RCS *	
Preliminary Engineering	2028	125,000	RR-RCS *	
Preliminary Engineering	2029	125,000	RR-RCS *	
Preliminary Engineering	2030	125,000	RR-RCS *	
Preliminary Engineering	2031	125,000	RR-RCS *	
Preliminary Engineering	2032	125,000	RR-RCS *	
Right of Way	2024	5,000	RR-RCS *	
Right of Way	2025	5,000	RR-RCS *	
Right of Way	2026	5,000	RR-RCS *	
Right of Way	2027	5,000	RR-RCS *	
Right of Way	2028	5,000	RR-RCS *	
Right of Way	2029	5,000	RR-RCS *	
Right of Way	2030	5,000	RR-RCS *	
Right of Way	2031	5,000	RR-RCS *	
Right of Way	2032	5,000	RR-RCS *	
Construction	2023	343,769	RR-RCS *	
Construction	2024	925,000	RR-RCS *	
Construction	2025	194,059	RR-RCS *	
Construction	2026	925,000	RR-RCS *	
Construction	2027	925,000	RR-RCS *	
Construction	2028	925,000	RR-RCS *	
Construction	2029	925,000	RR-RCS *	
Construction	2030	925,000	RR-RCS *	
Construction	2031	925,000	RR-RCS *	
Construction	2032	925,000	RR-RCS *	
Other	2023	5,000	RR-RCS *	
Other	2024	5,000	RR-RCS *	
Other	2025	5,000	RR-RCS *	
Other	2026	5,000	RR-RCS *	
Other	2027	5,000	RR-RCS *	



12/27/2021

Other	2028	5,000	RR-RCS *
Other	2029	5,000	RR-RCS *
Other	2030	5,000	RR-RCS *
Other	2031	5,000	RR-RCS *
Other	2032	5,000	RR-RCS *

Total \$9,782,828

Comments None

### PROGRAM (STATEWIDE PROGRAMMATIC) (RR-REVOLV)

Route/Road STATEWIDE RAILROAD LINES

Category RAIL

Scope RAILROAD REVOLVING LOAN

Strategy ALL TIERS

Phase	Year	Funding	Program
Construction	2025	1,500,000	RR-REVOLV
Construction	2028	1,500,000	RR-REVOLV
Construction	2031	1,500,000	RR-REVOLV
	Total	\$4.500.000	

Total \$4,500,000

Comments

None



12/27/2021

#### PROGRAM (STATEWIDE PROGRAMMATIC) (RR-RSA)

Route/Road STATE-OWNED RAILROAD LINES

Category RAIL

Scope PERFORM CONSTRUCTION & MAINTENANCE ON THE STATE-OWNED RAILROAD LINES PER RSA

Strategy TIER 2

228:60

Phase	Year	Funding	Program
Preliminary Engineering	2023	50,000	RR-RSA-Funds
Preliminary Engineering	2024	50,000	RR-RSA-Funds
Preliminary Engineering	2025	50,000	RR-RSA-Funds
Preliminary Engineering	2026	50,000	RR-RSA-Funds
Preliminary Engineering	2027	50,000	RR-RSA-Funds
Preliminary Engineering	2028	50,000	RR-RSA-Funds
Preliminary Engineering	2029	50,000	RR-RSA-Funds
Preliminary Engineering	2030	50,000	RR-RSA-Funds
Preliminary Engineering	2031	50,000	RR-RSA-Funds
Preliminary Engineering	2032	50,000	RR-RSA-Funds
Construction	2023	450,000	RR-RSA-Funds
Construction	2024	450,000	RR-RSA-Funds
Construction	2025	450,000	RR-RSA-Funds
Construction	2026	450,000	RR-RSA-Funds
Construction	2027	450,000	RR-RSA-Funds
Construction	2028	450,000	RR-RSA-Funds
Construction	2029	450,000	RR-RSA-Funds
Construction	2030	450,000	RR-RSA-Funds
Construction	2031	450,000	RR-RSA-Funds
Construction	2032	450,000	RR-RSA-Funds
Other	2023	100,000	RR-RSA-Funds
Other	2024	100,000	RR-RSA-Funds
Other	2025	100,000	RR-RSA-Funds
Other	2026	100,000	RR-RSA-Funds
Other	2027	100,000	RR-RSA-Funds
Other	2028	100,000	RR-RSA-Funds
Other	2029	100,000	RR-RSA-Funds
Other	2030	100,000	RR-RSA-Funds
Other	2031	100,000	RR-RSA-Funds
Other	2032	100,000	RR-RSA-Funds
	Total	\$6,000,000	

Total \$6,000,000



12/27/2021

#### PROGRAM (STATEWIDE PROGRAMMATIC) (SAB)

Route/Road VARIOUS Category BRIDGES

Scope STATE AID BRIDGE PROGRAMMATIC PROJECT.

Strategy TIER 5

Phase	Year	Funding	Program
Preliminary Engineering	2023	75,506	SAB *
Preliminary Engineering	2024	8,582	SAB *
Preliminary Engineering	2025	517,786	SAB *
Preliminary Engineering	2026	981,979	SAB *
Preliminary Engineering	2027	1,100,000	SAB *
Preliminary Engineering	2028	1,000,000	SAB *
Preliminary Engineering	2029	1,000,000	SAB *
Preliminary Engineering	2030	1,000,000	SAB *
Preliminary Engineering	2031	1,000,000	SAB *
Preliminary Engineering	2032	1,000,000	SAB *
Right of Way	2023	31,373	SAB *
Right of Way	2024	291,211	SAB *
Right of Way	2025	390,836	SAB *
Right of Way	2026	294,099	SAB *
Right of Way	2027	300,000	SAB *
Right of Way	2028	400,000	SAB *
Right of Way	2029	400,000	SAB *
Right of Way	2030	400,000	SAB *
Right of Way	2031	400,000	SAB *
Right of Way	2032	400,000	SAB *
Construction	2023	716,265	SAB *
Construction	2024	0	SAB *
Construction	2025	0	SAB *
Construction	2026	1,634,976	SAB *
Construction	2027	1,186,962	SAB *
Construction	2028	3,472,958	SAB *
Construction	2029	3,642,088	SAB *
Construction	2030	3,337,905	SAB *
Construction	2031	3,031,724	SAB *
Construction	2032	2,728,300	SAB *

Total \$30,742,550



12/27/2021

#### PROGRAM (STATEWIDE PROGRAMMATIC) (SPR1)

Route/Road STATE PLANNING & RESEARCH

Category MANDATED FEDERAL

Scope STATE PLANNING & RESEARCH - PLANNING ACTIVITIES COORDINATED BY NHDOT TO MEET

Strategy ALL TIERS

FEDERAL REGULATIONS

Phase	Year	Funding	Program
State Planning Research	2023	2,544,889	SPR1
State Planning Research	2024	5,922,171	SPR1
State Planning Research	2025	5,914,421	SPR1
State Planning Research	2026	6,087,800	SPR1
State Planning Research	2027	6,087,800	SPR1
State Planning Research	2028	6,087,800	SPR1
State Planning Research	2029	6,087,800	SPR1
State Planning Research	2030	6,087,800	SPR1
State Planning Research	2031	6,087,800	SPR1
State Planning Research	2032	6,187,600	SPR1
	Total	\$57,095,881	

Comments No

None

#### PROGRAM (STATEWIDE PROGRAMMATIC) (SPR2)

Route/Road STATE PLANNING & RESEARCH

Category MANDATED FEDERAL

Scope STATE PLANNING & RESEARCH - PART #2 "RESEARCH"

Strategy ALL TIERS

Phase	Year	Funding	Program
State Planning Research	2023	1,025,873	SPR2
State Planning Research	2024	1,098,244	SPR2
State Planning Research	2025	1,098,244	SPR2
State Planning Research	2026	1,098,244	SPR2
State Planning Research	2027	1,098,244	SPR2
State Planning Research	2028	1,098,244	SPR2
State Planning Research	2029	1,098,244	SPR2
State Planning Research	2030	1,098,244	SPR2
State Planning Research	2031	1,098,244	SPR2
State Planning Research	2032	1,116,248	SPR2
	Total	\$40.020.072	

Total \$10,928,073



12/27/2021

#### PROGRAM (STATEWIDE PROGRAMMATIC) (STBG-FTA)

Route/Road VARIOUS Category TRANSIT

Scope FUNDS TRANSFERRED FROM CMAQ TO FTA.

Strategy ALL TIERS

Phase	Year	Funding	Program
Other	2023	2,750,000	CMAQ-FTA
Other	2024	2,750,000	CMAQ-FTA
Other	2025	2,750,000	CMAQ-FTA
Other	2026	2,750,000	CMAQ-FTA
Other	2027	2,750,000	CMAQ-FTA
Other	2028	2,750,000	CMAQ-FTA
Other	2029	2,750,000	CMAQ-FTA
Other	2030	2,750,000	CMAQ-FTA
Other	2031	2,750,000	CMAQ-FTA
Other	2032	2,750,000	CMAQ-FTA
	Total	\$27,500,000	

None Comments

PROGRAM (STATEWIDE PROGRAMMATIC) (STIC)

Route/Road VARIES Category INDIVIDUAL PROJECTS

Strategy TIER 6 Scope STIC INCENTIVES

Year	Funding	Program
2023	152,500	STIC
2024	152,500	STIC
2025	152,500	STIC
2026	152,500	STIC
2027	152,500	STIC
2028	152,500	STIC
2029	152,500	STIC
2030	152,500	STIC
2031	152,500	STIC
2032	155,000	STIC
	2023 2024 2025 2026 2027 2028 2029 2030 2031	2023 152,500 2024 152,500 2025 152,500 2026 152,500 2027 152,500 2028 152,500 2029 152,500 2030 152,500 2031 152,500

Total \$1,527,500

None Comments



12/27/2021

#### PROGRAM (STATEWIDE PROGRAMMATIC) (TA)

Route/Road VARIOUS Category MANDATED FEDERAL

**Scope** TRANSPORTATION ALTERNATIVES PROGRAM (TAP)

Strategy ALL TIERS

Phase	Year	Funding	Program
Preliminary Engineering	2023	24,008	TA *
Preliminary Engineering	2024	88,722	TA *
Preliminary Engineering	2025	133,818	TA *
Preliminary Engineering	2026	111,745	TA *
Preliminary Engineering	2027	276,512	TA *
Preliminary Engineering	2028	315,950	TA *
Preliminary Engineering	2029	315,950	TA *
Preliminary Engineering	2030	315,950	TA *
Preliminary Engineering	2031	315,950	TA *
Preliminary Engineering	2032	315,950	TA *
Right of Way	2023	89,614	TA *
Right of Way	2024	127,650	TA *
Right of Way	2025	111,354	TA *
Right of Way	2026	38,307	TA *
Right of Way	2027	127,650	TA *
Right of Way	2028	127,650	TA *
Right of Way	2029	127,650	TA *
Right of Way	2030	127,650	TA *
Right of Way	2031	66,748	TA *
Right of Way	2032	127,650	TA *
Construction	2023	930,377	TA *
Construction	2024	270,058	TA *
Construction	2025	786,661	TA *
Construction	2026	459,379	TA *
Construction	2027	1,013,762	TA *
Construction	2028	941,136	TA *
Construction	2029	907,975	TA *
Construction	2030	1,371,153	TA *
Construction	2031	1,300,961	TA *
Construction	2032	2,779,603	TA *
	Total	\$44 047 E42	

Total \$14,047,543



12/27/2021

#### PROGRAM (STATEWIDE PROGRAMMATIC) (TPK-R&R)

Route/Road TURNPIKES Category PRESERVATION & MAINTENANCE

Scope TURNPIKE RENEWAL & REHABILITATION

PROGRAM ON THE FEET, BLUE STAR &

SPAULDING TURNPIKES.

Strategy ALL TIERS

Phase	Year	Funding	Program
Construction	2023	2,031,368	TRR *
Construction	2024	13,471,608	TRR *
Construction	2025	10,888,075	TRR *
Construction	2026	8,652,528	TRR *
Construction	2027	11,309,571	TRR *
Construction	2028	11,813,437	TRR *
Construction	2029	14,700,000	TRR *
Construction	2030	15,000,000	TRR *
Construction	2031	15,300,000	TRR *
Construction	2032	15,600,000	TRR *
	Total	\$118,766,587	

None Comments

PROGRAM (STATEWIDE PROGRAMMATIC) (TRAC)

Route/Road TRANSPORTATION AND CIVIL ENGINEERING

**PROGRAM** 

Scope IMPLEMENT AND PARTICIPATE IN AASHTO TRAC

PROGRAM IN LOCAL HIGH SCHOOLS.

Category INDIVIDUAL PROJECTS

Strategy ALL TIERS

Phase	Year	Funding	Program
Other	2023	22,000	TRAC
Other	2024	22,000	TRAC
Other	2025	22,000	TRAC
Other	2026	22,000	TRAC
Other	2027	22,000	TRAC
Other	2028	22,000	TRAC
Other	2029	22,000	TRAC
Other	2030	22,000	TRAC
Other	2031	22,000	TRAC
Other	2032	22,000	TRAC
	Total	\$220.000	

\$220,000



12/27/2021

#### PROGRAM (STATEWIDE PROGRAMMATIC) (TRAIN)

Route/Road TRAINING Category INDIVIDUAL PROJECTS

Scope ANNUAL TRAINING PROGRAM (ANNUAL PROJECT)

Strategy ALL TIERS

Phase	Year	Funding	Program
Other	2023	250,000	TRAIN
Other	2024	250,000	TRAIN
Other	2025	250,000	TRAIN
Other	2026	250,000	TRAIN
Other	2027	250,000	TRAIN
Other	2028	250,000	TRAIN
Other	2029	250,000	TRAIN
Other	2030	250,000	TRAIN
Other	2031	250,000	TRAIN
Other	2032	250,000	TRAIN
	Total	\$2,500,000	

Comments None

PROGRAM (STATEWIDE PROGRAMMATIC) (TRCK-WGHT-SFTY)

Route/Road VARIOUS Category INDIVIDUAL PROJECTS

Scope TRUCK WEIGHT SAFETY INSPECTION & MAINTENANCE PROGRAM

Strategy ALL TIERS

Phase	Year	Funding	Program
Other	2023	100,000	TRCK-WGHT-SFTY
Other	2024	100,000	TRCK-WGHT-SFTY
Other	2025	100,000	TRCK-WGHT-SFTY
Other	2026	100,000	TRCK-WGHT-SFTY
Other	2027	100,000	TRCK-WGHT-SFTY
Other	2028	100,000	TRCK-WGHT-SFTY
Other	2029	100,000	TRCK-WGHT-SFTY
Other	2030	100,000	TRCK-WGHT-SFTY
Other	2031	100,000	TRCK-WGHT-SFTY
Other	2032	100,000	TRCK-WGHT-SFTY
	Total	£4 000 000	

Total \$1,000,000



12/27/2021

PROGRAM (STATEWIDE PROGRAMMATIC) (TSMO)

Route/Road TRANSPORTATION SYSTEMS MANAGEMENT AND

**OPERATIONS** 

Category INDIVIDUAL PROJECTS

**Scope** STATEWIDE TRANSPORTATION SYSTEMS

MANAGEMENT AND OPERATIONS, ITS TECHNOLOGIES, TRAVELER INFO

Strategy TIER 6

Phase	Year	Funding	Program
Other	2023	1,075,000	TSMO
Other	2024	1,075,000	TSMO
Other	2025	1,075,000	TSMO
Other	2026	1,075,000	TSMO
Other	2027	1,150,000	TSMO
Other	2028	1,150,000	TSMO
Other	2029	1,150,000	TSMO
Other	2030	1,150,000	TSMO
Other	2031	1,300,000	TSMO
Other	2032	1,300,000	TSMO
	Total	\$11,500,000	

Comments None

PROGRAM (STATEWIDE PROGRAMMATIC) (UBI)

Route/Road VARIOUS Category BRIDGES

Scope UNDERWATER BRIDGE INSPECTION (ANNUAL PROJECT)

Strategy ALL TIERS

Phase	Year	Funding	Program
Other	2023	1,320	UBI*
Other	2024	55,000	UBI *
Other	2025	64,000	UBI *
Other	2026	64,000	UBI *
Other	2027	68,000	UBI *
Other	2028	68,000	UBI *
Other	2029	68,000	UBI *
Other	2030	68,000	UBI *
Other	2031	76,000	UBI *
Other	2032	76,000	UBI *
	T-4-1	<b>#</b> 000 000	

Total \$608,320



12/27/2021

### PROGRAM (STATEWIDE PROGRAMMATIC) (USSS)

Route/Road VARIOUS Category ROADSIDE

Scope PROJECT TO UPDATE SIGNING ON STATE SYSTEM

Strategy ALL TIERS

Preliminary Engineering         2023         30,000         USSS *           Preliminary Engineering         2024         30,000         USSS *           Preliminary Engineering         2025         30,000         USSS *           Preliminary Engineering         2026         30,000         USSS *           Preliminary Engineering         2027         30,000         USSS *           Preliminary Engineering         2028         30,000         USSS *           Preliminary Engineering         2030         30,000         USSS *           Preliminary Engineering         2031         30,000         USSS *           Preliminary Engineering         2031         30,000         USSS *           Preliminary Engineering         2031         30,000         USSS *           Construction         2023         540,000         USSS *           Construction         2024         540,000         USSS *           Construction         2025         540,000         USSS *           Construction         2026         540,000         USSS *           Construction         2028         580,000         USSS *           Construction         2030         580,000         USSS *           Con	Phase	Year	Funding	Program
Preliminary Engineering         2025         30,000         USSS *           Preliminary Engineering         2026         30,000         USSS *           Preliminary Engineering         2027         30,000         USSS *           Preliminary Engineering         2028         30,000         USSS *           Preliminary Engineering         2029         30,000         USSS *           Preliminary Engineering         2030         30,000         USSS *           Preliminary Engineering         2031         30,000         USSS *           Preliminary Engineering         2032         30,000         USSS *           Construction         2023         540,000         USSS *           Construction         2024         540,000         USSS *           Construction         2025         540,000         USSS *           Construction         2026         540,000         USSS *           Construction         2027         580,000         USSS *           Construction         2028         580,000         USSS *           Construction         2030         580,000         USSS *           Construction         2031         650,000         USSS *	Preliminary Engineering	2023	30,000	USSS *
Preliminary Engineering         2026         30,000         USSS *           Preliminary Engineering         2027         30,000         USSS *           Preliminary Engineering         2028         30,000         USSS *           Preliminary Engineering         2030         30,000         USSS *           Preliminary Engineering         2031         30,000         USSS *           Preliminary Engineering         2032         30,000         USSS *           Preliminary Engineering         2032         30,000         USSS *           Construction         2023         540,000         USSS *           Construction         2024         540,000         USSS *           Construction         2025         540,000         USSS *           Construction         2026         540,000         USSS *           Construction         2027         580,000         USSS *           Construction         2028         580,000         USSS *           Construction         2030         580,000         USSS *           Construction         2030         580,000         USSS *	Preliminary Engineering	2024	30,000	USSS *
Preliminary Engineering         2027         30,000         USSS *           Preliminary Engineering         2028         30,000         USSS *           Preliminary Engineering         2029         30,000         USSS *           Preliminary Engineering         2030         30,000         USSS *           Preliminary Engineering         2031         30,000         USSS *           Preliminary Engineering         2032         30,000         USSS *           Construction         2023         540,000         USSS *           Construction         2024         540,000         USSS *           Construction         2025         540,000         USSS *           Construction         2026         540,000         USSS *           Construction         2027         580,000         USSS *           Construction         2028         580,000         USSS *           Construction         2029         580,000         USSS *           Construction         2030         580,000         USSS *           Construction         2031         650,000         USSS *	Preliminary Engineering	2025	30,000	USSS *
Preliminary Engineering         2028         30,000         USSS *           Preliminary Engineering         2029         30,000         USSS *           Preliminary Engineering         2030         30,000         USSS *           Preliminary Engineering         2031         30,000         USSS *           Preliminary Engineering         2032         30,000         USSS *           Construction         2023         540,000         USSS *           Construction         2024         540,000         USSS *           Construction         2025         540,000         USSS *           Construction         2026         540,000         USSS *           Construction         2027         580,000         USSS *           Construction         2028         580,000         USSS *           Construction         2029         580,000         USSS *           Construction         2030         580,000         USSS *           Construction         2031         650,000         USSS *	Preliminary Engineering	2026	30,000	USSS *
Preliminary Engineering         2029         30,000         USSS *           Preliminary Engineering         2030         30,000         USSS *           Preliminary Engineering         2031         30,000         USSS *           Preliminary Engineering         2032         30,000         USSS *           Construction         2023         540,000         USSS *           Construction         2024         540,000         USSS *           Construction         2025         540,000         USSS *           Construction         2026         540,000         USSS *           Construction         2027         580,000         USSS *           Construction         2028         580,000         USSS *           Construction         2029         580,000         USSS *           Construction         2030         580,000         USSS *           Construction         2031         650,000         USSS *	Preliminary Engineering	2027	30,000	USSS *
Preliminary Engineering         2030         30,000         USSS *           Preliminary Engineering         2031         30,000         USSS *           Preliminary Engineering         2032         30,000         USSS *           Construction         2023         540,000         USSS *           Construction         2024         540,000         USSS *           Construction         2025         540,000         USSS *           Construction         2026         540,000         USSS *           Construction         2027         580,000         USSS *           Construction         2028         580,000         USSS *           Construction         2029         580,000         USSS *           Construction         2030         580,000         USSS *           Construction         2031         650,000         USSS *	Preliminary Engineering	2028	30,000	USSS *
Preliminary Engineering         2031         30,000         USSS *           Preliminary Engineering         2032         30,000         USSS *           Construction         2023         540,000         USSS *           Construction         2024         540,000         USSS *           Construction         2025         540,000         USSS *           Construction         2026         540,000         USSS *           Construction         2027         580,000         USSS *           Construction         2028         580,000         USSS *           Construction         2029         580,000         USSS *           Construction         2030         580,000         USSS *           Construction         2031         650,000         USSS *	Preliminary Engineering	2029	30,000	USSS *
Preliminary Engineering         2032         30,000         USSS *           Construction         2023         540,000         USSS *           Construction         2024         540,000         USSS *           Construction         2025         540,000         USSS *           Construction         2026         540,000         USSS *           Construction         2027         580,000         USSS *           Construction         2028         580,000         USSS *           Construction         2030         580,000         USSS *           Construction         2030         580,000         USSS *           Construction         2031         650,000         USSS *	Preliminary Engineering	2030	30,000	USSS *
Construction         2023         540,000         USSS *           Construction         2024         540,000         USSS *           Construction         2025         540,000         USSS *           Construction         2026         540,000         USSS *           Construction         2027         580,000         USSS *           Construction         2028         580,000         USSS *           Construction         2029         580,000         USSS *           Construction         2030         580,000         USSS *           Construction         2031         650,000         USSS *	Preliminary Engineering	2031	30,000	USSS *
Construction       2024       540,000       USSS *         Construction       2025       540,000       USSS *         Construction       2026       540,000       USSS *         Construction       2027       580,000       USSS *         Construction       2028       580,000       USSS *         Construction       2029       580,000       USSS *         Construction       2030       580,000       USSS *         Construction       2031       650,000       USSS *	Preliminary Engineering	2032	30,000	USSS *
Construction       2025       540,000       USSS *         Construction       2026       540,000       USSS *         Construction       2027       580,000       USSS *         Construction       2028       580,000       USSS *         Construction       2029       580,000       USSS *         Construction       2030       580,000       USSS *         Construction       2031       650,000       USSS *	Construction	2023	540,000	USSS *
Construction       2026       540,000       USSS *         Construction       2027       580,000       USSS *         Construction       2028       580,000       USSS *         Construction       2029       580,000       USSS *         Construction       2030       580,000       USSS *         Construction       2031       650,000       USSS *	Construction	2024	540,000	USSS *
Construction       2027       580,000       USSS *         Construction       2028       580,000       USSS *         Construction       2029       580,000       USSS *         Construction       2030       580,000       USSS *         Construction       2031       650,000       USSS *	Construction	2025	540,000	USSS *
Construction       2028       580,000       USSS *         Construction       2029       580,000       USSS *         Construction       2030       580,000       USSS *         Construction       2031       650,000       USSS *	Construction	2026	540,000	USSS *
Construction         2029         580,000         USSS *           Construction         2030         580,000         USSS *           Construction         2031         650,000         USSS *	Construction	2027	580,000	USSS *
Construction         2030         580,000         USSS *           Construction         2031         650,000         USSS *	Construction	2028	580,000	USSS *
Construction 2031 650,000 USSS *	Construction	2029	580,000	USSS *
·	Construction	2030	580,000	USSS *
Construction 2032 650,000 USSS *	Construction	2031	650,000	USSS *
	Construction	2032	650,000	USSS *

Total \$6,080,000

Comments

None